# Snap-on Incorporated

NOTICE OF 2025 ANNUAL MEETING OF SHAREHOLDERS AND PROXY STATEMENT

#### HELP US REDUCE COSTS

If you receive more than one set of proxy materials, it means your shares are held in more than one account. You should vote the shares on all of your proxy cards. You may help us reduce costs by consolidating your accounts so that you receive only one set of proxy materials in the future. To consolidate your accounts, please contact our transfer agent, Computershare Trust Company, N.A. ("Computershare"), toll-free at 1-800-446-2617, or as otherwise provided in our annual report.

#### ADMISSION TO THE ANNUAL MEETING

All shareholders of record as of the close of business on February 24, 2025, may attend the Annual Meeting, which will be held in person on April 24, 2025, at 10:00 a.m. Central Time. Seating, however, is limited and will be on a first arrival basis.

To attend the Annual Meeting, please follow these instructions:

- · Bring proof of ownership of Snap-on stock and a form of identification; or
- If a broker or other nominee holds your shares, bring proof of ownership of Snap-on stock on or about February 24, 2025, through such broker or nominee and a form of identification.

#### **HOW TO VOTE**

While we offer several methods for you to vote your shares at the Annual Meeting, we encourage you to vote in advance of the meeting through the internet as it is the most cost-effective method. We also recommend that you vote as soon as possible, even if you are planning to attend the Annual Meeting, so that the vote count will not be delayed. If you choose to vote your shares through the internet or by telephone, there is no need for you to mail back your proxy card.

You may (i) vote at the Annual Meeting or (ii) authorize the persons named as proxies on the proxy card to vote your shares by returning the enclosed proxy card through the internet, by telephone or by mail.

*To vote over the internet:* 

Go to www.investorvote.com/sna. Have your proxy card available when you access the website because you will need the control number from your proxy card to vote.

To vote by telephone:

Call **1-800-652-VOTE** (1-800-652-8683) 24 hours a day, 7 days a week. Have your proxy card available when you make the call because you will need the control number from your proxy card to vote.

To vote by mail:

Complete, sign and return the proxy card to the address indicated on the proxy card.

If shares are not registered in your name, then you vote by giving instructions to the firm that holds your shares rather than using any of the methods discussed above. Please check the voting form of the firm that holds your shares to see if it offers internet or telephone voting procedures.

#### WEBCAST OF THE ANNUAL MEETING

Snap-on will also webcast its Annual Meeting live on April 24, 2025, at 10:00 a.m. Central Time. To attend this event, visit Investor Events in the Investors section of Snap-on's website at www.snapon.com/EN/Investors/Investor-Events and click on the link to the webcast. Individuals on the webcast will be in listen-only mode and will not have the option to vote or otherwise participate in the Annual Meeting. An archived presentation of the Annual Meeting will be available on Snap-on's website, www.snapon.com, for at least 90 days.

# Snap-on Incorporated

# 2801 80th Street Kenosha, Wisconsin 53143

# **Notice of the 2025 Annual Meeting of Shareholders**

March 12, 2025

Dear Shareholder:

Snap-on Incorporated will hold its 2025 Annual Meeting of Shareholders on Thursday, April 24, 2025, at 10:00 a.m. Central Time, at the IdeaForge located within the Snap-on Innovation Works at the Company's headquarters, 2801 80th Street, Kenosha, Wisconsin 53143.

This year's meeting is being held for the following purposes:

- 1. to elect 10 directors to each serve a one-year term ending at the 2026 Annual Meeting;
- 2. to ratify the Audit Committee's selection of Deloitte & Touche LLP as the Company's independent registered public accounting firm for fiscal 2025;
- 3. to hold an advisory vote to approve the compensation of the Company's named executive officers, as disclosed in "Compensation Discussion and Analysis" and "Executive Compensation Information" in the Proxy Statement; and
- 4. to transact any other business that may properly come before the Annual Meeting or any adjournment or postponement thereof.

In addition to the formal business, there will be a short presentation on Snap-on's performance.

Only shareholders of record as of the close of business on February 24, 2025, the record date for the Annual Meeting, will have the opportunity to vote, participate in and ask questions at the Annual Meeting. If you are a shareholder and plan to attend the Annual Meeting in person, please refer to the section of the Proxy Statement titled "Commonly Asked Questions and Answers about the Annual Meeting" for information about attendance requirements.

The Company recommends that shareholders vote in advance of the Annual Meeting through the internet, by telephone or by returning a completed proxy card so that the vote count will not be delayed.

The Annual Meeting will also be webcast. Individuals on the webcast will be in listen-only mode and will not have the option to vote or otherwise participate in the meeting.

If you have any questions or comments, please direct them to Snap-on Incorporated, Investor Relations, 2801 80th Street, Kenosha, Wisconsin 53143. If you prefer, you may email questions or comments to InvestorRelations@snapon.com. We always appreciate your interest in Snap-on and thank you for your continued support.

Your vote is important. Thank you for voting.

Sincerely,

Richard T. Miller Vice President, General Counsel and Secretary Important Notice Regarding the Availability of Proxy Materials for the Shareholder Meeting to Be Held on April 24, 2025. The proxy statement and annual report to security holders are available under the Investors section of the Company's website at www.snapon.com.

The Board of Directors recommends the following votes:

- FOR each of the Board's nominees for election as directors;
- FOR the ratification of the Audit Committee's selection of Deloitte & Touche LLP as the Company's independent registered public accounting firm for fiscal 2025; and
- FOR approval of the compensation of the Company's named executive officers.

To vote in person at the Annual Meeting, you will need to request a ballot to vote your shares. If you vote in advance of the Annual Meeting by proxy, either by internet, telephone or mail, and later find that you will be present at the Annual Meeting, or for any other reason desire to revoke your proxy, you may do so at any time before it is voted.

# **Snap-on Incorporated**

# PROXY STATEMENT

# TABLE OF CONTENTS

CORPORATE GOVERNANCE PRACTICES AND BOARD INFORMATION  Nomination of Directors  Communications with the Board  Annual Meeting Attendance  Board Information  Insider Trading Policy Sustainability Commitment  Human Capital Management  Board Compensation  Table 1—Director Compensation Stock Ownership Guidelines for Directors  ITEM 2: RATIFY THE AUDIT COMMITTEE'S SELECTION OF DELOITTE & TOUCHE LLP AS THE COMPAN'S INDEPENDENT REGISTERED PUBLIC ACCOUNTING FIRM FOR FISCAL 2025  AUDIT COMMITTEE REPORT  DELOITTE & TOUCHE LLP FEE DISCLOSURE  SECURITY OWNERSHIP OF CERTAIN BENEFICIAL OWNERS AND MANAGEMENT  Table 2—Security Ownership of Certain Beneficial Owners and Management  EXECUTIVE COMPENSATION  Compensation Discussion and Analysis  Compensation Committee Report  Executive Compensation Information  Table 3—Summary Compensation Table  Table 4—Grants of Plan-Bassed Awards  Table 5—Outstanding Equity Awards at Fiscal Year-End  Table 6—Option Exercises and Stock Vested  Table 7—Pension Benefits  Table 8—Non-qualified Deferred Compensation  Potential Payments on Change of Control and Other Employment-related Agreements  Table 9—Potential Payments on Change of Control  PAY RATIO DISCLOSURE  PAY VERSUS PERFORMANCE  COMPENSATION AND RISK  ITEM 3: ADVISORY VOTE TO APPROVE EXECUTIVE COMPENSATION  OTHER INFORMATION	COMMONLY ASKED QUESTIONS AND ANSWERS ABOUT THE ANNUAL MEETING
Nomination of Directors Communications with the Board Annual Meeting Attendance Board Information Insider Trading Policy Sustainability Commitment Human Capital Management Board Compensation Table 1—Director Compensation Stock Ownership Guidelines for Directors ITEM 2: RATIFY THE AUDIT COMMITTEE'S SELECTION OF DELOITTE & TOUCHE LLP AS THE COMPAN'S INDEPENDENT REGISTERED PUBLIC ACCOUNTING FIRM FOR FISCAL 2025 AUDIT COMMITTEE REPORT DELOITTE & TOUCHE LLP FEE DISCLOSURE SECURITY OWNERSHIP OF CERTAIN BENEFICIAL OWNERS AND MANAGEMENT Table 2—Security Ownership of Certain Beneficial Owners and Management EXECUTIVE COMPENSATION Compensation Discussion and Analysis Compensation Committee Report Executive Compensation Information Table 3—Summary Compensation Table Table 4—Grants of Plan-Based Awards Table 3—Outstanding Equity Awards at Fiscal Year-End Table 6—Option Exercises and Stock Vested Table 8—Non-qualified Deferred Compensation Potential Payments on Change of Control and Other Employment-related Agreements Table 9—Potential Payments on Change of Control PAY RATIO DISCLOSURE PAY VERSUS PERFORMANCE COMPENSATION AND RISK ITEM 3: ADVISORY VOTE TO APPROVE EXECUTIVE COMPENSATION OTHER INFORMATION	ITEM 1: ELECTION OF DIRECTORS
Communications with the Board Annual Meeting Attendance Board Information Insider Trading Policy Sustainability Commitment Human Capital Management Board Compensation Table 1—Director Compensation Stock Ownership Guidelines for Directors  ITEM 2: RATIFY THE AUDIT COMMITTEE'S SELECTION OF DELOITTE & TOUCHE LLP AS THE COMPANY'S INDEPENDENT REGISTERED PUBLIC ACCOUNTING FIRM FOR FISCAL 2025 AUDIT COMMITTEE REPORT  DELOITTE & TOUCHE LLP FEE DISCLOSURE  SECURITY OWNERSHIP OF CERTAIN BENEFICIAL OWNERS AND MANAGEMENT Table 2—Security Ownership of Certain Beneficial Owners and Management  EXECUTIVE COMPENSATION  Compensation Discussion and Analysis Compensation Committee Report Executive Compensation Information Table 3—Summary Compensation Table Table 4—Grants of Plan-Based Awards Table 3—Oustanding Equity Awards at Fiscal Year-End Table 6—Option Exercises and Stock Vested Table 6—Pension Benefits Table 8—Non-qualified Deferred Compensation Potential Payments on Change of Control PAY RATIO DISCLOSURE PAY VERSUS PERFORMANCE COMPENSATION AND RISK ITEM 3: ADVISORY VOTE TO APPROVE EXECUTIVE COMPENSATION OTHER INFORMATION	CORPORATE GOVERNANCE PRACTICES AND BOARD INFORMATION
Communications with the Board Annual Meeting Attendance Board Information Insider Trading Policy Sustainability Commitment Human Capital Management Board Compensation Table I—Director Compensation Stock Ownership Guidelines for Directors  ITEM 2: RATIFY THE AUDIT COMMITTEE'S SELECTION OF DELOITTE & TOUCHE LLP AS THE COMPANY'S INDEPENDENT REGISTERED PUBLIC ACCOUNTING FIRM FOR FISCAL 2025 AUDIT COMMITTEE REPORT  DELOITTE & TOUCHE LLP FEE DISCLOSURE SECURITY OWNERSHIP OF CERTAIN BENEFICIAL OWNERS AND MANAGEMENT Table 2—Security Ownership of Certain Beneficial Owners and Management  EXECUTIVE COMPENSATION  Compensation Discussion and Analysis Compensation Committee Report Executive Compensation Information Table 3—Summary Compensation Table Table 4—Grants of Plan-Based Awards Table 5—Outstanding Equity Awards at Fiscal Year-End Table 6—Option Exercises and Stock Vested Table 7—Pension Benefits Table 8—Non-qualified Deferred Compensation Potential Payments on Change of Control PAY RATIO DISCLOSURE PAY VERSUS PERFORMANCE COMPENSATION AND RISK ITEM 3: ADVISORY VOTE TO APPROVE EXECUTIVE COMPENSATION OTHER INFORMATION	Nomination of Directors
Annual Meeting Attendance Board Information Insider Trading Policy Sustainability Commitment Human Capital Management Board Compensation Table 1—Director Compensation Stock Ownership Guidelines for Directors  ITEM 2: RATIFY THE AUDIT COMMITTEE'S SELECTION OF DELOITTE & TOUCHE LLP AS THE COMPANY'S INDEPENDENT REGISTERED PUBLIC ACCOUNTING FIRM FOR FISCAL 2025 AUDIT COMMITTEE REPORT  DELOITTE & TOUCHE LLP FEE DISCLOSURE  SECURITY OWNERSHIP OF CERTAIN BENEFICIAL OWNERS AND MANAGEMENT Table 2—Security Ownership of Certain Beneficial Owners and Management  EXECUTIVE COMPENSATION  Compensation Discussion and Analysis Compensation Committee Report Executive Compensation Information Table 3—Summary Compensation Table Table 4—Grants of Plan-Based Awards Table 5—Oustanding Equity Awards at Fiscal Year-End Table 6—Option Exercises and Stock Vested Table 6—Option Benefits Table 8—Non-qualified Deferred Compensation Potential Payments on Change of Control and Other Employment-related Agreements Table 9—Potential Payments on Change of Control PAY RATIO DISCLOSURE PAY VERSUS PERFORMANCE COMPENSATION AND RISK ITEM 3: ADVISORY VOTE TO APPROVE EXECUTIVE COMPENSATION OTHER INFORMATION	
Insider Trading Policy Sustainability Commitment Human Capital Management Board Compensation Table I—Director Compensation Stock Ownership Guidelines for Directors  ITEM 2: RATIFY THE AUDIT COMMITTEE'S SELECTION OF DELOITTE & TOUCHE LLP AS THE COMPANY'S INDEPENDENT REGISTERED PUBLIC ACCOUNTING FIRM FOR FISCAL 2025 AUDIT COMMITTEE REPORT  DELOITTE & TOUCHE LLP FEE DISCLOSURE  SECURITY OWNERSHIP OF CERTAIN BENEFICIAL OWNERS AND MANAGEMENT Table 2—Security Ownership of Certain Beneficial Owners and Management  EXECUTIVE COMPENSATION Compensation Discussion and Analysis Compensation Committee Report Executive Compensation Information Table 3—Summary Compensation Table Table 4—Grants of Plan-Based Awards Table 5—Outstanding Equity Awards at Fiscal Year-End Table 6—Option Exercises and Stock Vested Table 7—Pension Benefits Table 8—Non-qualified Deferred Compensation Potential Payments on Change of Control and Other Employment-related Agreements Table 9—Potential Payments on Change of Control PAY RATIO DISCLOSURE PAY VERSUS PERFORMANCE COMPENSATION AND RISK ITEM 3: ADVISORY VOTE TO APPROVE EXECUTIVE COMPENSATION OTHER INFORMATION	
Sustainability Commitment Human Capital Management Board Compensation Table 1—Director Compensation Stock Ownership Guidelines for Directors  ITEM 2: RATIFY THE AUDIT COMMITTEE'S SELECTION OF DELOITTE & TOUCHE LLP AS THE COMPANY'S INDEPENDENT REGISTERED PUBLIC ACCOUNTING FIRM FOR FISCAL 2025  AUDIT COMMITTEE REPORT  DELOITTE & TOUCHE LLP FEE DISCLOSURE  SECURITY OWNERSHIP OF CERTAIN BENEFICIAL OWNERS AND MANAGEMENT Table 2—Security Ownership of Certain Beneficial Owners and Management  EXECUTIVE COMPENSATION  Compensation Discussion and Analysis Compensation Discussion and Analysis Compensation Committee Report Executive Compensation Information Table 3—Summary Compensation Table Table 4—Grants of Plan-Based Awards Table 5—Outstanding Equity Awards at Fiscal Year-End Table 5—Option Exercises and Stock Vested Table 7—Pension Benefits Table 8—Non-qualified Deferred Compensation Potential Payments on Change of Control and Other Employment-related Agreements Table 9—Potential Payments on Change of Control  PAY RATIO DISCLOSURE PAY VERSUS PERFORMANCE COMPENSATION AND RISK ITEM 3: ADVISORY VOTE TO APPROVE EXECUTIVE COMPENSATION OTHER INFORMATION	Board Information
Human Capital Management Board Compensation  Table 1—Director Compensation Stock Ownership Guidelines for Directors  ITEM 2: RATIFY THE AUDIT COMMITTEE'S SELECTION OF DELOITTE & TOUCHE LLP AS THE COMPANY'S INDEPENDENT REGISTERED PUBLIC ACCOUNTING FIRM FOR FISCAL 2025  AUDIT COMMITTEE REPORT  DELOITTE & TOUCHE LLP FEE DISCLOSURE  SECURITY OWNERSHIP OF CERTAIN BENEFICIAL OWNERS AND MANAGEMENT  Table 2—Security Ownership of Certain Beneficial Owners and Management  EXECUTIVE COMPENSATION  Compensation Discussion and Analysis Compensation Committee Report  Executive Compensation Information  Table 3—Summary Compensation Table  Table 4—Grants of Plan-Based Awards  Table 5—Outstanding Equity Awards at Fiscal Year-End  Table 6—Option Exercises and Stock Vested  Table 8—Non-qualified Deferred Compensation  Potential Payments on Change of Control  PAY RATIO DISCLOSURE  PAY VERSUS PERFORMANCE  COMPENSATION AND RISK  ITEM 3: ADVISORY VOTE TO APPROVE EXECUTIVE COMPENSATION  OTHER INFORMATION	Insider Trading Policy
Board Compensation  Table 1—Director Compensation Stock Ownership Guidelines for Directors  ITEM 2: RATIFY THE AUDIT COMMITTEE'S SELECTION OF DELOITTE & TOUCHE LLP AS THE COMPANY'S INDEPENDENT REGISTERED PUBLIC ACCOUNTING FIRM FOR FISCAL 2025  AUDIT COMMITTEE REPORT  DELOITTE & TOUCHE LLP FEE DISCLOSURE  SECURITY OWNERSHIP OF CERTAIN BENEFICIAL OWNERS AND MANAGEMENT  Table 2—Security Ownership of Certain Beneficial Owners and Management  EXECUTIVE COMPENSATION  Compensation Discussion and Analysis Compensation Committee Report  Executive Compensation Information  Table 3—Summary Compensation Table  Table 4—Grants of Plan-Based Awards  Table 5—Outstanding Equity Awards at Fiscal Year-End  Table 6—Option Exercises and Stock Vested  Table 7—Pension Benefits  Table 8—Non-qualified Deferred Compensation  Potential Payments on Change of Control and Other Employment-related Agreements  Table 9—Potential Payments on Change of Control  PAY RATIO DISCLOSURE  PAY VERSUS PERFORMANCE  COMPENSATION AND RISK  ITEM 3: ADVISORY VOTE TO APPROVE EXECUTIVE COMPENSATION  OTHER INFORMATION	Sustainability Commitment
Table 1—Director Compensation Stock Ownership Guidelines for Directors  ITEM 2: RATIFY THE AUDIT COMMITTEE'S SELECTION OF DELOITTE & TOUCHE LLP AS THE COMPANY'S INDEPENDENT REGISTERED PUBLIC ACCOUNTING FIRM FOR FISCAL 2025  AUDIT COMMITTEE REPORT  DELOITTE & TOUCHE LLP FEE DISCLOSURE  SECURITY OWNERSHIP OF CERTAIN BENEFICIAL OWNERS AND MANAGEMENT  Table 2—Security Ownership of Certain Beneficial Owners and Management  EXECUTIVE COMPENSATION  Compensation Discussion and Analysis  Compensation Committee Report  Executive Compensation Information  Table 3—Summary Compensation Table  Table 4—Grants of Plan-Based Awards  Table 5—Outstanding Equity Awards at Fiscal Year-End  Table 6—Option Exercises and Stock Vested  Table 7—Pension Benefits  Table 8—Non-qualified Deferred Compensation  Potential Payments on Change of Control and Other Employment-related Agreements  Table 9—Potential Payments on Change of Control  PAY RATIO DISCLOSURE  PAY VERSUS PERFORMANCE  COMPENSATION AND RISK  ITEM 3: ADVISORY VOTE TO APPROVE EXECUTIVE COMPENSATION  OTHER INFORMATION	Human Capital Management
Stock Ownership Guidelines for Directors  ITEM 2: RATIFY THE AUDIT COMMITTEE'S SELECTION OF DELOITTE & TOUCHE LLP AS THE COMPANY'S INDEPENDENT REGISTERED PUBLIC ACCOUNTING FIRM FOR FISCAL 2025  AUDIT COMMITTEE REPORT  DELOITTE & TOUCHE LLP FEE DISCLOSURE  SECURITY OWNERSHIP OF CERTAIN BENEFICIAL OWNERS AND MANAGEMENT  Table 2—Security Ownership of Certain Beneficial Owners and Management  EXECUTIVE COMPENSATION  Compensation Discussion and Analysis  Compensation Committee Report  Executive Compensation Information  Table 3—Summary Compensation Table  Table 4—Grants of Plan-Based Awards  Table 5—Outstanding Equity Awards at Fiscal Year-End  Table 6—Option Exercises and Stock Vested  Table 7—Pension Benefits  Table 8—Non-qualified Deferred Compensation  Potential Payments on Change of Control  POYENTIAL PAYMENT OF CONTROL PAYMENT OF CONTROL  PAY RATIO DISCLOSURE  PAY VERSUS PERFORMANCE  COMPENSATION AND RISK  ITEM 3: ADVISORY VOTE TO APPROVE EXECUTIVE COMPENSATION  OTHER INFORMATION	Board Compensation
ITEM 2: RATIFY THE AUDIT COMMITTEE'S SELECTION OF DELOITTE & TOUCHE LLP AS THE COMPANY'S INDEPENDENT REGISTERED PUBLIC ACCOUNTING FIRM FOR FISCAL 2025  AUDIT COMMITTEE REPORT  DELOITTE & TOUCHE LLP FEE DISCLOSURE  SECURITY OWNERSHIP OF CERTAIN BENEFICIAL OWNERS AND MANAGEMENT  Table 2—Security Ownership of Certain Beneficial Owners and Management  EXECUTIVE COMPENSATION  Compensation Discussion and Analysis  Compensation Committee Report  Executive Compensation Information  Table 3—Summary Compensation Table  Table 4—Grants of Plan-Based Awards  Table 5—Outstanding Equity Awards at Fiscal Year-End  Table 6—Option Exercises and Stock Vested  Table 7—Pension Benefits  Table 8—Non-qualified Deferred Compensation  Potential Payments on Change of Control and Other Employment-related Agreements  Table 9—Potential Payments on Change of Control  PAY RATIO DISCLOSURE  PAY VERSUS PERFORMANCE  COMPENSATION AND RISK  ITEM 3: ADVISORY VOTE TO APPROVE EXECUTIVE COMPENSATION  OTHER INFORMATION	Table 1—Director Compensation
COMPANY'S INDEPENDENT REGISTERED PUBLIC ACCOUNTING FIRM FOR FISCAL 2025  AUDIT COMMITTEE REPORT  DELOITTE & TOUCHE LLP FEE DISCLOSURE  SECURITY OWNERSHIP OF CERTAIN BENEFICIAL OWNERS AND MANAGEMENT  Table 2—Security Ownership of Certain Beneficial Owners and Management  EXECUTIVE COMPENSATION  Compensation Discussion and Analysis  Compensation Committee Report  Executive Compensation Information  Table 3—Summary Compensation Table  Table 4—Grants of Plan-Based Awards  Table 5—Outstanding Equity Awards at Fiscal Year-End  Table 6—Option Exercises and Stock Vested  Table 7—Pension Benefits  Table 8—Non-qualified Deferred Compensation  Potential Payments on Change of Control and Other Employment-related Agreements  Table 9—Potential Payments on Change of Control  PAY RATIO DISCLOSURE  PAY VERSUS PERFORMANCE  COMPENSATION AND RISK  ITEM 3: ADVISORY VOTE TO APPROVE EXECUTIVE COMPENSATION  OTHER INFORMATION	Stock Ownership Guidelines for Directors
COMPANY'S INDEPENDENT REGISTERED PUBLIC ACCOUNTING FIRM FOR FISCAL 2025  AUDIT COMMITTEE REPORT  DELOITTE & TOUCHE LLP FEE DISCLOSURE  SECURITY OWNERSHIP OF CERTAIN BENEFICIAL OWNERS AND MANAGEMENT  Table 2—Security Ownership of Certain Beneficial Owners and Management  EXECUTIVE COMPENSATION  Compensation Discussion and Analysis  Compensation Committee Report  Executive Compensation Information  Table 3—Summary Compensation Table  Table 4—Grants of Plan-Based Awards  Table 5—Outstanding Equity Awards at Fiscal Year-End  Table 6—Option Exercises and Stock Vested  Table 7—Pension Benefits  Table 8—Non-qualified Deferred Compensation  Potential Payments on Change of Control and Other Employment-related Agreements  Table 9—Potential Payments on Change of Control  PAY RATIO DISCLOSURE  PAY VERSUS PERFORMANCE  COMPENSATION AND RISK  ITEM 3: ADVISORY VOTE TO APPROVE EXECUTIVE COMPENSATION  OTHER INFORMATION	ITEM 2: RATIFY THE AUDIT COMMITTEE'S SELECTION OF DELOITTE & TOUCHE LLP AS THE
BECURITY OWNERSHIP OF CERTAIN BENEFICIAL OWNERS AND MANAGEMENT  Table 2—Security Ownership of Certain Beneficial Owners and Management  EXECUTIVE COMPENSATION  Compensation Discussion and Analysis  Compensation Committee Report  Executive Compensation Information  Table 3—Summary Compensation Table  Table 4—Grants of Plan-Based Awards  Table 5—Outstanding Equity Awards at Fiscal Year-End  Table 6—Option Exercises and Stock Vested  Table 7—Pension Benefits  Table 8—Non-qualified Deferred Compensation  Potential Payments on Change of Control and Other Employment-related Agreements  Table 9—Potential Payments on Change of Control  PAY RATIO DISCLOSURE  PAY VERSUS PERFORMANCE  COMPENSATION AND RISK  ITEM 3: ADVISORY VOTE TO APPROVE EXECUTIVE COMPENSATION  OTHER INFORMATION	
SECURITY OWNERSHIP OF CERTAIN BENEFICIAL OWNERS AND MANAGEMENT  Table 2—Security Ownership of Certain Beneficial Owners and Management  EXECUTIVE COMPENSATION  Compensation Discussion and Analysis  Compensation Committee Report  Executive Compensation Information  Table 3—Summary Compensation Table  Table 4—Grants of Plan-Based Awards  Table 5—Outstanding Equity Awards at Fiscal Year-End  Table 6—Option Exercises and Stock Vested  Table 7—Pension Benefits  Table 8—Non-qualified Deferred Compensation  Potential Payments on Change of Control and Other Employment-related Agreements  Table 9—Potential Payments on Change of Control  PAY RATIO DISCLOSURE  PAY VERSUS PERFORMANCE  COMPENSATION AND RISK  ITEM 3: ADVISORY VOTE TO APPROVE EXECUTIVE COMPENSATION  OTHER INFORMATION	AUDIT COMMITTEE REPORT
Table 2—Security Ownership of Certain Beneficial Owners and Management  EXECUTIVE COMPENSATION  Compensation Discussion and Analysis  Compensation Committee Report  Executive Compensation Information  Table 3—Summary Compensation Table  Table 4—Grants of Plan-Based Awards  Table 5—Outstanding Equity Awards at Fiscal Year-End  Table 6—Option Exercises and Stock Vested  Table 7—Pension Benefits  Table 8—Non-qualified Deferred Compensation  Potential Payments on Change of Control and Other Employment-related Agreements  Table 9—Potential Payments on Change of Control  PAY RATIO DISCLOSURE  PAY VERSUS PERFORMANCE  COMPENSATION AND RISK  ITEM 3: ADVISORY VOTE TO APPROVE EXECUTIVE COMPENSATION  OTHER INFORMATION	DELOITTE & TOUCHE LLP FEE DISCLOSURE
EXECUTIVE COMPENSATION  Compensation Discussion and Analysis  Compensation Committee Report  Executive Compensation Information  Table 3—Summary Compensation Table  Table 4—Grants of Plan-Based Awards  Table 5—Outstanding Equity Awards at Fiscal Year-End  Table 6—Option Exercises and Stock Vested  Table 7—Pension Benefits  Table 8—Non-qualified Deferred Compensation  Potential Payments on Change of Control and Other Employment-related Agreements  Table 9—Potential Payments on Change of Control  PAY RATIO DISCLOSURE  PAY VERSUS PERFORMANCE  COMPENSATION AND RISK  ITEM 3: ADVISORY VOTE TO APPROVE EXECUTIVE COMPENSATION  OTHER INFORMATION	SECURITY OWNERSHIP OF CERTAIN BENEFICIAL OWNERS AND MANAGEMENT
Compensation Discussion and Analysis Compensation Committee Report Executive Compensation Information  Table 3—Summary Compensation Table Table 4—Grants of Plan-Based Awards Table 5—Outstanding Equity Awards at Fiscal Year-End Table 6—Option Exercises and Stock Vested Table 7—Pension Benefits Table 8—Non-qualified Deferred Compensation Potential Payments on Change of Control and Other Employment-related Agreements Table 9—Potential Payments on Change of Control PAY RATIO DISCLOSURE PAY VERSUS PERFORMANCE COMPENSATION AND RISK ITEM 3: ADVISORY VOTE TO APPROVE EXECUTIVE COMPENSATION OTHER INFORMATION	Table 2—Security Ownership of Certain Beneficial Owners and Management
Compensation Committee Report  Executive Compensation Information  Table 3—Summary Compensation Table  Table 4—Grants of Plan-Based Awards  Table 5—Outstanding Equity Awards at Fiscal Year-End  Table 6—Option Exercises and Stock Vested  Table 7—Pension Benefits  Table 8—Non-qualified Deferred Compensation  Potential Payments on Change of Control and Other Employment-related Agreements  Table 9—Potential Payments on Change of Control  PAY RATIO DISCLOSURE  PAY VERSUS PERFORMANCE  COMPENSATION AND RISK  ITEM 3: ADVISORY VOTE TO APPROVE EXECUTIVE COMPENSATION  OTHER INFORMATION	EXECUTIVE COMPENSATION
Executive Compensation Information  Table 3—Summary Compensation Table  Table 4—Grants of Plan-Based Awards  Table 5—Outstanding Equity Awards at Fiscal Year-End  Table 6—Option Exercises and Stock Vested  Table 7—Pension Benefits  Table 8—Non-qualified Deferred Compensation  Potential Payments on Change of Control and Other Employment-related Agreements  Table 9—Potential Payments on Change of Control  PAY RATIO DISCLOSURE  PAY VERSUS PERFORMANCE  COMPENSATION AND RISK  ITEM 3: ADVISORY VOTE TO APPROVE EXECUTIVE COMPENSATION  OTHER INFORMATION	Compensation Discussion and Analysis
Table 3—Summary Compensation Table Table 4—Grants of Plan-Based Awards Table 5—Outstanding Equity Awards at Fiscal Year-End Table 6—Option Exercises and Stock Vested Table 7—Pension Benefits Table 8—Non-qualified Deferred Compensation Potential Payments on Change of Control and Other Employment-related Agreements Table 9—Potential Payments on Change of Control  PAY RATIO DISCLOSURE PAY VERSUS PERFORMANCE  COMPENSATION AND RISK ITEM 3: ADVISORY VOTE TO APPROVE EXECUTIVE COMPENSATION OTHER INFORMATION	Compensation Committee Report
Table 4—Grants of Plan-Based Awards Table 5—Outstanding Equity Awards at Fiscal Year-End Table 6—Option Exercises and Stock Vested Table 7—Pension Benefits Table 8—Non-qualified Deferred Compensation Potential Payments on Change of Control and Other Employment-related Agreements Table 9—Potential Payments on Change of Control  PAY RATIO DISCLOSURE PAY VERSUS PERFORMANCE  COMPENSATION AND RISK ITEM 3: ADVISORY VOTE TO APPROVE EXECUTIVE COMPENSATION  OTHER INFORMATION	Executive Compensation Information
Table 5—Outstanding Equity Awards at Fiscal Year-End Table 6—Option Exercises and Stock Vested Table 7—Pension Benefits Table 8—Non-qualified Deferred Compensation Potential Payments on Change of Control and Other Employment-related Agreements Table 9—Potential Payments on Change of Control  PAY RATIO DISCLOSURE  PAY VERSUS PERFORMANCE  COMPENSATION AND RISK  ITEM 3: ADVISORY VOTE TO APPROVE EXECUTIVE COMPENSATION  OTHER INFORMATION	-
Table 5—Outstanding Equity Awards at Fiscal Year-End Table 6—Option Exercises and Stock Vested Table 7—Pension Benefits Table 8—Non-qualified Deferred Compensation Potential Payments on Change of Control and Other Employment-related Agreements Table 9—Potential Payments on Change of Control  PAY RATIO DISCLOSURE  PAY VERSUS PERFORMANCE  COMPENSATION AND RISK  ITEM 3: ADVISORY VOTE TO APPROVE EXECUTIVE COMPENSATION  OTHER INFORMATION	Table 4—Grants of Plan-Based Awards
Table 7—Pension Benefits Table 8—Non-qualified Deferred Compensation  Potential Payments on Change of Control and Other Employment-related Agreements Table 9—Potential Payments on Change of Control  PAY RATIO DISCLOSURE  PAY VERSUS PERFORMANCE  COMPENSATION AND RISK  ITEM 3: ADVISORY VOTE TO APPROVE EXECUTIVE COMPENSATION  OTHER INFORMATION	
Table 8—Non-qualified Deferred Compensation Potential Payments on Change of Control and Other Employment-related Agreements Table 9—Potential Payments on Change of Control  PAY RATIO DISCLOSURE  PAY VERSUS PERFORMANCE  COMPENSATION AND RISK  ITEM 3: ADVISORY VOTE TO APPROVE EXECUTIVE COMPENSATION  OTHER INFORMATION	Table 6—Option Exercises and Stock Vested
Potential Payments on Change of Control and Other Employment-related Agreements  Table 9—Potential Payments on Change of Control  PAY RATIO DISCLOSURE  PAY VERSUS PERFORMANCE  COMPENSATION AND RISK  ITEM 3: ADVISORY VOTE TO APPROVE EXECUTIVE COMPENSATION  OTHER INFORMATION	Table 7—Pension Benefits
Table 9—Potential Payments on Change of Control  PAY RATIO DISCLOSURE  PAY VERSUS PERFORMANCE  COMPENSATION AND RISK  ITEM 3: ADVISORY VOTE TO APPROVE EXECUTIVE COMPENSATION  OTHER INFORMATION	Table 8—Non-qualified Deferred Compensation
PAY RATIO DISCLOSURE  PAY VERSUS PERFORMANCE  COMPENSATION AND RISK  ITEM 3: ADVISORY VOTE TO APPROVE EXECUTIVE COMPENSATION  OTHER INFORMATION	Potential Payments on Change of Control and Other Employment-related Agreements
PAY VERSUS PERFORMANCE  COMPENSATION AND RISK  ITEM 3: ADVISORY VOTE TO APPROVE EXECUTIVE COMPENSATION  OTHER INFORMATION	Table 9—Potential Payments on Change of Control
PAY VERSUS PERFORMANCE  COMPENSATION AND RISK  ITEM 3: ADVISORY VOTE TO APPROVE EXECUTIVE COMPENSATION  OTHER INFORMATION	PAY RATIO DISCLOSURE
OTHER INFORMATION	PAY VERSUS PERFORMANCE
OTHER INFORMATION	COMPENSATION AND RISK
OTHER INFORMATION	ITEM 3: ADVISORY VOTE TO APPROVE EXECUTIVE COMPENSATION
A PREMIUM A COMPRESSION OF A REPORT OF A R	
CALL DISTRICT CASES OF THE INTERIOR OF THE CASES OF THE C	APPENDIX A—CATEGORICAL STANDARDS FOR DIRECTOR INDEPENDENCE

#### COMMONLY ASKED QUESTIONS AND ANSWERS ABOUT THE ANNUAL MEETING

#### **O:** WHEN IS THE ANNUAL MEETING?

**A:** Snap-on Incorporated ("Snap-on," "we" or the "Company") will hold its 2025 Annual Meeting of Shareholders on Thursday, April 24, 2025, at 10:00 a.m. Central Time, at the IdeaForge located within the Snap-on Innovation Works at the Company's headquarters, 2801 80th Street, Kenosha, Wisconsin 53143.

#### Q: WHO CAN ATTEND AND PARTICIPATE IN THE ANNUAL MEETING?

**A:** All shareholders of record as of the close of business on February 24, 2025 (the "Record Date"), may attend and vote at the Annual Meeting. As of the Record Date, Snap-on had 52,417,769 shares of common stock outstanding. Each outstanding share of common stock is entitled to one vote on each proposal.

As noted below, the Annual Meeting will also be webcast. Individuals on the webcast will be in listen-only mode and will not have the option to vote or otherwise participate in the meeting.

#### **O:** HOW DO I ATTEND THE ANNUAL MEETING?

A: All shareholders of record as of the close of business on the Record Date may attend the Annual Meeting. Seating, however, is limited and will be on a first arrival basis.

To attend the Annual Meeting, please follow these instructions:

- If shares are registered in your name, bring proof of ownership of Snap-on stock and a form of identification; or
- If a broker or other nominee holds your shares, bring proof of ownership of Snap-on stock on or about the Record Date through such broker or nominee and a form of identification.

### Q: HOW DO I VIEW THE WEBCAST OF THE ANNUAL MEETING?

**A:** On the day of the Annual Meeting, visit Investor Events in the Investors section of Snap-on's website at www.snapon.com/EN/Investors/Investor-Events and click on the link to the webcast. Individuals on the webcast will be in listen-only mode and will not have the option to vote or otherwise participate in the Annual Meeting. An archived presentation of the Annual Meeting will be available on Snap-on's website, www.snapon.com, for at least 90 days.

#### O: HOW DO I VOTE?

A: While we offer several methods for you to vote your shares at the Annual Meeting, we encourage you to vote in advance of the meeting through the internet, as it is the most cost-effective method. We also recommend that you vote as soon as possible, even if you are planning to attend the Annual Meeting, so that the vote count will not be delayed. If you choose to vote your shares through the internet or by telephone, there is no need for you to mail back your proxy card.

You may (i) vote at the Annual Meeting or (ii) authorize the persons named as proxies on the proxy card, Nicholas T. Pinchuk and Richard T. Miller, to vote your shares by returning the enclosed proxy card through the internet, by telephone or by mail.

#### *To vote over the internet:*

Go to www.investorvote.com/sna. Have your proxy card available when you access the website because you will need the control number from your proxy card to vote.

#### To vote by telephone:

Call **1-800-652-VOTE** (1-800-652-8683) 24 hours a day, 7 days a week. Have your proxy card available when you make the call because you will need the control number from your proxy card to vote.

#### To vote by mail:

Complete, sign and return the proxy card to the address indicated on the proxy card.

If shares are not registered in your name, then you vote by giving instructions to the firm that holds your shares rather than using any of the methods discussed above. Please check the voting form of the firm that holds your shares to see if it offers internet or telephone voting procedures.

#### O: WHAT AM I VOTING ON?

**A:** At the Annual Meeting, you will be voting on the following proposals:

- 1. The election of 10 directors to each serve a one-year term ending at the 2026 Annual Meeting, and until their successors are elected and qualified. The Board's nominees are:
  - David C. Adams
  - Karen L. Daniel
  - Ruth Ann M. Gillis
  - James P. Holden
  - Nathan J. Jones

- · Henry W. Knueppel
- · W. Dudley Lehman
- · Nicholas T. Pinchuk
- · Gregg M. Sherrill
- · Donald J. Stebbins
- 2. A proposal to ratify the Audit Committee's selection of Deloitte & Touche LLP ("Deloitte") as the Company's independent registered public accounting firm for fiscal 2025.
- 3. An advisory proposal to approve the compensation of the Company's named executive officers, as disclosed in "Compensation Discussion and Analysis" and "Executive Compensation Information" herein.

#### Q: WHAT ARE THE BOARD'S VOTING RECOMMENDATIONS?

**A:** The Board of Directors is soliciting this proxy and recommends the following votes:

- FOR each of the Board's nominees for election as directors;
- FOR the ratification of the Audit Committee's selection of Deloitte as the Company's independent registered public accounting firm for fiscal 2025; and
- FOR approval of the compensation of the Company's named executive officers.

# Q: WHAT VOTE IS REQUIRED TO APPROVE EACH PROPOSAL?

**A:** To conduct the Annual Meeting, more than 50% of the shares entitled to vote must be present in person or by proxy, which is referred to as a "quorum." Shares represented at the meeting for any purpose are counted in the quorum for all matters to be considered at the meeting; abstentions and shares that are the subject of broker non-votes will be counted for the purpose of determining whether a quorum exists. All of the voting requirements below assume that a quorum is present.

Directors are elected by a majority of the votes cast in person or by proxy at the meeting and entitled to vote on the election of directors. Abstentions and broker non-votes are not considered as votes cast with respect to each director-nominee and, therefore, will have no impact on the election of directors.

An affirmative vote of a majority of the shares represented at the meeting is required for the ratification of the Audit Committee's selection of Deloitte as the Company's independent registered public accounting firm for the current fiscal year. Abstentions will act as votes against this proposal. Since brokers have discretionary authority to vote on this proposal, we do not anticipate any broker non-votes with regard to this matter.

An affirmative vote of a majority of the shares represented at the meeting is required to approve the compensation of the Company's named executive officers on an advisory basis. Abstentions will act as votes against this proposal; however, broker non-votes will have no effect on this advisory vote.

#### O: WHAT IF I DO NOT VOTE?

**A:** The effect of not voting will depend on how your share ownership is registered. If you own shares as a registered holder and do not vote, then your unvoted shares will not be represented at the meeting and will not count toward the quorum requirement. If a quorum is obtained, then your unvoted shares will not affect whether a proposal is approved or rejected.

If you are a shareholder whose shares are not registered in your name and you do not vote, then your bank, broker or other holder of record may still represent your shares at the meeting for purposes of obtaining a quorum. In the absence of your voting instructions, your bank, broker or other holder of record may not be able to vote your shares in its discretion depending on the particular proposal before the meeting. Your broker may not vote your shares in its discretion in the election of directors; therefore, you must vote your shares if you want them to be counted in the election of directors. In addition, your broker is not permitted to vote your shares in its discretion regarding matters related to executive compensation, including the advisory vote

to approve named executive officer compensation. However, your broker may vote your shares in its discretion on routine matters such as the ratification of the Company's independent registered public accounting firm.

#### O: WHO WILL COUNT THE VOTE?

**A:** Computershare, our transfer agent, will use an automated system to tabulate the votes. Representatives from Computershare will also serve as the election inspectors.

### Q: CAN I CHANGE MY VOTE AFTER I RETURN MY PROXY CARD?

**A:** Yes. Even after you have submitted your proxy, you can revoke your proxy or change your vote at any time before the proxy is exercised by appointing a new proxy or by providing written notice to the Corporate Secretary and voting at the Annual Meeting. Attendance at the Annual Meeting by a shareholder who has appointed a proxy does not in itself revoke a proxy.

Street name holders who wish to change their proxy prior to the voting thereof should contact the broker, bank or other holder of record to determine whether, and if so how, such proxy can be revoked.

#### Q: IF I PREVIOUSLY VOTED, MAY I VOTE AT THE ANNUAL MEETING?

**A:** If you complete a proxy card or vote through the internet or by telephone, you may still vote at the Annual Meeting. To vote at the meeting, please give written notice that you would like to revoke your original proxy to the Corporate Secretary in advance of the Annual Meeting.

Street name holders who wish to vote at the meeting will not be permitted to do so unless they first obtain a proxy issued in their name from the bank, broker or other holder of record, as discussed above.

# Q: CAN SHAREHOLDERS ASK QUESTIONS AT THE ANNUAL MEETING?

**A:** Yes. Shareholders will be able to ask questions during the question-and-answer period of the Annual Meeting. We will answer questions that comply with the meeting rules of conduct, which will be available at the Annual Meeting.

#### Q: WHAT IF I OWN SHARES AS PART OF SNAP-ON'S 401(k) SAVINGS PLAN?

A: Shares held by the Snap-on Incorporated 401(k) Savings Plan for which participant designations are received will be voted in accordance with those designations. Those shares for which designations are not received will be voted proportionally, based on the votes for which voting directions have been received from participants as of April 21, 2025.

## Q: WHO IS MAKING THIS SOLICITATION AND HOW MUCH DOES IT COST?

A: This solicitation is being made on behalf of Snap-on Incorporated by its Board of Directors. Our officers and employees may make solicitations by mail, telephone and facsimile, or in person. We have retained Georgeson LLC to assist us in the solicitation of proxies for \$13,000 plus expenses. This assistance will include requesting that brokerage houses, depositories, custodians, nominees and fiduciaries forward proxy soliciting material to the beneficial owners of the stock they hold; such assistance will also include the preparation of an institutional shareholder contact list that contains these shareholders' voting guidelines. We will bear the cost of this solicitation and reimburse Georgeson LLC for these expenses.

#### O: WHEN WILL PROXY MATERIALS FIRST BE MAILED TO SHAREHOLDERS?

A: Snap-on expects to begin mailing proxy materials (including this Proxy Statement) to shareholders on or about March 12, 2025. Proxy materials are also being made available by internet posting on or about March 12, 2025.

#### O: WHAT DOES IT MEAN IF I RECEIVE MORE THAN ONE PROXY CARD?

**A:** It means your shares are held in more than one account. You should vote the shares on all of your proxy cards. To consolidate your accounts so that you receive only one set of proxy materials in the future, please contact our transfer agent, Computershare, toll-free at 1-800-446-2617, or as otherwise provided in our annual report.

#### Q: WHEN ARE SHAREHOLDER PROPOSALS AND NOMINATIONS DUE FOR THE 2026 ANNUAL MEETING?

**A:** The Corporate Secretary must receive a shareholder proposal pursuant to Rule 14a-8 under the Securities Exchange Act of 1934 no later than November 12, 2025, for the proposal to be considered for inclusion in our proxy materials for the 2026 Annual Meeting.

A shareholder's notice regarding the nomination of one or more director candidates for inclusion in our proxy materials for the 2026 Annual Meeting pursuant to the proxy access provisions in Section 2.10 of our Bylaws must be received by our Corporate Secretary no earlier than October 13, 2025, and no later than November 12, 2025. In addition, the eligible shareholder submitting the nomination must also comply with the applicable requirements and procedural provisions set forth in our Bylaws.

To otherwise bring a proposal or nomination before the 2026 Annual Meeting, you must comply with our Bylaws. Currently, our Bylaws require written notice to the Corporate Secretary between December 25, 2025, and January 24, 2026. If we receive your notice after January 24, 2026, then your proposal or nomination will be untimely. In addition, your proposal or nomination must comply with the procedural provisions of our Bylaws. If you do not comply with these procedural provisions, your proposal or nomination can be excluded. Should the Board nevertheless choose to present your proposal, the named proxies will be able to vote on the proposal using their best judgment.

In addition to satisfying the requirements under our Bylaws, to comply with the Securities and Exchange Commission's (the "SEC") universal proxy rules, shareholders who intend to solicit proxies in support of director nominees other than the Company's nominees must also provide notice that sets forth the information required by Rule 14a-19 under the Securities Exchange Act of 1934 no later than January 24, 2026.

#### **O:** WHAT IS THE ADDRESS OF THE CORPORATE SECRETARY?

**A:** The address of the Corporate Secretary is:

Snap-on Incorporated Attention: Corporate Secretary 2801 80th Street Kenosha, Wisconsin 53143

# Q: WILL THERE BE OTHER MATTERS TO VOTE ON AT THIS ANNUAL MEETING?

A: We are not aware of any other matters that you will be asked to vote on at the Annual Meeting. Other matters may be voted on if they are properly brought before the Annual Meeting in accordance with our Bylaws. If other matters are properly brought before the Annual Meeting, then the named proxies will vote the proxies they hold in their discretion on such matters.

### ITEM 1: ELECTION OF DIRECTORS

The Board of Directors is currently comprised of 10 directors. This year's Board nominees for election for one-year terms expiring at the 2026 Annual Meeting, and until their successors are elected and qualified, are listed below.

It is our policy that the Board of Directors should reflect a broad variety of characteristics, experience and talents. When the Corporate Governance and Nominating Committee of the Board determines which directors to nominate for election at any meeting of shareholders, or appoints a new director between meetings, it reviews our director selection criteria and seeks to choose individuals who bring a variety of expertise to the Board within these criteria. For further information about the criteria used to evaluate Board membership, see "Corporate Governance Practices and Board Information—Nomination of Directors" below.

The following is information about the experience of the nominees. Together, this experience and the attributes included in "Composition of the Board" below provide the reasons that these individuals continue to serve on the Board and are nominated for re-election to the Board.

#### David C. Adams

Director since June 2016

Mr. Adams, age 71, retired in 2022 as Executive Chairman of Curtiss-Wright Corporation, a global provider of highly engineered, critical function products and services to the commercial, industrial, defense and energy markets, after serving in such role since 2021; he was originally appointed as Chairman of Curtiss-Wright in 2015. Mr. Adams served as Chief Executive Officer and President of Curtiss-Wright from 2013 and 2012, respectively, until his retirement from those roles in 2021. He previously served as Curtiss-Wright's Chief Operating Officer, and prior thereto, he served as a Vice President of Curtiss-Wright and as President of Curtiss-Wright Controls, Inc., its former motion control segment. Mr. Adams served as a director of Curtiss-Wright until 2023. Mr. Adams earned a Bachelor of Science degree from California State University and a Master of Business Administration degree from California Lutheran University.

#### Karen L. Daniel

Director since December 2005

Ms. Daniel, age 67, retired in 2018 as Division President and Chief Financial Officer for Black & Veatch Corporation, a leading global engineering, construction and consulting company specializing in infrastructure development in the areas of energy, water and information. She also serves as a director of Commerce Bancshares, Inc. Ms. Daniel served as a director of Teladoc Health, Inc. until May 2024, and Livongo Health, Inc. until its merger with Teladoc Health, Inc. in 2020. In addition, Ms. Daniel is a Certified Public Accountant. Ms. Daniel earned a Bachelor of Science degree in accounting from Northwest Missouri State University and a Master of Science degree in accounting from the University of Missouri-Kansas City.

#### Ruth Ann M. Gillis

Director since July 2014

Ms. Gillis, age 70, retired in 2014 as Executive Vice President and Chief Administrative Officer of Exelon Corporation, a utility services holding company engaged in energy generation and delivery. She was also President of Exelon Business Services Company, a subsidiary of Exelon that provides transactional and corporate services to Exelon's operating companies. Previous roles included service as Executive Vice President of ComEd, an Exelon subsidiary, and as the Chief Financial Officer of Exelon. Prior to the merger that formed Exelon, Ms. Gillis was the Chief Financial Officer of Unicom Corp., a producer, purchaser, transmitter, distributor and seller of electricity. She also serves as a director of KeyCorp and Voya Financial, Inc. Ms. Gillis earned a Bachelor of Arts degree in economics from Smith College and a Master of Business Administration degree from the University of Chicago Graduate School of Business.

#### James P. Holden

Director since July 2007

Mr. Holden, age 73, has been our Lead Director since 2009. He served 27 years in the automotive industry, including 19 years with DaimlerChrysler and its predecessor, Chrysler Corporation. He previously served as President and Chief Executive Officer of DaimlerChrysler Corporation, a U.S. subsidiary of DaimlerChrysler AG. Mr. Holden served as a director of Sirius XM Holdings until September 2024, Elio Motors, Inc. until 2021, and Speedway Motorsports, Inc. until 2019. Mr. Holden earned a Bachelor of Science degree in political science from Western Michigan University and a Master of Business Administration degree from Michigan State University.

#### Nathan J. Jones

Director since July 2008

Mr. Jones, age 68, retired in 2007 as President, Worldwide Commercial & Consumer Equipment Division of Deere & Company, a manufacturer of agricultural, commercial and consumer equipment. He previously served as Deere & Company's

Senior Vice President and Chief Financial Officer and as its Vice President and Treasurer. Mr. Jones earned a Bachelor of Business Administration degree in accounting from the University of Wisconsin-Eau Claire and a Master of Business Administration degree from the University of Chicago Graduate School of Business.

#### Henry W. Knueppel

Director since September 2011

Mr. Knueppel, age 76, retired in 2011 as Chairman of the Board and Chief Executive Officer of Regal Beloit Corporation, a manufacturer of electric motors, generators and controls, as well as mechanical motion control products, and served as a director of Regal Beloit until 2019. He previously served as Regal Beloit's President and Chief Operating Officer and as an Executive Vice President prior thereto. Mr. Knueppel served as a director of WEC Energy Group, Inc. until 2021. Mr. Knueppel earned a Bachelor of Arts degree in economics from Ripon College and a Master of Business Administration degree from the University of Wisconsin-Whitewater.

#### W. Dudley Lehman

Director since May 2003

Mr. Lehman, age 73, retired in 2006 as Group President for Kimberly-Clark Corporation, a manufacturer and marketer of a wide range of consumer and business-to-business products from natural fibers. He previously served as Group President—Business to Business and as Group President—Infant and Child Care Sectors for Kimberly-Clark. Mr. Lehman earned a Bachelor of Arts degree in political science from the University of North Carolina at Chapel Hill and a Master of Business Administration degree from Wake Forest University.

#### Nicholas T. Pinchuk

Director since April 2007

Mr. Pinchuk, age 78, has been Snap-on's President and Chief Executive Officer since 2007 and Chairman of the Board since 2009. Prior to his appointment as President and Chief Executive Officer, Mr. Pinchuk served as Snap-on's President and Chief Operating Officer, and before that as Snap-on's Senior Vice President and President—Worldwide Commercial & Industrial Group. Before joining Snap-on in 2002, Mr. Pinchuk served in several executive operational and financial management positions at United Technologies Corporation and held various financial and engineering positions at Ford Motor Company. Mr. Pinchuk previously served as a director of Columbus McKinnon Corporation. In addition to his other experience and expertise, Mr. Pinchuk is being re-nominated as a director because it is the Company's traditional practice to have its Chief Executive Officer serve as a member of the Board. Mr. Pinchuk earned Master and Bachelor of Science degrees in engineering from Rensselaer Polytechnic Institute and a Master of Business Administration degree from Harvard Business School. Mr. Pinchuk served as an officer of the U.S. Army in Vietnam.

#### Gregg M. Sherrill

Director since December 2010

Mr. Sherrill, age 72, retired in 2020 as Non-Executive Chairman of Tenneco Inc., a producer of automotive emission control and ride control products and systems, after having served in such capacity since 2018, and also retired as a director of Tenneco in 2020. He served as Executive Chairman of Tenneco from 2017 until 2018, and previously served as Chairman and Chief Executive Officer of Tenneco from 2007 until 2017. Prior thereto, Mr. Sherrill was Corporate Vice President and President, Power Solutions of Johnson Controls Inc., a global diversified technology and industrial company, and held various engineering and manufacturing positions at Ford Motor Company. Mr. Sherrill also serves as a director of The Allstate Corporation. Mr. Sherrill earned a Bachelor of Science degree in mechanical engineering from Texas A&M University and a Master of Business Administration degree from Indiana University's Graduate School of Business.

#### **Donald J. Stebbins**

Director since January 2015

Mr. Stebbins, age 67, retired in 2018 as President and Chief Executive Officer, and also as a director, of Superior Industries International, Inc., a manufacturer of aluminum wheels for the automotive industry. Prior thereto, he provided consulting services to various private equity firms. Mr. Stebbins previously served as Chairman, President and Chief Executive Officer of Visteon Corporation, an automotive components manufacturer, after having served as Visteon's President and Chief Operating Officer prior thereto. Before joining Visteon, Mr. Stebbins held various positions with increasing responsibility at Lear Corporation, a supplier of automotive seating and electrical distribution systems, including President and Chief Operating Officer–Europe, Asia and Africa, President and Chief Operating Officer–Americas, and Senior Vice President and Chief Financial Officer. Mr. Stebbins also serves as a director of Kaiser Aluminum Corporation. Mr. Stebbins earned a Bachelor of Science degree in finance from Miami University and a Master of Business Administration degree from the University of Michigan.

# **Composition of the Board**

The Board is currently composed of individuals with diverse backgrounds, skills and experiences. Our directors have significant experience in industries relevant to our businesses, including automotive, agriculture, banking and finance, energy and power generation, heavy machinery, manufacturing and military and defense. The following is the Company's matrix of experience for our directors, which together with the directors' principal occupations and business experience described above provide the reasons that each individual has been nominated to serve on the Board. Boxes marked with an "X" in the matrix below indicate that the particular experience is one of the specific reasons that the individual has been nominated to serve on the Board. The lack of an X does not mean that the director does not possess that experience, but rather that it is not a particular area of focus or expertise that was specifically identified as a reason for that individual's nomination. In addition to experience, the matrix includes other information about our directors.

	Adams	Daniel	Gillis	Holden	Jones	Knueppel	Lehman	Pinchuk	Sherrill	Stebbins
Snap-on Industry/Market Knowledge	X	X	X	X	X	X	X	X	X	X
Public Company Experience	X	X	X	X	X	X	X	X	X	X
Global Business Experience	X	X		X	X	X	X	X	X	X
Manufacturing Expertise	X			X		X	X	X	X	X
Sales Expertise	X			X			X	X		X
Marketing Expertise	X			X		X	X			
Product Innovation and Product Development	X		X	X		X	X	X	X	X
Information Technology			X	X	X			X		
Operations	X		X	X	X	X	X	X	X	X
Qualified Financial Expert	X	X	X	X	X	X		X	X	X
CFO Experience		X	X		X					X
Mergers and Acquisitions	X	X	X		X	X		X	X	X
Strategy Development	X	X	X	X	X	X	X	X	X	X
Executive Compensation	X	X	X	X	X	X	X	X	X	X
Leadership Development	X		X	X	X	X	X	X	X	X
Franchising				X				X		
CEO Experience	X			X		X		X	X	X
		Add	itional Inf	ormation						
Age	71	67	70	73	68	76	73	78	72	67
Gender										
Male	X			X	X	X	X	X	X	X
Female		X	X							
Race/Ethnicity										
African American or Black		X								
White	X		X	X	X	X	X	X	X	X
Director Since	2016	2005	2014	2007	2008	2011	2003	2007	2010	2015
Independent	X	X	X	X	X	X	X		X	X
U.S. Military Veteran								X		
Total Public Company Boards	1	2	3	1	1	1	1	1	2	2

### THE BOARD RECOMMENDS THAT YOU VOTE "FOR" EACH OF THE NOMINEES.

Shares represented by proxies will be voted according to instructions on the proxy card. Only cards clearly indicating a vote against will be considered as a vote against the nominee. If the Board learns prior to the Annual Meeting that a nominee is unable to serve, then the Board may name a replacement, in which case the shares represented by proxies will be voted for the substitute nominee.

#### CORPORATE GOVERNANCE PRACTICES AND BOARD INFORMATION

#### **Nomination of Directors**

The Corporate Governance and Nominating Committee fulfills the role of a nominating committee. The material terms of the Committee's role are included in its charter, which is available on the Company's website at www.snapon.com. The charter requires that all members of the Committee meet the independence requirements of applicable laws and regulations, including, without limitation, the requirements imposed by the listing standards of the New York Stock Exchange (the "NYSE").

The Committee uses a variety of means to identify prospective Board members, including the Committee's contacts and recommendations from other sources. In addition, it may also retain a professional search firm to identify candidates. Pursuant to its charter, the Committee has the sole authority to retain and terminate any search firm to be used to identify director candidates, as well as has the sole authority to approve the search firm's fees and other retention items.

The Committee will consider director candidates recommended by shareholders provided that the shareholders submitting recommendations follow the procedures set forth below. The Committee does not intend to alter the manner in which it evaluates candidates based on whether the candidate was recommended by a shareholder or not. If a shareholder wishes to suggest an individual for consideration as a nominee for election to the Board at the 2026 Annual Meeting, and possible inclusion in the Proxy Statement, we recommend that you submit your suggestion in writing to the Corporate Secretary before October 1, 2025, for forwarding to the Committee.

A shareholder's notice regarding the nomination of one or more director candidates for inclusion in our proxy materials for the 2026 Annual Meeting pursuant to the proxy access provisions in Section 2.10 of our Bylaws must be received by our Corporate Secretary no earlier than October 13, 2025, and no later than November 12, 2025. In addition, the eligible shareholder submitting the nomination must also comply with the applicable requirements and procedural provisions set forth in our Bylaws.

To bring a nomination before the 2026 Annual Meeting from the floor during the meeting, you must comply with our Bylaws, which require written notice to the Corporate Secretary between December 25, 2025, and January 24, 2026. If we receive your notice after January 24, 2026, then your proposal or nomination will be untimely. The notice must also meet the requirements set forth in our Bylaws, and if a shareholder intends to solicit proxies in support of director nominees other than the Company's nominees in accordance with the SEC's universal proxy rules, the shareholder must also provide notice that includes the information required by Rule 14a-19 under the Securities Exchange Act of 1934 by January 24, 2026. If you do not comply with these requirements, your nomination can be excluded.

The Committee has a procedure under which all director candidates are evaluated. When evaluating a candidate's capabilities to serve as a member of the Board, the Committee uses the following criteria: independence, the relationships that the candidate has with the Company (either directly or as a partner, shareholder or officer of an organization that has a relationship with the Company), conflicts of interest, ability to contribute to the oversight and governance of the Company, the candidate's skill set and positions held at other companies, existing time commitments and diversity (as discussed below). Further, the Committee reviews the qualifications of any candidate with those of the Company's current directors to augment and complement the skill sets of the current Board members.

The Company believes that it is important for its Board to be comprised of talented and accomplished individuals with diverse backgrounds, skills and experiences, as well as significant interest in and understanding of Snap-on's businesses, products, markets and customers, in order to provide the leadership and guidance necessary to oversee the Company's pursuit of its long-term strategy. The Company is focused on ensuring that the interests of its stakeholders, including shareholders, customers and associates, are fairly represented on its Board by individuals who are passionate and knowledgeable about Snap-on, its products, its markets and its customers, as well as its people. To the extent that there are vacancies on the Board, the Committee identifies qualified potential candidates and endeavors to retain directors based on their interest in Snap-on and diverse backgrounds, perspectives, skills and experiences in industries relevant to our businesses. When selecting candidates for potential nomination to the Board, the Board does not discriminate on the basis of any candidate's race, color, disability, gender, national origin, religion or creed. The Board believes that using the criteria discussed above has resulted in a diverse, engaged and collaborative Board that is well suited to propel Snap-on forward. The composition of the Board, including the experience and the qualities brought to the Board by our directors, is reviewed annually.

### Communications with the Board

Shareholders and other interested parties who wish to communicate with the Board of Directors, individually or as a group, should send their communications to the Corporate Secretary at the address listed below. The Corporate Secretary is responsible for forwarding communications to the appropriate Board members and screens these communications for security purposes.

Snap-on Incorporated Attention: Name of Director c/o Corporate Secretary 2801 80th Street Kenosha, Wisconsin 53143

# **Annual Meeting Attendance**

All continuing directors are expected to attend the Annual Meeting of Shareholders in person, by telephone or via a remote communication. If a director attends by phone or via remote communication, he or she is also able to answer questions asked at the Annual Meeting. All directors attended the 2024 Annual Meeting of Shareholders except for Mr. Jones, who was unable to attend due to a personal matter.

#### **Board Information**

The primary responsibility of the Board is to oversee the business and affairs of the Company. The Board met seven times in fiscal 2024. All directors attended at least 75% of the total meetings of the Board and committees of which they were members in fiscal 2024, except for Mr. Holden who missed one set of Board and committee meetings due to an illness. The Board also conducts regularly scheduled executive sessions of non-management directors. At these executive sessions, our Lead Director presides. Interested persons may communicate about appropriate subject matter with our Lead Director, as described above under the section titled "Communications with the Board."

The Board is organized so that its committees focus on issues that may require more in-depth scrutiny. The present committee structure consists of the (i) Audit, (ii) Corporate Governance and Nominating, and (iii) Organization and Executive Compensation Committees. Committee reports are presented to the full Board for discussion and review.

The Board has adopted Corporate Governance Guidelines, which are available on the Company's website at www.snapon.com.

#### **Director Independence**

The Board reviewed the independence of its members considering the independence tests promulgated by the NYSE and has adopted categorical standards to assist it in making its determinations of director independence. These categorical standards are attached to this Proxy Statement as Appendix A. The Board has affirmatively determined that Ms. Daniel, Ms. Gillis and each of Messrs. Adams, Holden, Jones, Knueppel, Lehman, Sherrill and Stebbins are independent on the basis that they had no relationships with the Company that would be prohibited under the independence standards of the NYSE or in the categorical standards. Mr. Pinchuk, our Chairman, President and Chief Executive Officer, is not considered independent. An immediate family member of Mr. Holden is an employee of the Company, but is not an executive officer. This individual's total compensation exceeds the disclosure threshold under SEC rules, as disclosed in "Other Information—Transactions with the Company" below. This relationship is permitted by the categorical standards and the Board determined that it did not affect Mr. Holden's independence.

See "Other Information—Transactions with the Company" for information about Snap-on's policies and practices regarding transactions with members of the Board.

#### **Director Time Commitments**

Pursuant to the Company's Corporate Governance Guidelines, directors are permitted to serve on the board of directors of other public or non-public corporations or organizations so long as such other service does not conflict with the director's duties to the Company. Directors who are not currently serving as a chief executive officer of a public company must not serve on the boards of more than four public companies, including the Company's Board. In addition, a director who also serves as a public company chief executive officer or executive officer is not permitted to serve on the boards of more than two public companies, including the Company's Board. In accordance with NYSE rules, members of the Company's Audit Committee are not permitted to serve on more than two other public company audit committees in addition to the Company's Audit Committee unless the Board determines that such simultaneous service would not impair the ability of such director to effectively serve on the Audit Committee. Director time commitments are reviewed at least annually and all directors are currently in compliance with these guidelines.

#### **Board's Role in Oversight of Risk**

The Board, with the assistance of its committees, reviews the Company's enterprise risk management ("ERM") program. The ERM program is designed to enable the identification of, and provide management visibility into, the critical enterprise risks facing the Company, as well as to facilitate the incorporation of risk considerations into Company strategy and decision making.

The Audit Committee is primarily responsible for evaluating the Company's policies with respect to risk assessment and risk management, including risks related to information security and environmental matters such as those pertaining to climate change. The Audit Committee reviews and discusses the Company's major financial and other risk exposures, including cyber-related risk, and the steps management has taken to monitor and control such risks on a quarterly basis. In addition, management briefs the full Board on the Company's ERM program, including a dedicated presentation on information security matters at least once per year. The Organization and Executive Compensation Committee oversees risks related to our compensation policies and practices, as well as human capital management. The Organization and Executive Compensation Committee receives reports and discusses whether the Company's compensation policies and practices create risks that are reasonably likely to have a material adverse effect on the Company. The Corporate Governance and Nominating Committee is responsible for the oversight of risks associated with corporate governance and compliance. While the full Board has ultimate oversight of the Company's ESG (as defined in "Sustainability Commitment" below) strategy, the Corporate Governance and Nominating Committee reviews the Company's ESG program's plans and progress, as well as updates the full Board on ESG-related matters and initiatives on a regular basis. Periodically, the full Board itself conducts a review of risk management at the Company.

#### **Board Leadership Structure**

The Board has established the position of Lead Director to assist in overseeing the affairs of both the Company and the Board. The Lead Director is appointed by the Board and must be an independent director. The Lead Director's responsibilities include: (i) presiding at Board meetings when the Chairman is not present; (ii) providing input to the Chairman regarding the agendas for Board and Committee meetings; (iii) presiding at all meetings of the independent directors; (iv) acting as the principal liaison between the independent directors and the Chairman on sensitive issues; and (v) being available for meetings with shareholders upon the request of the Chairman. Mr. Holden, an independent director, has served as our Lead Director since 2009.

Our Chairman is also our Chief Executive Officer and thus is not an independent director. The Company believes that having one person serve as chairman and chief executive officer allows that individual to leverage the substantial amount of information gained from both roles to lead the Company most effectively and to act as a unified spokesperson on behalf of the Company. Further, the Company believes that the designation of an independent Lead Director provides essentially the same benefits as having an independent chairman in terms of access and an independent voice with significant input into corporate governance, while maintaining Snap-on's historical practice of generally having its chief executive officer also serve as chairman (other than at times when providing for an orderly transition of chief executive officers).

#### **Audit Committee**

The Audit Committee is composed entirely of non-employee directors who meet the independence and accounting or financial management expertise standards and requirements of the NYSE and the SEC. The Audit Committee assists the Board's oversight of the integrity of the Company's financial statements, the Company's independent public accounting firm's qualifications and independence, the performance and retention of the Company's independent registered public accounting firm, the Company's internal audit function and the Company's compliance with legal and regulatory requirements. The Audit Committee is directly responsible for the compensation of the Company's independent public accounting firm. The Audit Committee conducts an annual evaluation of its own performance. During fiscal 2024, the Committee met eight times. The Board has adopted a written charter for the Audit Committee, which is located on the Company's website at www.snapon.com. The Committee's duties and responsibilities are discussed in greater detail in the charter. Currently, Mr. Jones (Chair), Ms. Gillis and Mr. Stebbins serve on the Audit Committee. The Board has determined that each member of the Audit Committee qualifies as an audit committee financial expert within the meaning of regulations promulgated by the SEC pursuant to the Sarbanes-Oxley Act of 2002.

#### **Corporate Governance and Nominating Committee**

The Corporate Governance and Nominating Committee is composed entirely of non-employee directors who meet the independence requirements of the NYSE. This Committee makes recommendations to the Board regarding Board policies and structure including size and composition of the Board, corporate governance, number and responsibilities of committees, tenure policy, qualifications of potential Board nominees, including nominees recommended by shareholders and director compensation. In addition to conducting an annual evaluation of its own performance, the Committee oversees the annual evaluation of the individual Directors and the Board as a whole. Currently, Messrs. Adams (Chair), Holden and Knueppel serve on the Corporate Governance and Nominating Committee. During fiscal 2024, the Committee met four times. The Board has adopted a written charter for the Corporate Governance and Nominating Committee, which is located on the Company's

website at www.snapon.com. The Committee's duties and responsibilities are discussed in greater detail in the charter. See the section titled "Nomination of Directors" for more information regarding recommending and nominating director candidates.

#### **Organization and Executive Compensation Committee**

The Organization and Executive Compensation Committee is composed entirely of non-employee directors who meet the independence requirements of the NYSE and the SEC. This Committee oversees our corporate organization, executive succession and executive compensation programs, as well as our human capital management efforts and safety programs. It recommends to the Board the appropriate level of compensation for our Chief Executive Officer and, after consulting with the Chief Executive Officer, approves the compensation of our other officers. This Committee also administers our incentive stock and compensation plans, as well as the employee and franchisee stock ownership plans. This Committee has also been designated by the Board to consider and conduct succession planning for the chief executive officer position with the oversight of the Board. The Committee may, in its sole discretion, retain or obtain the advice of compensation consultants, legal counsel or other advisers as it deems appropriate in connection with the discharge of its duties; prior to selecting any such adviser, the Committee considers all factors relevant to the adviser's independence from management, including those set forth in NYSE and SEC rules. The Committee conducts an annual evaluation of its own performance. Currently, Ms. Daniel (Chair), Mr. Lehman and Mr. Sherrill serve on the Organization and Executive Compensation Committee. During fiscal 2024, the Committee met four times. The Board has adopted a written charter for the Organization and Executive Compensation Committee, which is located on the Company's website at www.snapon.com. The Committee's duties and responsibilities are discussed in greater detail in the charter. The Committee's processes and procedures are described in the section titled "Compensation Discussion and Analysis."

#### **Availability of Certain Corporate Governance Documents**

The Board has adopted Corporate Governance Guidelines, a Code of Business Conduct and Ethics, and written charters for the Audit, Corporate Governance and Nominating and the Organization and Executive Compensation Committees. The Corporate Governance Guidelines, the Code of Business Conduct and Ethics (and information about any waivers from the Code that are granted to directors or executive officers) and the charters of the committees are available on the Company's website at www.snapon.com.

# **Insider Trading Policy**

The Company believes that its Insider Trading Policy and related procedures are reasonably designed to promote compliance with insider trading laws, rules and regulations, as well as applicable exchange listing standards, by the Company and its directors, officers and employees. The Company's Insider Trading Policy is intended to help those parties avoid the severe legal and financial consequences of non-compliance and thereby safeguard Snap-on's reputation and integrity. The Company's Insider Trading Policy is filed as Exhibit 19 to its Annual Report on Form 10-K for the fiscal year ended December 28, 2024.

# **Sustainability Commitment**

Snap-on is committed to conducting business and making decisions honestly, ethically, fairly and within the law, and is guided by the Company's "Who We Are" mission statement, which is translated into multiple languages and prominently displayed in its facilities around the world. Snap-on is dedicated to earning and keeping the trust and confidence of its shareholders, customers, franchisees, distributors, retirees and associates, as well as of the communities where the Company does business. Snap-on's Code of Business Conduct and Ethics provides guidelines and a framework for conducting business in an ethical manner. These beliefs go beyond Snap-on and are expected of our suppliers as detailed in the Company's Supplier Code of Conduct. Snap-on has adopted policies that seek to eliminate human trafficking, slavery, forced labor and child labor from its global supply chain, and has formalized its commitment to protecting human rights in the Company's Human Rights Policy.

Snap-on prioritizes continuous improvement in all facets of its operations, including environmental matters and health and safety. The Company strives to protect environmental quality and human welfare in its workplaces and communities by implementing sound policies designed to prevent, mitigate and reduce Snap-on's impact on the environment. Our commitment reaches into all aspects of our operations, product development and supply chain, and is intended to promote sustainability.

The internal Environmental, Social and Governance Committee ("ESGC") supports the Company's ongoing commitment to the environment, health and safety, social responsibility, governance and sustainability (collectively, "ESG"). The ESGC is a cross-functional management committee assigned to focus on: (i) maintaining a framework for addressing ESG matters and recommending general strategy relating to such matters; (ii) advising on policy development to implement the approved strategy, and recommending appropriate methods to monitor resulting initiatives; (iii) coordinating and facilitating communications with business and operating units, employees, investors and stakeholders with respect to ESG matters; and (iv) monitoring and assessing developments relating to ESG matters. The ESGC, which is currently chaired by the Vice President, Environmental, Social and Governance, reports to the Chief Executive Officer and updates the Corporate Governance and

Nominating Committee about its plans and actions at least two times per year. The full Board has ultimate oversight of the Company's strategy related to ESG matters and receives regular reports on the subject from the Corporate Governance and Nominating Committee.

Feedback on the evaluation of risks and/or opportunities related to ESG matters identified by the ESGC and by the Company's operating units is included and discussed as part of the Company's quarterly operations reviews with senior management.

Snap-on's sustainability framework is focused on key areas impacting our industry, including energy management, employee health and safety, and material management, and is aligned with the principles of the International Financial Reporting Standards Foundation (formerly known as the Sustainability Accounting Standards Board or "SASB"), which has been consolidated into the International Financial Reporting Standards Foundation.

Below is a discussion of the pillars of Snap-on's sustainability commitment:

#### Economic

Snap-on connects with its customers—serious professionals performing critical tasks, often in harsh and punishing conditions, where the penalty for failure is high. The Company serves the makers and the fixers, the hard-working men and women who move our world forward. Since the 1920 invention of the original Snap-on interchangeable socket set, the Company's principal value-creating mechanism has been to observe work, to translate insights gained and to provide solutions that make essential tasks easier. Snap-on is committed to creating high quality products, to providing a safe and healthy workplace, and to acting as an environmentally responsible neighbor. The Company's makes health, safety and the environment priorities as it manages existing, and develops new, products and processes. The Company believes that setting environmental goals as part of its daily operations promotes its economic health and operational growth, and, as such, should help safeguard natural resources and the environment.

- Design for the Environment Snap-on aims to manufacture its products efficiently while maintaining high quality and remaining competitive in the global marketplace. The Company implements product innovation and design practices aimed at reducing the impact on the environment, including reducing packaging and using wood handles certified according to the Forest Stewardship Council.
- O Product Safety Snap-on believes the safety of customers and users of its products is of the highest importance. The Company's commitment to safety begins with the design and manufacture of products that meet or exceed applicable standards. The breadth of Snap-on's offerings provides the right variety of tools and equipment for each job, including a wide array of safety equipment to protect users at times when they need to be in harm's way. In addition to other safety features, many of the Company's tools are ergonomically designed to mitigate repetitive motion injuries for users.
- O Product Regulatory Compliance Product regulatory compliance for Snap-on includes safety approvals and certifications, radio transmission certification, electromagnetic compatibility (EMC) compliance and environmental requirements, including those related to energy efficiency. Snap-on's suppliers are required to comply with all applicable product requirements and undergo periodic audits conducted by Snap-on, or a third party, to verify compliance with applicable product requirements.

#### Environmental

Snap-on is committed, as a part of its daily operations, to safeguarding natural resources and the environment.

- EH&S Management System & Compliance Reviews The Snap-on Environment, Health and Safety ("EH&S") Management System serves as the organizing framework that is intended to enable the Company to achieve and sustain its environmental, operational and business objectives. The EH&S System, which is applied worldwide, is based upon continual improvement and is certified to ISO 9001:2015, ISO 14001:2015 and ISO 45001:2018. Internal environmental compliance reviews are conducted regularly at all Snap-on facilities.
- Conservation & Recycling Snap-on's facilities seek to conserve energy and natural resources through the prudent use
  of energy and water, the elimination or reduction of pollution at its source and the proper disposal or effective
  treatment of any waste that is not recycled.
- o CDP In 2008, Snap-on began voluntarily quantifying and reporting greenhouse gas ("GHG") emissions to the CDP (formerly known as the Carbon Disclosure Project) on an annual basis. The Company's participation allows it to better integrate climate risks and opportunities into its business practices and to inform interested parties regarding its environmental performance. In 2024, the Company's total Scope 1 and Scope 2 GHG emissions of 89,085 metric tons

of carbon dioxide equivalent ("CO2e") reflected an intensity of 18.9 (metric tons of CO2e, divided by net sales in millions).

#### • Social Responsibility

Snap-on is committed to earning and keeping the trust and confidence of our shareholders, customers, franchisees, distributors and associates. This trust and confidence is critical to Snap-on's continued success.

- o Safety Philosophy Snap-on remains committed to non-negotiable product and workplace safety. As a permanent and priority agenda item at all operational meetings, safety comes first.
- Global Safety Metrics Snap-on establishes and monitors safety objectives and targets to drive continual improvement, and the Company encourages its associates to participate, develop, and maintain exemplary health and safety management systems and performance.
- o *Our People* The passion and character of the Company's people are what makes Snap-on a global leader. With diverse talents and deep pride in the Snap-on family of brands, associates drive innovation to help create value.
- Healthy Lifestyles Snap-on provides many valuable programs that benefit associates throughout their careers with Snap-on and in retirement. The Company encourages associates to make healthy lifestyle choices and it offers a full array of health, welfare and other benefit programs.
- Continuous Associate Education and Training Snap-on encourages internships for early career and job training, as
  well as internal development and outside educational programs for associates. Annual worldwide online compliance
  training is provided to associates based on position, location and job responsibilities, and includes, among other topics,
  information security, anti-corruption, anti-slavery and anti-human trafficking training.
- O Upskilling the Workforce Snap-on is deeply dedicated to honoring and celebrating the dignity of work. The Company supports upskilling the workforce through collaborations with Career and Technical Education (CTE) schools across the United States and throughout the world, and with SkillsUSA and World Skills to engage youth in order to enable and promote technical careers. Additionally, the Company is a founding partner of the National Coalition of Certification Centers (NC3), which aims to more effectively match technical school curricula with the precise needs of the current and future workplace by developing, implementing and sustaining industry-recognized certifications with programs in automotive, aviation, energy, oil and gas, manufacturing and other critical industries. To date, over 350,000 students have earned Snap-on certifications, preparing them for successful and satisfying careers across various technical disciplines.
- o *Community Involvement* Snap-on focuses its philanthropic priorities on non-profits in communities where the Company has a significant presence. The Company works diligently to give back to such communities.
- O Human Rights Paramount to Snap-on's commitment to integrity and social responsibility is the way the Company treats its associates and the way others within the Company's supply chain treat their associates. The Company's Code of Business Conduct and Ethics makes it clear that Snap-on will not tolerate and will not condone the use of slavery, forced, involuntary or coerced labor, child labor, human trafficking or sex trafficking by any employee, agent, subcontractor or supplier in the operation or support of the Company's business or the manufacture and distribution of its products. As part of its efforts to ensure compliance with these beliefs, Snap-on requires its suppliers, regardless of location, to conduct business consistent with the Company's standards and to adhere to its Supplier Code of Business Conduct in order to ensure that working conditions in Snap-on's supply chain are safe, that workers are treated with respect and dignity, that no supplier will engage in human trafficking, slavery, forced labor or child labor, and that business operations are environmentally responsible. Snap-on's Human Rights Policy formalizes its commitment to protecting human rights.
- o Anti-Bribery and Anti-Corruption Efforts When it comes to bribery and corruption, Snap-on's policy is simple: zero tolerance. Snap-on is committed to maintaining high standards of business conduct in the United States and abroad. The Company and its associates must comply with all national and local laws of the countries in which the Company conducts business, applicable international and inter-governmental regulations and all U.S. laws that apply to international activities. Snap-on's anti-bribery and anti-corruption efforts are overseen by the Company's Vice President, General Counsel and Secretary.

Additional information regarding Snap-on's sustainability commitment is available under "Sustainability Commitment," and the Company's SASB Index, other climate-related data and Snap-on's most recent EEO-1 data are presented under "ESG Reporting," in the "Investors" section of the Company's website at www.snapon.com.

# **Human Capital Management**

Snap-on is guided by the beliefs and values in the Company's "Who We Are" mission statement and strives to be the "employer of choice" for its current and future associates. Our "Who We Are" beliefs serve as the guidepost against which we evaluate performance in operating reviews throughout the Company. Furthermore, through our Snap-on Value Creation Processes, a suite of principles we use every day, the Company remains committed to the areas of safety, quality, customer connection, innovation and rapid continuous improvement ("RCI"), which are closely linked to and contribute to improving employee engagement, productivity and efficiency.

Successful execution of our way forward is dependent on attracting, developing and retaining key employees and members of our management team, which we achieve through the following:

- Snap-on believes strongly in workplace safety. As a permanent priority agenda item at all operational meetings, safety comes first. Snap-on strives to maintain a safe workplace and expects its employees to broadly embrace the Company's safety programs. Snap-on invests in its strong safety culture and in elevating the importance of worker safety throughout all levels of the organization. For 2024, Snap-on had an overall safety incident rate of 1.08 (number of injuries and illnesses multiplied by 200,000, divided by hours worked).
- Snap-on is committed to its employees and provides developmental opportunities throughout the organization. Leadership reviews to identify high potential talent in the organization are conducted on an ongoing basis with all business units and on an annual basis with the Board of Directors. Snap-on offers competitive compensation and benefits to its employees, including performance-based and stock-based management incentive plans, an employee stock purchase plan for associates in the United States and Canada, as well as pension plans covering most U.S. employees and certain employees in foreign countries. Other benefits, such as skill training and tuition assistance programs, are available to employees, but vary from location to location.
- Snap-on is committed to providing equal opportunities across all of our stakeholders and the Company does not tolerate discrimination. To further our support of makers and fixers, both within and outside our company, Snap-on is partnering with national nonprofit organizations and community colleges to leverage career and technical education to expand the opportunities in our facilities, as well as in the critical industries we serve and beyond, for people from all walks of life.
- Snap-on's people and the behaviors they display define our success, including integrity, respect and teamwork. Annual employee training is used to reinforce ethics, environmental matters, health and safety, human rights, antihuman trafficking, information/cyber security and regulatory compliance, and, as noted above, includes anticorruption training for relevant employees.

# **Board Compensation**

#### **Employee Directors**

Directors who are employees do not receive additional compensation for serving on the Board or its Committees.

#### **Non-employee Directors**

The annual cash retainer for our non-employee directors was \$110,000 in fiscal 2024. Annual committee chair fees were as follows: Audit Committee—\$22,500; Organization and Executive Compensation Committee—\$15,000; and Corporate Governance and Nominating Committee—\$12,500. Audit Committee members, excluding the Audit Committee Chair, received an additional annual fee of \$12,500. Members of the Corporate Governance and Nominating Committee and the Organization and Executive Compensation Committee, other than each committee's chair, received an additional annual fee of \$5,000 for such service. Our Lead Director received an additional annual fee of \$30,000 for serving in that role. Non-employee directors do not receive Board or committee meeting attendance fees.

On February 15, 2024, the Board of Directors approved a grant of \$170,000 worth of restricted stock under our 2011 Incentive Stock and Awards Plan (the "2011 Plan") to each non-employee director serving at the time. The number of restricted shares granted was based on the average closing price for the Company's stock for the 30 business days prior to the grant date and, as a result, each non-employee director received 599 restricted shares. The restrictions on these shares generally lapse upon the earliest of the first anniversary of the grant date, the director's death or disability or a change of control, as defined in the 2011 Plan. The directors have full voting rights with respect to these shares and are entitled to receive cash dividends at the same rate as the dividends paid to our other shareholders.

Directors have the option to receive up to 100% of their fees, including the annual retainer, in cash or shares of common stock under the Amended and Restated Directors' 1993 Fee Plan (the "Directors' Fee Plan"). Under the Directors' Fee Plan, shares of common stock received are based on the fair market value of a share of our common stock on the last business day of the month in which the fees are paid. Directors may choose to defer the receipt of all or part of their shares and cash fees to a deferral account. The Directors' Fee Plan credits deferred cash amounts with earnings based on market rates of return. Earnings on deferred cash amounts were based on the applicable market rates, which averaged 5.20% during fiscal 2024. Dividends on deferred shares of common stock are automatically reinvested.

Directors are also entitled to reimbursement for reasonable out-of-pocket expenses they incur in connection with their travel to and attendance at meetings of the Board or committees thereof. In addition, non-employee directors who are not eligible to participate in another group health plan may participate in our medical plans on the same basis as our employees; however, non-employee directors must pay the full premium at their own expense. Eligibility to participate in our medical plans ceases upon termination of service as a director. Furthermore, pursuant to the Company's employee tool purchase plan, directors are eligible to take advantage of employee discount prices up to a maximum of \$5,000 per year, the same limit applicable to Company retirees (who are also eligible to participate in the plan).

Set forth below is a summary of compensation for each non-employee director in fiscal 2024:

**Table 1: Director Compensation** 

Name	Fees Earned or Paid in Cash (\$) <sup>(1)</sup>	Stock Awards (\$) <sup>(2)(3)</sup>	All Other Compensation (\$) <sup>(4)</sup>	Total (\$)
David C. Adams	\$122,500	\$161,131	\$4,624	\$288,255
Karen L. Daniel	125,000	161,131	123,026	409,157
Ruth Ann M. Gillis	122,500	161,131	4,624	288,255
James P. Holden	145,000	161,131	104,814	410,945
Nathan J. Jones	132,500	161,131	89,869	383,500
Henry W. Knueppel	115,000	161,131	29,737	305,868
W. Dudley Lehman	115,000	161,131	123,026	399,157
Gregg M. Sherrill	115,000	161,131	39,017	315,148
Donald J. Stebbins	122,500	161,131	4,624	288,255

<sup>(1)</sup> Includes annual retainer and committee and chair fees. For Mr. Holden, this amount also includes his fee for serving as Lead Director. As noted above, directors have the option to receive up to 100% of their fees, including the annual retainer, in cash or shares of common stock under the Directors' Fee Plan.

<sup>(2)</sup> Amounts shown represent the grant date fair value of restricted stock granted to non-employee directors during the fiscal year. The Financial Accounting Standards Board's Accounting Standards Codification Topic 718 ("ASC 718") requires us to recognize compensation expense for stock awards granted to our directors based on the estimated fair value of the equity awards at the time of grant. The fair value is expensed over the contractual term of the awards. The grant date fair value of the restricted stock in the table is calculated using the closing price on the grant date (\$269.00) and differs from the annual grant value disclosed in "Board Compensation—Non-employee Directors" above because the number of shares is determined based on the average closing price for the Company's stock for the 30 business days prior to the grant date (\$283.39). The assumptions used to determine the valuation of such restricted stock awards are discussed in Note 13 to our Consolidated Financial Statements.

(3) Each current non-employee director had the following stock awards outstanding as of the end of the fiscal year:

	Stock Awards
Name	Shares of Stock That Have Not Vested (#)
David C. Adams	599
Karen L. Daniel	15,936
Ruth Ann M. Gillis	599
James P. Holden	13,577
Nathan J. Jones	11,641
Henry W. Knueppel	3,852
W. Dudley Lehman	15,936
Gregg M. Sherrill	5,054
Donald J. Stebbins	599

The restrictions on the shares of restricted stock granted to non-employee directors in the fiscal year generally lapse upon the earliest of the first anniversary of the grant date, the director's death or disability or a change of control, as defined in the 2011 Plan. The restrictions on the restricted stock units ("RSUs") granted from fiscal 2009 through fiscal 2012, and on the shares of restricted stock granted prior to fiscal 2009, lapse upon the earliest of the director's retirement from the Board, the director's death or a change of control, as defined in the 2011 Plan or its predecessor.

(4) Includes cash dividends paid on shares of restricted stock and dividend equivalents with respect to the number of shares of common stock represented by RSUs to the extent not reflected in the grant date fair value of these awards.

# **Stock Ownership Guidelines for Directors**

Snap-on believes it is important for directors to maintain an equity stake in Snap-on to further align their interests with those of our shareholders. Directors must comply with stock ownership guidelines as determined from time to time by our Board. Each director is required to own Snap-on shares (including securities that vest upon departure from the Board) equal to five times the director's annual cash retainer within five years from the start of the next calendar year after such director's initial election or appointment. Currently, all nine of our non-employee directors have met the ownership guidelines.

For information regarding the Company's anti-hedging and anti-pledging policy, which is incorporated into the Company's Insider Trading Policy and is applicable to directors, executive officers and other executive-level employees, see "Compensation Discussion and Analysis—Anti-Hedging and Anti-Pledging Policy."

# ITEM 2: RATIFY THE AUDIT COMMITTEE'S SELECTION OF DELOITTE & TOUCHE LLP AS THE COMPANY'S INDEPENDENT REGISTERED PUBLIC ACCOUNTING FIRM FOR FISCAL 2025

The Audit Committee is directly responsible for the appointment, compensation, oversight and retention of the Company's independent registered public accounting firm. The Board of Directors proposes that shareholders ratify the selection by the Audit Committee of Deloitte & Touche LLP ("Deloitte") to serve as the Company's independent registered public accounting firm for fiscal 2025. Deloitte has served as the Company's independent registered public accounting firm since 2002. In making its decision to reappoint Deloitte for fiscal 2025, the Audit Committee considered the qualifications, performance and independence of Deloitte and the audit engagement team (including a review and evaluation of the lead partner on the engagement), the quality of its discussions with Deloitte and the fees charged for the services provided.

Pursuant to the Sarbanes-Oxley Act of 2002 and regulations promulgated by the SEC thereunder, the Audit Committee is directly responsible for the appointment of the independent registered public accounting firm. Although shareholder ratification of the Audit Committee's selection of the independent registered public accounting firm is not required by our Bylaws or otherwise, we are submitting the selection of Deloitte to our shareholders for ratification to permit shareholders to participate in this important decision. If the shareholders fail to ratify the Audit Committee's selection of Deloitte as the Company's independent registered public accounting firm at the Annual Meeting, the Audit Committee will reconsider the selection, although the Audit Committee will not be required to select a different independent registered public accounting firm.

Representatives of Deloitte will be at the Annual Meeting to answer your questions and to make a statement if they so desire.

THE BOARD RECOMMENDS THAT YOU VOTE "FOR" THE RATIFICATION OF THE AUDIT COMMITTEE'S SELECTION OF DELOITTE & TOUCHE LLP AS THE COMPANY'S INDEPENDENT REGISTERED PUBLIC ACCOUNTING FIRM FOR FISCAL 2025.

#### AUDIT COMMITTEE REPORT

The duties and responsibilities of the Audit Committee are set forth in a written charter adopted by the Board, which is located on the Company's website at www.snapon.com. The Audit Committee reviews and reassesses this charter annually and recommends any changes to the Board for approval.

During fiscal 2024, the Audit Committee met eight times. In the exercise of its duties and responsibilities, the Committee members reviewed and discussed the audited financial statements for fiscal 2024 with management and the independent registered public accounting firm, as well as critical audit matters addressed during the audit. During the above-referenced meetings, the Audit Committee members also discussed the earnings press releases and interim financial information with the Chairman, President and Chief Executive Officer, the Senior Vice President–Finance and Chief Financial Officer, the Vice President and Controller, and the independent registered public accounting firm prior to public release.

The Audit Committee also discussed with the independent registered public accounting firm those matters required to be discussed by the applicable requirements of the Public Company Accounting Oversight Board ("PCAOB") and the SEC. In addition, the independent registered public accounting firm provided to the Audit Committee the written disclosures required by the applicable standards of the PCAOB regarding the independent registered public accounting firm's communications with the Audit Committee concerning independence, and the Audit Committee discussed with the independent registered public accounting firm its independence. Based on their review and discussions, and subject to the limitations of its role and responsibilities in its charter, the Audit Committee recommended to the Board that the audited financial statements be included in Snap-on's Annual Report to Shareholders on Form 10-K to be filed with the SEC.

Nathan J. Jones, Chair Ruth Ann M. Gillis Donald J. Stebbins

### DELOITTE & TOUCHE LLP FEE DISCLOSURE

The Audit Committee selects our independent registered public accounting firm for each fiscal year. During the fiscal year ended December 28, 2024, Deloitte was employed principally to perform the annual audit, including audit services related to the Company's Sarbanes-Oxley Section 404 compliance, and to render tax advice and compliance services. The following table sets forth the amount of fees for professional services rendered by Deloitte as of and for the fiscal years ended December 28, 2024 (fiscal 2024), and December 30, 2023 (fiscal 2023).

	Fiscal 2024	Fiscal 2023
Audit <sup>(1)</sup>	\$5,024,357	\$5,124,834
Audit Related(2)	45,500	6,000
Tax <sup>(3)</sup>	2,000,697	1,996,379
All Other Fees <sup>(4)</sup>	18,000	
Total Fees	\$7,088,554	\$7,127,213

<sup>(1)</sup> Includes fees related to the issuance of the audit opinions, including audit requirements pursuant to Sarbanes-Oxley 404 and the PCAOB, and timely quarterly reports on Form 10-Q, statutory audits and consents for other SEC filings.

The Audit Committee has adopted a policy for pre-approving all audit and non-audit services provided by the independent registered public accounting firm. These procedures include reviewing a budget for audit and permitted non-audit services. The budget includes a description of, and a budgeted amount for, particular categories of non-audit services that are recurring in nature or anticipated at the time the budget is submitted. Audit Committee pre-approval is required to exceed the budgeted amount for a particular category of services and to engage the independent registered public accounting firm for any service that was not pre-approved. The Audit Committee considers whether the provision of such services is consistent with the SEC's rules on auditor independence and whether the independent registered public accounting firm is best positioned to provide the most effective and efficient service. The Audit Committee considered the non-audit services provided by Deloitte in fiscal 2024 and 2023, and determined that the provision of those services is compatible with maintaining auditor independence. The Audit Committee has also delegated pre-approval authority to the Committee Chair, provided that any pre-approval by the Committee Chair is reported to the Audit Committee at its next regularly scheduled meeting. The Audit Committee periodically receives a report from members of management and the independent registered public accounting firm on the services rendered and fees paid to ensure that such services are within the pre-approved amounts.

<sup>&</sup>lt;sup>(2)</sup> Includes accounting advisory services and attestation services that are not required by statute or regulation.

<sup>(3)</sup> Includes U.S. and international tax advice and compliance services.

<sup>(4)</sup> Includes software licensing fees for an accounting research tool and permissible financial statement compilation services.

#### SECURITY OWNERSHIP OF CERTAIN BENEFICIAL OWNERS AND MANAGEMENT

The following table shows the number of shares of Snap-on common stock beneficially owned by each non-employee director or nominee for director, Messrs. Arregui, Chambers, Pagliari, Pinchuk and Ward (the "named executive officers" or "NEOs"), and all current directors and executive officers as a group, as well as each person or entity known to us to be the beneficial owner of more than 5% of our common stock, as of the close of business on February 24, 2025 (the "Record Date"). Beneficial owners include the directors and executive officers, as well as their spouses, minor children and family trusts. Unless otherwise indicated in the footnotes, the individuals and entities listed below have sole voting and investment power over their shares.

Table 2: Security Ownership of Certain Beneficial Owners and Management

Name	Shares Beneficially Owned <sup>(1)</sup>	Percentage of Shares Outstanding
David C. Adams	7,652	*
Jesus Arregui	28,927	*
Timothy L. Chambers	93,424	*
Karen L. Daniel	9,120	*
Ruth Ann M. Gillis	12,677	*
James P. Holden	28,717	*
Nathan J. Jones	7,094	*
Henry W. Knueppel	12,110	*
W. Dudley Lehman	12,072	*
Aldo J. Pagliari	274,989	*
Nicholas T. Pinchuk	1,434,762	2.7%
Gregg M. Sherrill	11,175	*
Donald J. Stebbins	14,906	*
Thomas J. Ward	70,092	*
All current directors and executive officers as a group (19 persons)	2,106,995	3.9%
The Vanguard Group, Inc. (2)	6,430,977	12.3%
BlackRock, Inc. (3)	4,162,919	7.9%

Less than 1%.

For Mr. Adams, includes 5,854 shares held by his spouse in trusts, of which she serves as the trustee and beneficiary.

For Ms. Gillis, includes 290 shares held in a gift trust, of which her husband serves as a trustee and her adult son is a beneficiary and 370 shares held in a family trust for the benefit of a grandchild, of which she serves as the trustee.

For Mr. Holden, includes 20,723 shares held in an irrevocable trust, of which his spouse serves as a trustee and family members are beneficiaries.

<sup>(1)</sup> Amounts for directors and executive officers include deferred share units payable in shares of common stock on a one-forone basis. Amounts also include shares subject to options granted under Snap-on's option plans that are exercisable
currently or within 60 days of the Record Date. The options include those held by the following individuals for the
indicated number of shares: Mr. Chambers (73,977), Mr. Pagliari (167,893), Mr. Pinchuk (625,480) and Mr. Ward
(11,478), and all current executive officers and directors as a group (935,090). The total in the table above for all current
directors and executive officers as a group also includes 26,305 shares that may be acquired by Mr. Arregui pursuant to
stock-settled stock appreciation rights ("SARs"). In addition to the shares reported in the table above, the following
directors were previously granted RSUs for the indicated number of shares that vest following departure from the Board:
Ms. Daniel (9,607), Mr. Holden (9,607), Mr. Jones (9,607), Mr. Knueppel (3,253), Mr. Lehman (9,607) and Mr. Sherrill
(4,455).

- (2) The Vanguard Group, Inc., 100 Vanguard Boulevard, Malvern, PA 19355, has reported on Schedule 13G/A, filed on February 13, 2024, the beneficial ownership of 6,430,977 shares of common stock as of December 31, 2023. Vanguard reported shared voting power as to 67,837 of these shares, sole dispositive power as to 6,197,242 shares and shared dispositive power as to 233,735 shares.
- (3) BlackRock, Inc., 55 East 52nd Street, New York, NY 10055, has reported on Schedule 13G/A, filed on January 26, 2024, the beneficial ownership of 4,162,919 shares of common stock as of December 31, 2023. BlackRock reported sole voting power as to 3,742,718 of these shares and sole dispositive power as to all 4,162,919 shares.

#### **EXECUTIVE COMPENSATION**

# Compensation Discussion and Analysis

The Compensation Discussion and Analysis provides information regarding the objectives and elements of our compensation program with respect to the executive officers named in the Summary Compensation Table herein (the "named executive officers" or "NEOs") and listed below:

- Nicholas T. Pinchuk: Chairman, President and Chief Executive Officer
- Aldo J. Pagliari: Senior Vice President–Finance and Chief Financial Officer
- Thomas J. Ward: Senior Vice President and President–Repair Systems and Information Group
- <u>Jesus Arregui</u>: Senior Vice President and President–Commercial Group
- <u>Timothy L. Chambers</u>: Senior Vice President and President–Snap-on Tools Group

# 2024 Say-on-Pay Results

At the 2024 Annual Meeting, we held a shareholder advisory vote to approve our executive compensation policies and decisions ("Say-on-Pay"). Approximately 93% of shares voted supported the proposal and, therefore, the advisory resolution regarding executive compensation was approved. Although the vote was non-binding, the Company, the Board of Directors and the Organization and Executive Compensation Committee of the Board (the "Committee") all pay close attention to our shareholders' views regarding the Company's executive compensation policies and decisions, and, based on the vote, believe that our shareholders generally support our executive compensation program.

# **Executive Summary**

Financial Performance Overview

Our 2024 financial performance demonstrates the possibilities for growth across our businesses, confirms the special resilience of our markets, and reflects the considerable capability of our combined operations and our experienced team to prevail in the difficulties inherent in the current macroeconomic environment. Throughout the uncertainty, we maintained and further extended our ongoing advantages in our products, in our brands and in our people. We continued to observe work and translate the insights gained to create solutions that make essential work easier, and to provide the repeatability and reliability to a wide range of professionals performing critical tasks. Opportunities to leverage this approach, both within and beyond vehicle repair, are embodied in our strategic runways for growth: enhance the franchise network, expand with repair shop owners and managers, extend to critical industries and build in emerging markets.

During 2024, Snap-on focused on, and invested in, the future of these strategically decisive areas by launching new products, strengthening our brand, reinforcing our franchise network and furthering the effectiveness of our team. At the same time, we remain committed to our Snap-on Value Creation Processes, a suite of principles we use every day in the areas of safety, quality, customer connection, innovation and RCI. The ongoing contributions of these efforts were evident in many ways as the Company continued to navigate the varying challenges of the year's environment.

Net sales of \$4.71 billion represented a decrease of \$22.8 million, or 0.5%, from 2023 levels, reflecting a \$40.6 million, or 0.9%, organic sales decline (a non-GAAP financial measure that excludes acquisition-related sales and foreign currency translation) and \$5.5 million of unfavorable foreign currency translation, partially offset by \$23.3 million of acquisition-related sales. The organic sales decline primarily reflects lower sales to our franchised mobile van network serving vehicle repair technicians, partially offset by gains in activity with automotive repair shop owners and managers and in our businesses serving critical industries.

With respect to profitability, operating margin before financial services of 22.7% compared with 22.0% in 2023. Operating earnings from financial services of \$276.9 million compared to \$270.5 million recorded last year. Net earnings in 2024 of \$1,043.9 million, or \$19.51 per diluted share, represented an increase of \$32.8 million or \$0.75 per diluted share. In 2024, operating earnings before financial services included a \$22.5 million benefit for the final payments associated with a legal matter, while net earnings included a \$17.5 million, or \$0.32 per diluted share, after-tax benefit from this matter.

Going forward, we believe our continued commitment to our strategic initiatives for both growth and improvement will enable us to create long-term value for our shareholders. The table below provides fiscal 2024 and 2023 financial highlights:

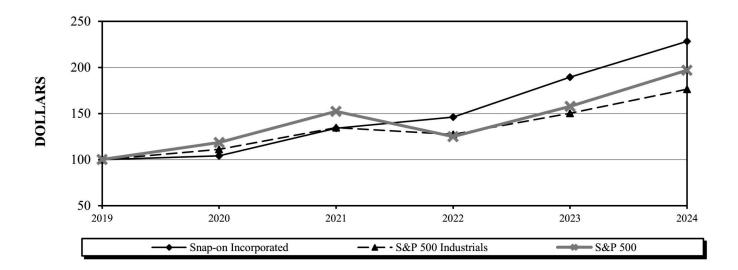
Performance Metric	Fiscal 2024	Fiscal 2023	Change
Net Sales	\$4.71 billion	\$4.73 billion	-0.5%
			(-0.9% excluding \$23.3 million of acquisition-related sales and \$5.5 million of unfavorable foreign currency translation)
Operating Earnings before Financial Services	\$1,068.8 million	\$1,039.9 million	+2.8%
Operating Earnings before Financial Services as a Percent of Net Sales	22.7%	22.0%	+70 bps
Consolidated Operating Earnings	\$1,345.7 million	\$1,310.4 million	+2.7%
Diluted Earnings Per Share	\$19.51	\$18.76	+4.0%

#### Non-GAAP Measure

The references above to "organic sales" refer to sales from continuing operations calculated in accordance with generally accepted accounting principles in the United States of America ("GAAP"), adjusted to exclude acquisition-related sales and the impact of foreign currency translation. Management evaluates the Company's sales performance based on organic sales growth, which primarily reflects growth from the Company's existing businesses as a result of increased output, expanded customer base, geographic expansion, new product development and pricing changes, and excludes sales contributions from acquired operations the Company did not own as of the comparable prior-year reporting period. Organic sales also exclude the effects of foreign currency translation as foreign currency translation is subject to volatility that can obscure underlying business trends. Management believes that the non-GAAP financial measure of organic sales is meaningful to investors as it provides them with useful information to aid in identifying underlying growth trends in our businesses and facilitates comparisons of our sales performance with prior periods.

#### Five-year Stock Performance Overview

The graph below illustrates the cumulative total shareholder return ("TSR") of a \$100 investment in Snap-on common stock on December 31, 2019, assuming that dividends were reinvested quarterly, through the end of fiscal 2024 as compared to the Standard & Poor's 500 Industrials Index ("S&P 500 Industrials") and Standard & Poor's 500 Stock Index ("S&P 500").



	Snap-on	S&P 500	
Fiscal Year Ended*	Incorporated	Industrials	S&P 500
December 31, 2019	\$100.00	\$100.00	\$100.00
December 31, 2020	104.01	111.06	118.40
December 31, 2021	134.00	134.52	152.39
December 31, 2022	145.95	127.15	124.79
December 31, 2023	189.28	150.20	157.59
December 31, 2024	228.34	176.44	197.02

<sup>\*</sup> Snap-on's fiscal year ends on the Saturday that is on or nearest to December 31 of each year; for ease of calculation, the fiscal year end is assumed to be December 31.

# 2024 Executive Compensation Overview

Our executive compensation philosophy drives programs structured to pay for operating and individual performance. Our pay program is aligned with our key long-term and short-term strategic business objectives. As results improve, our shareholders and associates, including our executives, are rewarded. However, if results decline or do not improve, our executives' compensation is reduced accordingly.

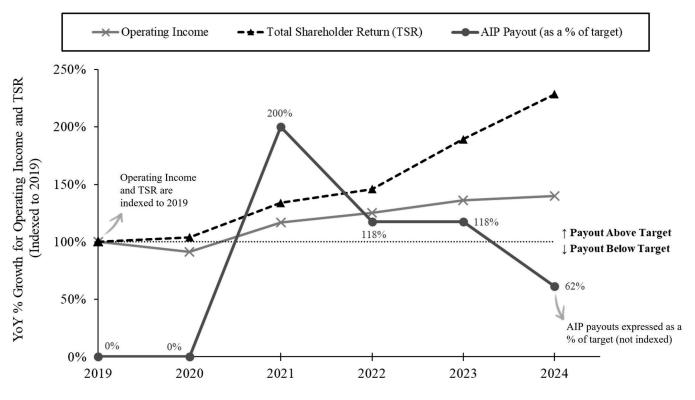
In accordance with our pay-for-performance philosophy, the 2024 incentive results were as follows:

- Annual incentive payments to our NEOs based on fiscal 2024 corporate financial performance and personal strategic business goals ranged from 50.8% to 81.8% of target. In determining the payouts, the Committee considered the encouraging financial performance generated in 2024. See "Total Direct Compensation—Cash and Incentive—Annual Incentives" below for a more detailed discussion.
- In February 2025, the Committee approved the vesting of performance-based share units ("PSUs") granted in 2022 based on financial performance during fiscal 2022 to 2024. As a result of the Company's actual performance during that period, the PSUs were earned at 107.8% of target. See "Total Direct Compensation—Cash and Incentive—Long-term Incentive Compensation—Long-term Performance-Based Share Units" below for a more detailed discussion.

The components of our executive compensation program are described in this section and in "Executive Compensation Information" below.

The graph below illustrates year-over-year cumulative growth in the Company's operating income, the cumulative TSR of a \$100 investment in Snap-on common stock on December 31, 2019, assuming that dividends were reinvested quarterly, and annual incentive payouts based solely on consolidated financial results, expressed as a percent of target.

# 5-Year Financial Performance and Average Incentive Payouts



NOTE: 2024 TSR data as of 12/31/24.

Snap-on's annual incentive plan ("AIP") payouts only reflect the portion based on corporate financial performance.

#### Overview of Executive Equity Grants

In furtherance of the Company's pay-for-performance philosophy, the Committee places a greater emphasis on performance-based equity awards as compared to stock options. The Committee annually reviews the Company's overall compensation program, including the long-term incentive compensation design. The most recent changes to the program were made by the Committee after considering feedback from shareholders and reviewing incentive plan design practices in the Market with its independent compensation consultant. Since 2021, the long-term plan design has been comprised of the following:

- PSUs consist of 60% of the annual equity award value for Mr. Pinchuk and 50% for the other NEOs;
- Stock options consist of 20% of the annual equity award for Mr. Pinchuk and 25% for the other NEOs (Mr. Arregui receives stock-settled stock appreciation rights ("SARs") consistent with grants to all non-U.S. participants); and
- Time-vesting restricted stock units ("RSUs"), which promote a long-term ownership mentality and further align the interests of our executives with those of our shareholders, as well as provide a retention element, are weighted at 20% for Mr. Pinchuk and 25% for the other NEOs.

The Committee believes that this plan design drives and rewards long-term shareholder value creation, aligns pay with performance, motivates executives, promotes retention and supports management's focus on the Company's business strategies.

As part of our pay-for-performance compensation philosophy, we believe that incentive pay, including equity awards, requires year-over-year progress to achieve target levels of operating performance. If progress is not achieved, awards may pay out below target or be forfeited, and the Committee may decide to reduce equity grant levels going forward until acceptable performance is attained.

Throughout this section, references to stock options include stock-settled SARs unless otherwise noted.


Compensation Strategy and Objectives

Snap-on's executive compensation program is designed to:

- Attract and retain high quality executive officers that are critical to the creation of shareholder value and the long-term success of the Company;
- Pay for operating performance funded by positive financial results, based on individual contributions and progress toward strategic goals;
- Pay at competitive levels, consistent with our peer group;
- Increase the percentage of pay-at-risk with increasing levels of responsibility; and
- Encourage adherence to the Company's values and beliefs, including integrity, respect, teamwork and uncompromising safety.

Our goal is to design a compensation program that rewards executive officers for operating performance, as well as the attainment of corporate and personal performance goals. As such, the majority of our executive officers' total compensation opportunity is placed at risk by tying it to annual and long-term performance incentive plans. In addition, our objective is to properly balance financial and strategic performance, short- and long-term performance and cash and equity compensation.

Our overall compensation program consists of base salary, cash-based annual incentives and long-term incentives, which for fiscal 2024 were granted in the form of stock options, PSUs and RSUs to the NEOs. The total target direct compensation mixes for the Chief Executive Officer ("CEO") and the other NEOs are illustrated in the following pie charts:



Our target annual and long-term incentive programs balance a number of different performance metrics:

#### Strategic Corporate Financial Business Performance Goals Weighting: 50% Weighting: 50% Business Operating Return on Unit/Function Individual Income Net Assets Specific Goals

**Annual Incentive Plan** 

#### **Long-term Incentives** Offer retention element and Provide alignment with Focus employees on longalignment with shareholder shareholder returns term performance goals returns Performance-Based Stock Options Restricted Stock Units Share Units Performance Time Performance Time Performance Time **Basis Period Basis Period** Period Basis ■ Share Price Share Price Sales 10-year 3-year 3-year term performance cliff vest Return on net period 3-year assets ratable Share Price vest Weighting Weighting Weighting

We believe that the performance metrics mentioned above, coupled with stock price, focus our executives on the important factors that drive our business and create value for our shareholders.

CEO - 60%

■ Other NEOs – 50%

#### Governance

CEO-20%

■ Other NEOs – 25%

We have maintained sound compensation practices and have adjusted our program over the years to better reflect good governance practices and standards. For example:

• We *do not have employment agreements* with any of our executive officers based in the U.S. other than the change of control agreements described below;

CEO - 20%

Other NEOs - 25%

- Our change of control agreements utilize a double trigger and do not provide excise tax gross-up payments;
- Our 2011 Incentive Stock and Awards Plan (the "2011 Plan") generally requires a minimum vesting period of
  one year for stock options, SARs, performance shares, PSUs, performance-based restricted stock and
  performance-based RSUs, and a minimum vesting period of three years for time-based restricted stock and
  RSUs;
- We include *balanced performance metrics* in all incentive plans that are established prior to the applicable performance period and require year-over-year improvement;

- We have *not repriced underwater stock options* and the 2011 Plan explicitly prohibits any repricing without shareholder approval;
- We *do not pay dividends until vesting* of the underlying equity awards;
- We have *recoupment policies* (the "Clawback Policies") that cover all elements (cash and equity) of the Company's incentive compensation program;
- We have *executive stock ownership guidelines* that cover all of the Company's executive officers, including the NEOs;
- We *do not provide perquisites* to our executive officers based in the United States and only provide benefits consistent with local laws and customs in other countries;
- We have a policy that *prohibits the hedging and pledging* of Company securities by directors, executive officers and other executive-level employees;
- We do not pay above-market earnings on our executives' deferred compensation accounts;
- We retain an *independent compensation consultant* employed solely by the Committee; and
- We hold an annual Say-on-Pay advisory vote of our shareholders.

# **Compensation Program and Philosophy**

The Committee is composed solely of independent directors, as determined under NYSE listing standards. The Committee oversees Snap-on's executive compensation program. The responsibilities of the Committee are set forth in its charter, which is available on the Company's website at www.snapon.com.

Snap-on's philosophy is to place a significant amount of each executive officer's pay at risk in order to reward the achievement of the Company's long-term and short-term strategic business goals, taking into consideration both internal business and external shareholder perspectives. We determine target total direct compensation levels (base salary plus target annual and long-term incentives) for our executive officers based on several factors, including:

- Each individual's role and responsibilities;
- Operating and individual performance, as well as projected contributions to Snap-on's future success;
- Level of experience and historical compensation of each executive officer;
- Total compensation of executives who perform similar duties at companies in our peer group; and
- Other circumstances as appropriate.

#### We believe that:

- Our compensation program should influence, not be the primary driver of, our executives' performance;
- The design of our program should encourage collective behavior and emphasize success of the overall Company;
- We should have flexibility to reward, as needed, for key jobs and roles;
- Incentive plans should generally require continuous financial improvement in order for payouts to occur, while also being adaptable to economic realities within a general set of guidelines; and
- Our pay strategy should fall within reasonable competitive boundaries.

To further emphasize our pay-for-performance philosophy, we generally derive base salaries from the median for comparable positions reflected in the Market Data (described below). Our targeted total direct compensation levels are designed to generally fall within reasonable competitive boundaries, which we believe are at or somewhat above the median of the Market (described below), with stretch goals built into our incentive plans to achieve above the 50th percentile. For fiscal 2024, we expect our target total direct compensation levels will fall between the 50th and 75th percentiles of Market Data based on information used during the compensation planning process. As stated below, the actual compensation earned by our executives can vary significantly due to the potential variation in the Company's performance and changes in the market price, and associated shareholder return, of our stock, Each element of our compensation program is outlined below.

In addition to base salary and incentive compensation, the Committee also oversees benefits and other amounts payable to executive officers, including retirement benefits and potential benefits that may be payable in a situation involving a change of control of the Company. Retirement benefits are intended both to recognize, over the long term, services rendered to the Company and to ensure that we can attract and retain high quality executives. The Committee periodically reviews market

practices with respect to these other types of compensation. For further discussion about these benefits, see "Retirement and Deferred Benefits," "Other Benefits," and "Change of Control and Other Employment-related Agreements" below.

The Company does not provide other perquisites to executive officers based in the United States, but it does offer certain benefits to personnel located in countries outside of the United States consistent with local laws and customs, as well as in connection with overseas assignments.

The Company does not have any specific compensation agreements with NEOs based in the United States other than the change of control agreements described below. The Committee periodically reviews the change of control agreements and compares the level of benefits payable thereunder to those offered at other companies and believes these types of agreements remain important to the Company. Snap-on has an employment contract with Mr. Arregui, which is customary in Spain, and he also receives benefits in connection with an overseas assignment, as discussed below.

Severance for executive officers, outside of a change of control event, is determined on a case-by-case basis, except for Mr. Arregui, whose employment contract contains severance provisions.

#### **Committee Practices**

The Committee has the sole authority to retain and terminate a consulting firm to assist in the evaluation of the compensation of the CEO and other executive officers and has the sole authority to approve the consultant's fees and other retention terms. As part of the process to retain an executive compensation consultant, the Committee considers the consultant's representations with respect to its practices and approach to maintaining independence. To further ensure independence, our executive compensation consultant reports directly to the Committee. Results of the analyses performed by our consultant on competitive marketplace practices are referred to as the "Market" or "Market Data."

The Committee reviews data that reflects the Market as a benchmark to provide one reference point for compensation practices as well as a source of comparative information to assist in determining various components of an executive officer's direct compensation; however, it does not use this information to mathematically calculate compensation nor limit itself to the range produced by the Market Data. The Committee reviews the Market Data in general terms and believes it is important for the Committee to use its judgment and discretion to address individual circumstances rather than to simply aim for a level of compensation that falls within a specific range of the Market Data. Therefore, the Market Data is not used to limit the discretion of the Committee in establishing compensation levels for executive officers.

The Committee has retained Semler Brossy Consulting Group, LLC ("Semler Brossy") to provide ongoing advisory services to the Committee. These services include but are not limited to: providing updates on trends in executive compensation practices; reviewing and making recommendations on the Company's overall compensation strategy; providing input and reviewing CEO and other executive officer salary increases and incentive targets; reviewing incentive program design; updating the peer group; and performing market analyses. Semler Brossy does no other work for the Company other than acting as an advisor to the Committee. The Committee reviewed the independence factors set forth in applicable NYSE and SEC rules, and determined that the retention of Semler Brossy did not give rise to any conflict of interest in 2024.

The following 15 publicly traded companies comprised the Company's peer group for the 2024 compensation planning cycle (as previously disclosed, Crane Company replaced Crane Holdings, Co. following a spin-off transaction):

AMETEK, Inc. Crane Company Donaldson Company, Inc. Dover Corporation

Flowserve Corporation Fortive Corp. IDEX Corporation Kennametal Inc.

Lincoln Electric Holdings, Inc. Pentair plc Rockwell Automation Inc. Roper Technologies, Inc.

Stanley Black & Decker, Inc. The Timken Company Xylem Inc.

The same peer group is being used for the fiscal 2025 compensation planning cycle.

Peer companies are typically reviewed on an annual basis, with the last such review having occurred in August 2024. The current peer group was considered appropriate and, as a result, no changes were made at that time. Peer companies' revenue and/or market value are within a reasonable range relative to the Company, are direct competitors of the Company and/or have similar business characteristics or compete with the Company for executive talent. We believe that the peer group data provides an understanding of specific pay levels and mix for named executive officers, as well as broader pay designs and practices for a specific group of companies. To supplement peer group compensation data, our compensation consultant gathers and reviews

information from surveys that are available from widely recognized experts in the compensation field; namely, Willis Towers Watson.

The Committee annually reviews and approves, in consultation with its compensation consultant, the base salaries of each executive officer in view of each individual's annual performance review, Market Data and any related merit adjustment recommended by our CEO. Salary adjustments are generally made annually ("merit increase") or in conjunction with a change in responsibility.

Generally, the Committee begins its consideration of total compensation for the next year at its November meeting. During these meetings, matters such as changes in Market Data, plan philosophy and design, expected performance and historical performance are discussed. Final determinations of plan designs, annual incentive targets and long-term incentive compensation awards are made at the Committee's February meeting, which is held in conjunction with a regularly scheduled Board meeting shortly after the public release of the prior year's financial results. At that meeting, the Committee is also able to review prior year performance and the status of prior awards of long-term incentive compensation. The Committee has found that considering those matters at a February meeting allows the Committee to factor in both the prior year's actual financial results and the current year's operating plan. In some cases, financial goals for incentive plan awards may be finalized shortly after the February meeting, allowing the Committee to further consider items from that meeting. Occasionally, grants of long-term incentive compensation are made at other meetings in special cases such as promotions or new hires.

Stock options, SARs and other long-term incentives are generally awarded effective as of the Board or Committee meeting date (the "grant date") in the first quarter of the fiscal year, which typically occurs approximately one week after the Company has released earnings for the prior quarter and fiscal year (i.e., after the release of material nonpublic information). The Company does not time its earnings release, or the disclosure of material nonpublic information, for the purpose of affecting the value of executive compensation and awards are granted when the Company is in an open trading window. Stock options and SARs have an exercise price equal to the closing price of Snap-on common stock as reported on the NYSE on the grant date.

In accordance with SEC rules, the table below presents information regarding the stock options (SARs in the case of Mr. Arregui) granted by the Company to the NEOs in the first quarter of fiscal 2024:

		Number of securities underlying the	Exercise price of the award	Grant date fair value of the	Percentage change in the closing market price of the securities underlying the award between the trading day ending immediately prior to the disclosure of material nonpublic information and the trading day beginning immediately following the disclosure of material
Name	Grant date	award	(\$/Sh)	award	nonpublic information <sup>(1)</sup>
Mr. Pinchuk	2/15/2024	23,710	\$269.00	\$1,443,040	0.0%
Mr. Pagliari	2/15/2024	7,106	269.00	432,486	0.0%
Mr. Ward	2/15/2024	7,106	269.00	432,486	0.0%
Mr. Arregui	2/15/2024	5,463	269.00	284,757	0.0%
Mr. Chambers	2/15/2024	5,463	269.00	332,490	0.0%

(1) Snap-on officially filed its Annual Report on Form 10-K with the SEC before the NYSE opened on February 16, 2024. This column represents the percentage change in the closing price of Snap-on common stock between February 15, 2024 (\$269.00), and February 20, 2024 (\$269.04).

Upon the request of the Committee, various Company personnel compile and organize information, arrange meetings and act as Company support for the Committee's work. As discussed in further detail below, our CEO is also involved in making compensation recommendations for other executive officers, which are considered by the Committee; however, management (including the CEO) does not have any involvement in the determination of the CEO's compensation.

### **Total Direct Compensation—Cash and Incentive**

Three elements comprised the total direct cash and incentive compensation for Snap-on's executive officers in fiscal 2024:

- · Base salary;
- Annual incentives; and
- Long-term incentive compensation.

#### Base Salary

We provide base salaries in order to attract and retain high quality individuals. The median of base salaries in the Market Data is generally used as a reference point to compare and assist in the establishment of our executive officers' base salaries. Base salaries, however, are not mathematically derived from these medians because we believe that it is appropriate for the Committee to use its discretion in setting base salaries. As a result, there are variances from the median of the Market Data due to factors such as performance, individual experience, tenure in the position and prior salary. The Committee reviews executive officers' salaries, including those that are substantially above or below the median, and also considers a number of other factors such as job responsibilities and changes in job responsibilities, achievement of specified Company goals, retention, demonstrated leadership, performance potential and Company performance. While the factors that are considered in setting base salaries are neither weighted nor ranked in any particular way, it is expected that individuals would gradually move higher in salary ranges based on performance and as they gain experience with the Company and in their position.

The Committee regularly monitors and considers appropriate adjustments to the base salaries of those executives who fall significantly outside our compensation philosophy. In November 2023, after reviewing Market Data prepared by Semler Brossy and considering the factors discussed above, we determined that the base salaries of our executive officers serving at the time, in aggregate, were above Market median. The base salaries of our NEOs ranged from 12% below Market median to 20% above Market median. We inherently expect variances among executives and the differences among current salary levels largely reflect specific intent and situations (e.g., internal equity or experience).

Messrs. Arregui, Pagliari, and Chambers were determined to be below Market median, and Messrs. Pinchuk and Ward were determined to be above Market median. In consideration of the positioning against Market, 2024 base salary increases for the NEOs ranged from no increase to 6.5%. See the Summary Compensation Table below for the base salaries of the NEOs.

#### **Annual Incentives**

We provide annual cash incentives for our executive officers and approximately 1,000 other salaried employees under the 2011 Plan. Annual incentive compensation is intended to place a significant part of each executive officer's total annual compensation at risk (i.e., pay-for-performance only). While base salaries are generally compared to Market median, as previously discussed, annual incentive targets are designed to generally fall within reasonable competitive boundaries, with stretch goals built into our incentive plans to achieve pay results above the 50th percentile. However, as is the case with base salaries, the Committee exercises discretion and is not bound by the range provided by the Market Data when establishing target annual incentive opportunities. In aggregate, our fiscal 2024 annual incentive targets as a percent of base salary for our NEOs were at the 50th percentile of the Market.

The fiscal 2024 annual incentive targets for each of the NEOs, which are unchanged from last year, are set forth in the following table:

Name	Target Bonus as a Percent of Base Salary
Nicholas T. Pinchuk	135%
Aldo J. Pagliari	75%
Thomas J. Ward	75%
Jesus Arregui	75%
Timothy L. Chambers	75%

The general plan design for all participants in the annual incentive plan, including the NEOs, provided for a 50% weighting on consolidated fiscal 2024 financial results, focused on operating income and return on net assets employed before interest and taxes ("RONAEBIT"), and a 50% weighting for personal strategic business goals, which included additional quantifiable measures where possible. These proportions reflect the Committee's belief that annual incentives should drive shareholder value by focusing employees on the success of the overall Company and encouraging collective behavior, while still allowing for flexibility to meet changing business challenges. It is the philosophy of the Committee and management that to receive a payout on the consolidated financial results component of the annual incentive award, the Company needs to achieve a RONAEBIT at least equal to its weighted-average cost of capital ("WACC") since the Committee and Board believe that a return greater than the Company's WACC represents the threshold for enhancing value to shareholders.

#### Consolidated Financial Results Component

The Committee continued to utilize operating income and RONAEBIT as the operating performance measures for the Company-wide portion of the annual incentive award. These measures were chosen because they are consistent with the Company's growth goals and objectives. The Committee believes they are important factors in driving shareholder value, and these measures are regularly used to assess consolidated financial performance internally, as well as externally.

For each operating performance measure, the Committee set three different performance levels (in order of rank)—threshold, target and maximum. Participants could earn up to twice their target percentage for performance at the maximum level and 25% of their target percentage for performance at the threshold level. Payments are adjusted proportionately and interpolated for actual performance that falls between the threshold, target and maximum levels. Annual goals were set and approved by the Committee at its February 2024 meeting.

Under the relevant plans, the Committee has broad discretion in determining goals, results and payments, including modifying goals to reflect corporate developments, such as acquisitions, adjusting results or changing an individual's goals. However, it only uses this discretion after setting goals when it believes it is appropriate to more accurately reflect the intentions of these incentives and further the interests of the Company and its shareholders. The Committee can also consider unusual financial circumstances. During fiscal 2024, the Committee did not use its discretion to change corporate goals.

#### Consolidated Financial Goals and Results

In setting the fiscal 2024 operating income targets, the Committee considered the then-projected macroeconomic outlook, the annual operating plans approved by the Board and the performance of Snap-on, as well as its peers. The threshold operating income metric was set at \$1,044.7 million, essentially equal to the prior year's result, as adjusted for currency fluctuations. The target operating income metric was set 9% over the threshold, and maximum was set 25% above the threshold. The Committee considered the target operating income metric a substantial improvement over the results achieved in fiscal 2023 and considered the maximum operating income metric the product of achieving exceptional stretch goals.

In setting the fiscal 2024 RONAEBIT goals, the Committee adhered to its philosophy that the Company should achieve at least its WACC for participants to receive any payout based on consolidated financial results. Therefore, it set a minimum trigger that if the Company's pre-tax WACC was not achieved, the payout based on consolidated financial results would be zero. In setting the threshold, target and maximum levels of RONAEBIT, the Committee considered the prior year RONAEBIT, the annual plan approved by the Board, the Company's growth strategies, as well as their impact on assets, and the then-projected macroeconomic outlook. Based on those considerations, the target level of RONAEBIT was set at 38.0%. The Committee believed that target RONAEBIT reflected reasonable achievement given the Company's recent performance and its WACC. The threshold level was set 500 basis points lower than target, a level that the Committee believed added shareholder value when coupled with substantial operating income improvement. The maximum level of RONAEBIT required a 500 basis point increase beyond the target level and was considered a significant stretch.

A payment at the threshold level could be earned in one of three ways: (i) if the Company achieved the threshold level on both operating income and RONAEBIT; (ii) if operating income at 10% below the level realized in fiscal 2023 was achieved and RONAEBIT equaled the target level; or (iii) if RONAEBIT equaled the Company's WACC and the Company achieved 5% above the threshold level of operating income. Realizing at least a 25% threshold payment was considered minimally acceptable because it would require recognizable improvement in one of the measures while maintaining acceptable levels of performance in the other measure.

The fiscal 2024 goals and actual results for Company financial performance are set forth in the table below:

<b>Company Goals</b>	Company Goals Threshold Target Maximum		Actual	
Operating Income <sup>(1)</sup>	\$1,044.7 million	\$1,138.7 million	\$1,305.9 million	\$1,074.0 million
RONAEBIT <sup>(2)(3)</sup> 33.0% 38.0%		38.0%	43.0%	37.2%
Inc	61.6%			

Operating income represents income from continuing operations, excluding financial services income and the effect of foreign currency translation.

RONAEBIT is calculated using a thirteen-month average and represents return on net assets employed before interest and taxes, excluding financial services and the effect of foreign currency translation. This methodology is consistent with that employed to calculate a company's WACC.

<sup>(3)</sup> As described above, there is no payout if the Company does not achieve its WACC.

In February 2025, after comparing the Company's consolidated financial results for fiscal 2024 to the consolidated financial performance goals, the Committee approved an award of 61.6% relative to the consolidated financial results component of the annual incentive plan. The Company achieved a RONAEBIT performance of 37.2%, resulting in performance between the threshold and target levels. Operating income improvement of 2.8% as compared to fiscal 2023, excluding the effects of foreign currency translation, also resulted in performance between the threshold and target levels.

## Personal Strategic Business Goals Component

As previously discussed, 50% of each executive officer's annual incentive is based on the achievement of personal strategic business goals. Inclusion of these personal strategic business goals is designed to incent a focus on specific objectives that are critical to the individual's role at the Company. Our intent is to set goals under the plan that are quantitative and measurable where possible; however, certain personal strategic business goals are, by necessity, somewhat subjective in nature. Strategic business goals include strategic growth targets; business unit performance; advancement of the Snap-on Value Creation Processes in the areas of safety, quality, customer connection, innovation and RCI; employee development; succession planning; cooperation; and collaboration.

Achievement of personal strategic business goals ranges from zero to 200% of target. The fiscal 2024 personal strategic business goals for each of the NEOs, as well as the Committee's determination related to overall performance with respect to the goals, are summarized as follows:

#### Mr. Pinchuk:

- Continue to execute on the strategic roadmap for growth by enhancing our van channel, driving the extension of our business in critical industries, expanding our position in repair shops, building the Company's position in emerging markets and pursuing an active acquisition strategy.
- Achieve profit and performance targets at Snap-on Credit and execute strategic funding and investor relations strategies.
- Advance down the runways for improvement, including enterprise-wide engagement in the Snap-on Value
  Creation Processes in the areas of safety, quality, customer connection, innovation and RCI; engage RCI
  activities to achieve significant savings while realizing progress in the environmental, social and governance
  ("ESG") arena; continue the strengthening of new product engines through Customer Connection and
  Innovation; and extend profitability in Europe and in the Repair Systems & Information Group ("RS&I")
  hardware operations.
- Strengthen the Snap-on management team. Participate with the National Association of Manufacturers in enlisting an increased portion of new workers, including those from diverse populations. Partner with national and local organizations to enhance technical education and career opportunities for people of all walks of life, including diverse populations. Ensure that both strong capabilities and high potential candidates are distributed across each strategic growth opportunity and each primary geography.

After review, the Committee approved a payout of 70% for Mr. Pinchuk's personal strategic business goals.

## Mr. Pagliari:

- Continue to drive advancement down runways for growth and improvement by: pursuing an active acquisition plan; supporting growth across the organization; continuing the drive for RCI; extending profitability in targeted sectors and cultivating further focus on sustainability efforts around ESG matters.
- Strengthen the Snap-on Finance team and actively drive cooperation and collaboration between groups that contribute to profit improvements.
- Achieve profit and performance targets at Snap-on Credit and execute strategic funding and investor relations strategies.

After review, the Committee approved a payout of 70% for Mr. Pagliari's personal strategic business goals.

#### Mr. Ward:

- Achieve the RS&I business plan, which includes year-over-year sales and profitability improvement.
- Drive further development and engagement of the Snap-on Value Creation Processes, including the
  continuation of enterprise-wide customer connection, quality initiatives and RCI, resulting in improvement of
  operating income margin.

- Increase the Company's position through the launch of several innovative new products aimed at OEM dealers and independent repair shop owners and managers.
- Actively drive cooperation and collaboration between groups that contribute to profit improvements for divisions outside Mr. Ward's overall span of responsibility.

After review, the Committee approved a payout of 100% for Mr. Ward's personal strategic business goals.

### Mr. Arregui:

- Achieve the Commercial Group's business plan, which includes year-over-year sales and profitability improvements.
- Drive further development and engagement of the Snap-on Value Creation Processes in pursuit of customer connection and innovation around task-specific customer needs and energetic application of RCI across the operation resulting in operating income margin improvement.
- Actively lead cooperation and collaboration between groups that contribute to profit improvements for divisions outside Mr. Arregui's overall span of responsibility.
- Complete successful integration of Commercial Group acquisitions.

After review, the Committee approved a payout of 102% for Mr. Arregui's personal strategic business goals.

#### Mr. Chambers:

- Achieve the Snap-on Tools Group's business plan, which includes year-over-year sales and profitability improvements.
- Increase customer coverage through a greater net van count, while amplifying franchisee capabilities and financial strength, and increase franchisee selling capacity, continuing to match the greater opportunities associated with rising vehicle complexity.
- Actively drive cooperation and collaboration between groups that contribute to profit improvements for divisions outside Mr. Chambers' overall span of responsibility.
- Achieve profit and performance targets at Snap-on Credit.
- Further build upon the strength of the Snap-on Value Creation Processes, including the improvement of customer-focused product design capabilities and RCI, resulting in improvement of operating income margin.
- Efficiently expand the Snap-on Tools Group's production capacity to reach the growing repair market.

After review, the Committee approved a payout of 40% for Mr. Chambers' personal strategic business goals.

Overall payments to the NEOs based on the achievement of consolidated financial results and strategic business goals, ranged from 50.8% to 81.8% of target. See the Summary Compensation Table below for payouts made to our NEOs under the Company's annual incentive plan.

## Long-term Incentive Compensation

We provide long-term incentive compensation to our executive officers and other key employees. We believe stock-based awards help align the financial interests of management with those of our shareholders since the ultimate value of stock-based awards is tied to the value of Snap-on's stock and its associated TSR.

Similar to annual incentive targets, long-term incentive targets are designed to generally fall within reasonable competitive boundaries, with stretch goals built into our incentive plans to achieve pay results above the 50th percentile. However, as indicated above, we do not aim for any particular numerical equivalency and use our judgment to respond to specific circumstances. Additionally, the actual payouts of long-term incentives can vary significantly from target because of the potential variation in performance over the period measured (in the case of long-term performance-based awards) and because of changes in the market price of our stock (in the case of both stock options and stock-based awards). These types of awards recognize financial and personal performance over a longer period of time than base salary and annual incentives. In fiscal 2024, our long-term incentive compensation grants for executive officers were comprised of PSUs, stock options and RSUs.

We emphasize performance-based vehicles because we believe they focus executive officers and key employees on operating and financial performance that is more under their control and which the Committee believes drives shareholder value over the long term. Our long-term compensation design also includes stock options, SARs and RSUs with time-based vesting, which reward employees based upon the appreciation of the market value of our shares and, thus, directly mirror our investors' experience. The aggregate target long-term incentive compensation level of our NEOs for fiscal 2024 was above Market

median. As described below, stretch goals will need to be achieved to recognize the target value of the long-term incentive grants.

In granting long-term incentive awards, we take into account the following subjective and objective factors:

- Each participant's level of responsibility;
- Each participant's contributions to Snap-on's financial results;
- · Retention considerations; and
- The practices of companies in the Market.

The Committee believes that using Company stock for a significant portion of these awards provides executive officers with an additional potential equity stake in the Company and helps further align the interests of the executive officers with those of our shareholders.

Grants of long-term incentives are generally made at the Committee's February meeting, which is held in conjunction with a regularly scheduled Board meeting and after the public release of the prior year's financial results, although the final financial targets may be set after the February meeting, allowing the Committee to consider items from that meeting. Occasionally, grants of long-term incentives are made at other meetings in special cases, such as promotions or new hires.

Prior to making a grant, the Committee considers the potential burn rate (value of awards granted as a percentage of market capitalization), the Company's then-current share price and the volatility of that share price. When determining eligibility and granting awards, the Committee considers market practice, levels of responsibility and the individual's contributions to the Company, as well as, for executive officers, the recommendations of our CEO. In fiscal 2024, in order to develop the grant range guidelines for various personnel grades (including both executive officers and other participants), the Committee reviewed market conditions and practice, as well as the estimated value of each grant determined using the Black-Scholes valuation model for the stock option component.

We estimated that the total amount of the February 2024 equity grants to all participants would result in a 0.3% burn rate (assuming target outcomes for performance-based equity), which fell within the guidelines established by the Committee and below the 50th percentile of our peer group.

See also the Grants of Plan-Based Awards table for further information regarding long-term incentives awarded to each of the NEOs in 2024.

Long-term Incentive Plan Design

The Committee regularly reviews the Company's overall compensation program, including the long-term incentive compensation design. The long-term plan design is comprised of the following:

- PSUs consist of 60% of the annual equity award value for Mr. Pinchuk and 50% for the other NEOs;
- Stock options consist of 20% of the annual equity award for Mr. Pinchuk and 25% for the other NEOs; and
- Time-vesting RSUs, which promote a long-term ownership mentality and further align the interests of our executives with those of our shareholders, as well as provide a retention element, are weighted at 20% for Mr. Pinchuk and 25% for the other NEOs.

The Committee believes that this plan design drives and rewards long-term shareholder value creation, aligns pay with performance, motivates executives, promotes retention and supports management's focus on the Company's business strategies.

Long-term Performance-Based Share Units

In February 2024, the Committee made grants to 49 key employees, including the NEOs, of PSUs that vest depending upon the achievement of operating performance measures over a three-year period. Each PSU is equivalent to one share of our common stock. The Committee believes that the use of these measures serves to focus executive officers and key employees on Company operating and financial performance in order to drive shareholder value over the long term. In addition, providing for the payout of these awards in shares rather than cash is intended to further align the interests of management with those of our shareholders.

The Committee made the final long-term performance plan grant decisions for executive officers and approved the total recommended grant size for other participants in accordance with the equity grant process discussed above. In fiscal 2024, we granted our NEOs a total of 26,184 PSUs (at the target performance level). Individual grants to the NEOs ranged from 2,357 to 15,340 units. In aggregate, the number of PSUs granted to executive officers was between the target and maximum of the guidelines.

Vesting of the PSUs awarded in fiscal 2024 will depend on cumulative performance relative to revenue growth and RONAEBIT goals set for fiscal years 2024 through 2026. These two measures have been consistently used for our prior long-term plans. We use these measures because they are aligned with the Company's growth goals and objectives to increase returns to shareholders. We regularly use RONAEBIT as a measure of return to evaluate performance. As previously noted, the methodology used to calculate RONAEBIT is in line with that used to calculate the Company's WACC. The table below provides examples of vesting at the performance levels under these plans:

Performance Level	Percentage of PSUs Vesting
Threshold (see below for discussion)	25%
Target (for both performance measures)	100%
Maximum (for both performance measures)	200%

We intend that payments at the target level for PSUs, combined with the value of stock options and RSUs (which are discussed below), would provide total long-term compensation within reasonable competitive boundaries of Market Data. In setting the levels of performance required to earn various percentages of long-term PSUs, the Committee considered current levels of RONAEBIT and sales, the current year's plan, the Company's WACC, industry and Gross Domestic Product ("GDP") growth rates, and past performance. In addition, the Committee considered longer range strategic plans establishing expectations for improved performance over the three-year performance period.

In order to achieve target levels of performance, revenue for the fiscal 2024 to 2026 period would need to improve from recent performance and RONAEBIT would need to significantly exceed the Company's WACC. Target level revenue growth was set at the fiscal 2023 revenue level, plus a three-year, 4.5% compounded annual growth rate, which was considered reasonably challenging given the prevailing economic and industry environment at the time the goals were set. Target RONAEBIT was set at a level 60% greater than the Company's WACC, which the Committee believes would result in significant enhancement of shareholder value.

The maximum level of revenue growth was set at the fiscal 2023 revenue level, plus a three-year, 6.0% compound annual growth rate. This was considered an exceptional stretch over target. The maximum RONAEBIT metric was set at a level 150% greater than the Company's WACC, which the Committee also considered an exceptional stretch over target.

The threshold level of revenue growth was set at the fiscal 2023 revenue level, plus a three-year, 3.0% compound annual growth rate. The threshold RONAEBIT metric was set 27% above the Company's WACC. This was considered acceptable given that the Committee believes that any return over the Company's WACC would add shareholder value. A threshold level of payment could be earned by achieving the threshold on both the revenue growth and RONAEBIT metrics. It could also be earned in one of two other ways. If revenues remain at fiscal 2023 levels, RONAEBIT would need to grow to the target level. Alternatively, if RONAEBIT met the Company's WACC, revenues would need to achieve the target level. Realizing at least a 25% threshold payment was considered minimally acceptable because it would require recognizable improvement in one of the measures while maintaining at least current levels, or modest increases, on the other measure.

As part of the long-term performance plans, the Committee considers any acquisition, divestiture or other significant change in business practices that occurs during the period and makes adjustments to performance measures to reflect the financial effects of these events. In addition to the Committee's considerations, the PSU award agreements provide a specific formula related to incorporating acquisitions. In accordance with such formula, PSU performance measures for the 2022 to 2024 plan were adjusted to reflect the acquisitions of Dealer-FX and AutoCrib EMEA.

In February 2025, the Committee approved the outcome of the PSUs granted in fiscal 2022 based on financial performance during fiscal 2022 through 2024. The metrics for those awards and actual performance are set forth in the table below:

Criteria	Threshold	Target	Maximum	Actual					
Sales(1)	\$4,659 million	\$4,866 million	\$5,078 million	\$4,707 million					
RONAEBIT <sup>(2)(3)</sup>	19.0%	36.9%							
	PSUs earned, as a percentage of the Target:								

<sup>(1)</sup> Sales represent fiscal 2024 Net Sales.

RONAEBIT is a three-year average for fiscal 2022, 2023 and 2024, and is calculated as a fraction expressed as a percentage where (i) the numerator is operating income from continuing operations, excluding financial services income, and (ii) the denominator is average net assets employed before interest and taxes, excluding financial services.

<sup>(3)</sup> As described above, there is no payout if the Company does not achieve its WACC.

Actual performance during the period on these metrics was a RONAEBIT of 36.9% and revenues of \$4,707 million; as a result, performance-based share units were earned at 107.8% based on financial performance during the fiscal 2022 to 2024 plan period.

In February 2025, the Committee had discussions relating to targets for the fiscal 2025 to 2027 plan. The Committee continued the same approach as used in fiscal 2024 and the same general financial metrics for these future goals. The Committee believes that the current structure and metrics continue to incent management appropriately and thereby enhance shareholder value.

## Stock Options & SARs

In February 2024, we granted stock options and SARs that vest over a three-year period to 206 employees, including our NEOs. Stock options and SARs have an exercise price equal to the closing price of Snap-on common stock as reported on the NYSE on the grant date and generally vest in three equal annual increments beginning on the first anniversary of the grant date. The Committee considered the total recommended grant size for all participants and reviewed the specific recommendations made by Mr. Pinchuk for grants to the executive officers. After considering the recommendations as compared to outstanding shares and the expected burn rate, the Committee then made the final grant decisions related to the executive officers and also approved the total grant size for all other participants.

We granted our NEOs options to purchase 43,385 shares, consisting of individual grants ranging from 5,463 to 23,710 shares, and Mr. Arregui was granted stock-settled SARs of 5,463 shares. In the aggregate, the number of stock options and stock-settled SARs granted to executive officers was between the target and the maximum of the guidelines. The Committee approved the amounts awarded to each NEO based on their contributions and individual performance.

#### Restricted Stock Units

The Committee also granted RSUs in fiscal 2024 to 49 key employees, including the NEOs, that have a three-year cliff vesting schedule. The Committee's intent in granting these awards is to promote a long-term ownership mentality and further align the interests of our executives with those of our shareholders, as well as provide a retention element for our executive officers.

Consistent with the granting of options, SARs and PSUs discussed above, the Committee made the final RSU grant decisions for executive officers and approved the total recommended grant size for other participants. In fiscal 2024, we granted our NEOs a total of 10,536 RSUs. Individual grants to the NEOs ranged from 1,178 to 5,114 RSUs. In the aggregate, the number of RSUs granted to executive officers was between the target and maximum of the guidelines, again reflecting the factors discussed above.

# **Stock Ownership Guidelines**

The Company's stock ownership guidelines for its top executives are based on a multiple of base salary using a six-month average stock price to value the holdings. Mr. Pinchuk is required to own Company stock with a minimum value equal to six times his base salary and the ownership multiples for our other executive officers range from one to four times base salary, based on an executive's salary grade and level of responsibility. Executives are expected to reach the stock ownership guidelines within a five-year time frame. The Committee has the authority to pay up to 50% of the annual incentive payout in restricted stock if it is determined that an executive is not making reasonable progress toward reaching the guidelines. The Committee reviews progress with respect to the ownership guidelines annually at its August meeting. In August 2024, based on our six-month average stock price, all of our executive officers, including Mr. Pinchuk, had met their stock ownership guidelines.

#### Clawback Policies

As required by SEC rules and NYSE listing standards, the Company's Clawback Policy for Erroneously Awarded Compensation is effective for specified compensation received on or after October 2, 2023. Unless an exception applies, in the event that the Company is required to prepare an accounting restatement due to material noncompliance with financial reporting requirements, including any required accounting restatement to correct an error in previously issued financial statements that is material to the previously issued financial statements, or that would result in a material misstatement if the error were corrected in the current period or left uncorrected in the current period (each, an "Accounting Restatement"), the Company will recover reasonably promptly from each current or former executive officer any compensation that is granted, earned or vested based wholly or in part upon the attainment of a financial reporting measure that exceeds the amount of compensation that otherwise would have been received during the three completed fiscal years immediately preceding the Trigger Date (as defined in the policy) of the Accounting Restatement (the "recovery period") had it been determined based on the relevant restated amounts, and computed without regard to any taxes paid. Any right of recoupment under this policy is in addition to, and not in lieu of, any other remedies or rights of recoupment that may be available to the Company pursuant to the terms of any other similar Company policy, equity award agreement or similar agreement, and any other legal remedies available to the Company;

however, there shall be no duplication of recovery under this policy and any other such recoupment rights or remedies, unless required by applicable law. A copy of the policy is filed as Exhibit 97 to the Company's Annual Report on Form 10-K for the fiscal year ended December 28, 2024.

In addition to the above policy, the Company's Clawback Policy, which applies to its top 24 executives, covers all elements of its incentive compensation program (cash and equity). Pursuant to the policy, the Company has the right to clawback, or recoup, an incentive award (in whole or in part), including annual and long-term incentives, received by an employee in the event that the employee benefited from an incentive award and it is later discovered that: (i) a financial statement error resulted in a restatement or an inaccurate operating metric measurement resulted in an inappropriate incentive award; (ii) the employee engaged in misconduct that caused the financial restatement or inaccurate operating metric measurement; and (iii) a lower payment would have been made to the employee based on the restated financial result/operating metric. The Committee also has the right to recoup any such incentive compensation (in whole or in part) from these executives. The Committee has the sole discretion to determine whether an employee's conduct has or has not met any particular standard of conduct under law or Company policy. The Committee may, in determining appropriate remedial action, take into account penalties or punishments imposed by third parties, such as law enforcement agencies, regulators or other authorities, as well as the Company's other policies. The Committee's ability to determine the appropriate punishment for the wrongdoer is in addition to, and not in replacement of, any remedies or sanctions imposed by such authorities or any other third-party actions.

# **Anti-Hedging and Anti-Pledging Policy**

The Company's Insider Trading Policy explicitly prohibits directors, executive officers and other executive-level employees from engaging in any hedging or monetization transactions involving Company securities designed to reduce or eliminate the investment risk associated with owning such securities, including, but not limited to, zero-cost collars, forward sale contracts and equity swaps. Pledges, including the use of margin accounts, and short sales of the Company's securities are also prohibited.

#### **Retirement and Deferred Benefits**

The Company maintains two types of retirement plans covering its executive officers, a defined benefit pension program and a defined contribution program where eligible employees and executives may receive matching contributions. Benefits are provided through both "qualified" and "non-qualified" plans; the non-qualified plans are designed to "restore" the benefit levels that may be limited by Internal Revenue Service ("IRS") regulations. The Company also maintains a deferred compensation plan that functions as a defined contribution plan.

	Defined B	enefit Program	Defined Contri	bution Program
	Snap-on Incorporated Retirement Plan	Snap-on Incorporated Supplemental Retirement Plan for Officers	Snap-on Incorporated 401(k) Savings Plan	Snap-on Incorporated Deferred Compensation Plan ("Deferred
	("Pension Plan")	("Supplemental Plan")	("401(k) Plan")	Compensation Plan")
Plan Type:	Defined Benefit	Defined Benefit	401(k) Defined	Deferred
	Pension	Pension	Contribution	Compensation
IRS Tax-				
Qualified:	Yes	No	Yes	No
Employee				
Contributions:	No	No	Yes	Yes
Company				
Contributions:	Yes	Yes	Matching	Matching
When paid:	At termination or retirement	At termination or retirement	As elected by the participant	As elected by the participant

The Defined Benefit Program includes the Snap-on Incorporated Retirement Plan (the "Pension Plan") and the Snap-on Incorporated Supplemental Retirement Plan for Officers (the "Supplemental Plan"). The Pension Plan is a defined benefit retirement plan that covers substantially all U.S. salaried employees, with minimum service requirements. The Company maintains separate retirement arrangements for hourly employees. The Pension Plan is a "qualified" retirement plan under the Internal Revenue Code (the "Code") and is, therefore, subject to the Code's limits on covered compensation and benefits

payable. The NEOs also participate in the Supplemental Plan, which is a non-qualified excess benefit and supplemental retirement plan under the Employee Retirement Income Security Act of 1974, as amended ("ERISA").

The Pension Plan serves as a general benefit for salaried employees. The Pension Plan includes an account-based formula and a final average pay times years of service formula. Precise benefits also depend upon the payment alternative chosen by the participant. The Supplemental Plan, commonly referred to as a supplemental executive retirement plan or "SERP," covers approximately 95 active and former executives, including the NEOs based in the U.S. The Supplemental Plan has a final average pay formula and an account-based formula, both of which are based on the final average pay and account-based formulas in the Pension Plan.

The Defined Contribution Program includes the Snap-on Incorporated 401(k) Savings Plan (the "401(k) Plan"), and the Snap-on Incorporated Deferred Compensation Plan (the "Deferred Compensation Plan"). Depending upon the Pension Plan formula applicable to the participant (account-based or final average pay times years of service), the Company matches a portion of employee contributions to the 401(k) Plan. The Deferred Compensation Plan is primarily intended to allow eligible participants to defer base salary and incentive compensation; however, the Company may also make matching contributions, including those to restore 401(k) Plan matching contributions limited by IRS regulations.

Focusing on retention considerations and reflecting our belief that these benefits should be earned over time, employees stepvest in the Company's 401(k) Plan match over a period of four years, and an employee must have three years of continuous employment before becoming vested in account-based benefits under the Defined Benefit Program.

The Committee believes it is appropriate to maintain all four of these plans, taken together, to provide adequate retirement benefits that are comparable to the competitive market and are an additional incentive for the participants to provide for their own retirement.

Mr. Arregui, who is a native of Spain, does not participate in these plans and the Company does not make any contributions to retirement programs on his behalf.

## **Other Benefits**

Our executive officers receive additional benefits also available to other salaried employees. For example, we provide executive officers and other U.S. salaried employees with health insurance (where the employee pays a portion of the premium), vacation pay and sick pay. The Company does not provide its executive officers based in the United States with automobiles or club memberships, nor does it reimburse "social expenses," except to the extent that they are specifically, directly and exclusively used to conduct Company business. There are no other perquisites or similar benefits for executive officers based in the United States that are inconsistent with those of other salaried employees.

The Company offers certain benefits to personnel located in countries outside of the United States consistent with local laws and customs, which for Mr. Arregui include a Company car in his native Spain. Other benefits are also provided by the Company in connection with overseas assignments. For employees on overseas assignments, such as Mr. Arregui, benefits can vary depending on the nature of the assignment, but may include housing and automobile allowances, limited personal travel, tax equalization payments and tax support services. These benefits are intended to mitigate the special challenges of an overseas assignment by keeping our employees economically neutral for the costs associated with living and working outside their home country, with the goal that employees are not financially advantaged or disadvantaged as a result of an overseas assignment and associated taxes.

## Change of Control and Other Employment-related Agreements

Snap-on does not generally enter into employment-related agreements in the United States, including with its executive officers. Although the Committee believes that it is appropriate to have change of control agreements, it is the Committee's view that the Company is better served by maintaining the ability to continuously evaluate the performance of its executive officers without the constraints of specific employment agreements. Snap-on may enter into employment agreements with non-U.S.-based executives where they are customary and/or legally required and the Company occasionally enters into severance or other agreements with individuals that the Company hires from the outside. As noted above, Snap-on has an employment agreement with Mr. Arregui, a Spanish national, which covers the general terms of his employment and provides for severance in case of a termination without cause; the agreement does not guarantee any bonus amount.

The Company maintains change of control agreements with all of its current NEOs, as well as selected other key personnel. In the event of a transaction involving a change of control of the Company, senior executives and key personnel would typically face a great deal of pressure, including uncertainty concerning their own future. Such arrangements help assure their full attention and cooperation in the negotiation process.

The Committee periodically reviews the change of control agreements and believes that the Company's agreements are conservative compared to the Market as evidenced by: the "double trigger" element of the agreements, which narrows the circumstances in which payments might be made; two times multiples for severance and other benefits; a provision for the continuation of health, disability, life and other insurance benefits, pension credit and 401(k) Plan matching for two years; and the lack of a tax gross-up feature. In order to better align payments under the change of control agreements with best practices, the bonus factored into calculations of payments in the case of a change of control is a three-year average of prior bonus payments. The change of control agreements allow for a reduction in payments so as to avoid adverse excise tax consequences to the executive officer.

See "Potential Payments on Change of Control and Other Employment-related Agreements" below for further information about these agreements.

# **Tax Aspects of Executive Compensation**

When evaluating or making changes to the Company's compensation program, we continue to consider any related tax implications and endeavor to make decisions that we believe are in the best interests of the Company and our shareholders.

Under Section 4999 of the Code, a 20% excise tax is imposed upon executive officers who receive "excess" payments upon a change of control of a public corporation to the extent any payments received exceed an amount approximating three times their average annual compensation. The excise tax applies to all payments over one times annual compensation, determined by a five-year average. A company also loses its tax deduction for "excess" payments under Section 280G of the Code. There are no gross-up features in our change of control agreements.

Section 409A of the Code provides a surtax with respect to various features of deferred compensation arrangements of publicly held corporations, mostly for compensation deferred on or after January 1, 2005. Our Defined Contribution and Defined Benefit Programs, and any employment agreements, are designed to help ensure that there are no adverse effects on the Company or executive officers as a result of these provisions; therefore, we do not expect these provisions to have a material tax or financial consequence on the Company.

# Compensation Committee Report

The duties and responsibilities of the Organization and Executive Compensation Committee of the Board of Directors (the "Compensation Committee" or the "Committee") are set forth in a written charter adopted by the Board and can be found on the Company's website at www.snapon.com. The Compensation Committee reviews and reassesses this charter annually and recommends any changes to the Board for approval.

As part of the exercise of its duties, the Compensation Committee has reviewed and discussed the above "Compensation Discussion and Analysis" contained in this Proxy Statement with management. Based upon that review and those discussions, the Compensation Committee recommended to the Board of Directors that the Compensation Discussion and Analysis be incorporated by reference in the Company's 2024 Annual Report on Form 10-K and included in this Proxy Statement.

Karen L. Daniel, Chair W. Dudley Lehman Gregg M. Sherrill

## **Executive Compensation Information**

**Table 3: Summary Compensation Table** 

Name and Principal Position	Year	Salary (\$)	Bonus (\$) <sup>(1)</sup>	Stock Awards (\$) <sup>(2)</sup>	Option Awards (\$) <sup>(2)</sup>	Non-Equity Incentive Plan Compensation (\$) <sup>(3)</sup>	Change in Pension Value and Nonqualified Deferred Compensation Earnings (\$) <sup>(4)</sup>	All Other Compensation (\$) <sup>(5)</sup>	Total (\$)
Nicholas T. Pinchuk	2024	\$1,142,473	_	\$5,502,126	\$1,443,040	\$1,014,859	\$499,568	\$874,796	\$10,476,862
Chairman, President and Chief Executive Officer	2023	1,142,473	_	5,532,076	1,323,023	1,800,681	455,232	321,272	10,574,757
emej Encountre ojjice.	2022	1,142,473	_	4,673,039	1,179,998	1,738,702	486,011	264,437	9,484,660
Aldo J. Pagliari	2024	648,033	_	1,236,862	432,486	319,810	189,640	244,015	3,070,846
Senior Vice President– Finance and Chief Financial	2023	609,837	_	1,340,770	427,484	588,945	169,066	101,369	3,237,471
Officer <sup>(6)</sup>	2022	578,435	_	1,221,548	411,241	553,190	169,117	83,167	3,016,698
Thomas J. Ward	2024	657,294	_	1,236,862	432,486	398,370	792,934	210,909	3,728,855
Senior Vice President and President– Repair Systems &	2023	638,152	_	1,353,980	431,732	650,000	126,469	68,983	3,269,316
Information Group	2022	621,210	_	1,244,831	419,136	606,175	_	46,839	2,938,191
Jesus Arregui Senior Vice President and President– Commercial Group <sup>(7)</sup>	2024	475,517	_	950,915	284,757	290,132	_	443,345	2,444,666
Timothy L. Chambers	2024	530,630	_	950,915	332,490	202,191	116,571	159,213	2,292,010
Senior Vice President and President– Snap-on Tools	2023	510,221	_	995,794	317,482	325,329	118,225	71,521	2,338,572
Group	2022	490,219	_	868,694	292,496	570,003	1,411	55,567	2,278,390

- (1) The "Bonus" column includes only discretionary bonus payments apart from our annual incentive plan. Payments under the annual incentive plan, including payments for achieving personal goals, are set forth in the "Non-Equity Incentive Plan Compensation" column. Since our executive officers' goals are specific and the officers' performance against them is measured, we believe that payments under the annual incentive plan that relate to the achievement of personal strategic business goals are properly reflected in the "Non-Equity Incentive Plan Compensation" column.
- (2) Represents the grant date fair value computed in accordance with ASC 718 of equity awards under the 2011 Plan in each year presented. ASC 718 requires us to recognize compensation expense for stock options and other stock-related awards granted to our employees based on the estimated fair value of the equity instrument at the time of grant. The assumptions used to determine the valuation of the awards are discussed in Note 13 to our Consolidated Financial Statements.

The ultimate value of performance-based equity awards depends on the number of units that vest and the market price of our common stock at vesting. The actual value, if any, that an optionee will realize upon exercise of an option or stock-settled SAR will depend on the excess of the market price of our common stock over the exercise price on the date of exercise, which cannot be forecasted with reasonable accuracy.

Equity awards granted during all fiscal years included in the table above consisted of performance-based share units ("PSUs"), restricted stock units ("RSUs") and stock options (stock-settled stock appreciation rights ("SARs") in the case of Mr. Arregui).

PSUs vest based upon actual performance as compared to pre-defined goals for revenue growth and return on net assets employed before interest and taxes ("RONAEBIT") during the applicable three-year performance period. PSUs are reported in the "Stock Awards" column at the grant date fair value at target; participants can earn twice the number of PSUs granted for performance at maximum.

The value of the PSUs granted in 2024 for performance at maximum would be as follows for the named executive officers (the "NEOs"): Mr. Pinchuk—\$8,252,920; Mr. Pagliari—\$1,648,970; Mr. Ward—\$1,648,970; Mr. Arregui—\$1,268,066; and Mr. Chambers—\$1,268,066. The value of the PSUs granted in 2023 for performance at maximum would be as follows for the executive officers who were NEOs for that fiscal year: Mr. Pinchuk—\$8,297,865; Mr. Pagliari—\$1,787,693; Mr. Ward—\$1,805,141; and Mr. Chambers—\$1,327,559. The value of the PSUs granted in 2022 for performance at maximum would be as follows for the executive officers who were NEOs for that fiscal year: Mr. Pinchuk—\$7,009,664; Mr. Pagliari—\$1,628,589; Mr. Ward—\$1,659,916; and Mr. Chambers—\$1,158,258.

As a result of the Company's performance, the fiscal 2022-2024 PSUs were earned at 107.8% of target, as discussed above in "Compensation Discussion and Analysis—Total Direct Compensation—Cash and Incentive—Long-term Incentive Compensation—Long-term Performance-Based Share Units."

RSUs have a three-year cliff vesting schedule based on continued service and stock options and SARs vest in three annual increments beginning on the first anniversary of the grant date.

See the Grants of Plan-Based Awards table and "Compensation Discussion and Analysis—Total Direct Compensation—Cash and Incentive—Long-term Incentive Compensation" for further discussion regarding the awards granted in fiscal 2024, and the Outstanding Equity Awards at Fiscal Year-End table for information regarding all outstanding awards.

- (3) Amounts shown represent the annual incentive paid under the 2011 Plan. See "Compensation Discussion and Analysis—Total Direct Compensation—Cash and Incentive—Annual Incentives" for further discussion regarding the awards.
- (4) Represents the increase in the actuarial present value of pension benefits between fiscal year-end 2024 and 2023, 2023 and 2022, and 2022 and 2021. For Mr. Ward, the actuarial present value of pension benefits decreased between fiscal year-end 2022 and 2021. Since the change in the actuarial present value of benefits was negative—(\$1,640,515) for fiscal 2022—in accordance with SEC rules and related guidance, the amount reported above for 2022 for Mr. Ward was zero. See the Pension Benefits and Non-qualified Deferred Compensation tables below for further discussion regarding our Pension and Deferred Compensation Plans.
- (5) The amounts listed under the column entitled "All Other Compensation" in the Summary Compensation Table above include Company contributions to the 401(k) Plan and Deferred Compensation Plan, as well as dividend equivalents on vested PSUs and RSUs in the year earned to the extent not reflected in the grant date fair value calculation. In addition, the amounts for Mr. Arregui for 2024 include an automobile allowance and private medical insurance, which are customary in Spain, of \$24,073 and \$1,743, respectively, and those related to his overseas assignment consisting of housing and automobile allowances, including any additional tax liability incurred, of \$114,461 and \$23,263, respectively, and tax equalization payments and tax preparation expenses of \$136,934 and \$9,337, respectively. The amounts included in the "All Other Compensation" column are listed in the following table:

Name	Year	Company Matching Contributions to 401(k) Plan (\$)	Company Matching Contributions to Deferred Compensation Plan (\$)	Dividend Equivalents on Vested Stock Awards (\$)	Other (\$)	Total (\$)
	2024	\$10,350	\$77,945	\$786,501	_	\$874,796
Pinchuk	2023	9,900	76,535	234,837	_	321,272
	2022	9,150	95,815	159,472	_	264,437
	2024	10,350	26,759	206,906	_	244,015
Pagliari	2023	9,900	24,991	66,478	_	101,369
	2022	9,150	28,867	45,150	_	83,167
	2024			210,909	_	210,909
Ward	2023			68,983	_	68,983
	2022			46,839	_	46,839
Arregui	2024	_	_	133,534	\$309,811	443,345
	2024	10,350	15,329	133,534	_	159,213
Chambers	2023	9,900	22,507	39,114	_	71,521
	2022	9,150	24,693	21,724	_	55,567

- (6) The Company sponsors a Non-qualified Deferred Compensation Plan to which participants may defer all or a portion of each of their base salary, stock awards or non-equity incentive plan compensation. See the further discussions in "Compensation Discussion and Analysis—Retirement and Deferred Benefits" and under "Non-qualified Deferred Compensation" below. Of the amounts included in the table above, Mr. Pagliari deferred \$147,236, \$138,298 and \$172,202 of non-equity incentive plan compensation in fiscal 2024, 2023 and 2022, respectively, and \$64,803, \$60,983 and \$57,844 of base salary in fiscal 2024, 2023 and 2022, respectively.
- (7) Mr. Arregui is a named executive officer for the first time based on his fiscal 2024 compensation. In accordance with SEC rules, information for prior fiscal years is not required to be presented.

Table 4: Grants of Plan-Based Awards 2024

			Estimated Future Payouts Under Non-Equity Incentive Plan Awards		Estimate Under Eq			All Other Stock Awards: Number of Shares or	All Other Option Awards: Number of Securities Underlying	Exercise or Base Price of Option	Grant Date Fair Value of Stock and	
Name	Grant Date	Plan Name*	Threshold (\$)	Target (\$)	Maximum (\$)	Threshold (#)	Target (#)	Maximum (#)	Units (#)	Options (#)	Awards (\$/Sh)	Option Awards <sup>(5)</sup>
			_	_	_	3,835	15,340	30,680 <sup>(1)</sup>	_	_	_	\$4,126,460
Pinchuk	2/15/24	Long-term awards	_	_	_	_	_	_	5,114 <sup>(2)</sup>	_	_	1,375,666
			_	_	_	_	_	_		23,710 <sup>(3)</sup>	\$269.00	1,443,040
	2/15/24	Annual incentive(4)	\$385,585	\$1,542,339	\$3,084,678	_	_	_		_	_	_
			_	_	_	766	3,065	6,130 <sup>(1)</sup>	_	_	_	824,485
Pagliari	2/15/24	Long-term awards	_	_	_	_	_	_	1,533(2)	_	_	412,377
			_	_	_	_	_	_		7,106 <sup>(3)</sup>	269.00	432,486
	2/15/24	Annual incentive(4)	121,508	486,033	972,066	_	_	_		_	_	_
			_	_	_	766	3,065	6,130 <sup>(1)</sup>	_	_	_	824,485
Ward	2/15/24	Long-term awards	_	_	_	_	_	_	1,533 <sup>(2)</sup>	_	_	412,377
			_	_	_	_	_	_		7,106 <sup>(3)</sup>	269.00	432,486
	2/15/24	Annual incentive <sup>(4)</sup>	123,258	493,032	986,064	_	_	_		_	_	_
			_	_	_	589	2,357	4,714 <sup>(1)</sup>	_	_	_	634,033
Arregui	2/15/24	Long-term awards	_	_	_	_	_	_	1,178 <sup>(2)</sup>	_	_	316,882
			_	_	_	_		_	_	5,463 <sup>(3)</sup>	269.00	284,757
	2/15/24	Annual incentive <sup>(4)</sup>	88,671	354,684	709,368	_		_		_		
			_	_	_	589	2,357	4,714 <sup>(1)</sup>	_	_	_	634,033
Chambers	2/15/24	Long-term awards	_	_	_	_	_	_	1,178 <sup>(2)</sup>		_	316,882
		40	_	_	_	_		_		5,463 <sup>(3)</sup>	269.00	332,490
	2/15/24	Annual incentive <sup>(4)</sup>	99,504	398,015	796,030	_	_	_	_	_	_	_

<sup>\*</sup> All awards were made pursuant to the 2011 Plan.

- (2) Consists of RSUs awarded in fiscal 2024. The RSUs have a three-year cliff vesting schedule based on continued service. See "Compensation Discussion and Analysis—Total Direct Compensation—Cash and Incentive—Long-term Incentive Compensation—Restricted Stock Units" for more information.
- (3) The options, and stock-settled SARs in the case of Mr. Arregui, were granted at the regularly scheduled February 15, 2024, meeting of the Organization and Executive Compensation Committee (the "Compensation Committee" or the "Committee") and have an exercise price equal to the closing price of Snap-on stock as reported on the NYSE on the date of grant (\$269.00). The awards vest in three annual increments beginning on the first anniversary of the grant date. See "Compensation Discussion and Analysis—Total Direct Compensation—Cash and Incentive—Long-term Incentive Compensation—Stock Options and SARs" for further information regarding the awards.
- (4) Amounts represent the annual incentive opportunity available. Payouts are dependent on performance as compared to predefined goals. The targets relate to quantifiable consolidated Company financial performance—operating income and return on net assets. In addition, a portion of the annual incentive is based on the attainment of personal strategic business goals. Payments related to the total Company financial measures can increase from 25% of the target amount if a threshold level of performance has been reached to 200% of the target amount if a maximum level of performance has been achieved and are adjusted proportionately and interpolated between performance levels. Achievement of the personal strategic business goals can range from zero percent to 200% based on personal attainment of those goals. See "Compensation Discussion and Analysis—Total Direct Compensation—Cash and Incentive—Annual Incentives" for further discussion regarding the awards.
- (5) For equity awards, this amount represents the grant date fair value calculated in accordance with ASC 718. See Note 13 to our Consolidated Financial Statements.

The Company sponsors a Non-qualified Deferred Compensation Plan to which participants may defer all or a portion of each of their base salary, non-equity incentive plan compensation and/or stock awards.

<sup>(1)</sup> The awards relate to grants of PSUs with a three-year performance period. See "Compensation Discussion and Analysis—Total Direct Compensation—Cash and Incentive—Long-term Incentive Compensation—Long-term Performance-Based Share Units" for further discussion regarding the awards.

Table 5: Outstanding Equity Awards at Fiscal Year-End December 28, 2024

		Option Awards				Sto	ock Awards	
Name	Number of Securities Underlying Unexercised Options (#) Exercisable <sup>(1)</sup>	Number of Securities Underlying Unexercised Options (#) Unexercisable <sup>(1)</sup>	Option Exercise Price (\$)(1)	Option Expiration Date <sup>(1)</sup>	Number of Shares or Units of Stock That Have Not Vested (#) <sup>(2)</sup>	Market Value of Shares or Units of Stock That Have Not Vested (\$) <sup>(3)</sup>	Equity Incentive Plan Awards: Number of Unearned Shares, Units or Other Rights That Have Not Vested (#)	Equity Incentive Plan Awards: Market or Payout Value of Unearned Shares, Units or Other Rights That Have Not Vested (\$)(3)
Pinchuk	135,000		\$138.03	2/11/2026				
	135,000		168.70	2/9/2027				
	92,288		161.18	2/15/2028				
	83,059		155.92	2/14/2029				
	83,059		155.34	2/13/2030				
	40,687		189.89	2/11/2031				
	21,524	10,762	211.67	2/10/2032				
	8,099	16,196	249.26	2/9/2033				
		23,710	269.00	2/15/2034				
							17,850	\$6,132,368
							16,645	5,718,390
							15,340	5,270,057
					5,519	\$1,896,052		
					5,549	1,906,359		
	25.000		120.02	0/44/0006	5,114	1,756,915		
Pagliari	35,000		138.03	2/11/2026				
	36,000		168.70	2/9/2027				
	26,052		161.18	2/15/2028				
	23,500		155.92	2/14/2029				
	23,500		155.34 189.89	2/13/2030 2/11/2031				
	14,986	3,751	211.67	2/11/2031				
	7,501 2,617	5,233	249.26	2/9/2033				
	2,017	7,106	269.00	2/9/2033				
		7,100	209.00	2/13/2034			4,147	1,424,702
							3,586	1,231,970
							3,065	1,052,981
					1,924	660,990	3,002	1,032,701
					1,793	615,985		
					1,533	526,662		
Ward		3,823	211.67	2/10/2032	-,,-	,		
	2,643	5,285	249.26	2/9/2033				
	,	7,106	269.00	2/15/2034				
		,						
							4,227	1,452,186
							3,621	1,243,995
							3,065	1,052,981
					1,960	673,358		
					1,811	622,169		
					1,533	526,662		

		Option Awards				Sto	ock Awards	
Name	Number of Securities Underlying Unexercised Options (#) Exercisable <sup>(1)</sup>	Number of Securities Underlying Unexercised Options (#) Unexercisable <sup>(1)</sup>	Option Exercise Price (\$)(1)	Option Expiration Date <sup>(1)</sup>	Number of Shares or Units of Stock That Have Not Vested (#) <sup>(2)</sup>	Market Value of Shares or Units of Stock That Have Not Vested (\$) <sup>(3)</sup>	Equity Incentive Plan Awards: Number of Unearned Shares, Units or Other Rights That Have Not Vested (#)	Equity Incentive Plan Awards: Market or Payout Value of Unearned Shares, Units or Other Rights That Have Not Vested (\$)(3)
Arregui	6,500	()	\$138.03	2/11/2026				
	7,500		168.70	2/9/2027				
	5,674		161.18	2/15/2028				
	12,000		155.92	2/14/2029				
	13,500		155.34	2/13/2030				
	9,672		189.89	2/11/2031				
	5,335	2,668	211.67	2/10/2032				
	1,944	3,886	249.26	2/9/2033				
		5,463	269.00	2/15/2034				
							2,949	\$1,013,129
							2,663	914,874
							2,357	809,747
					1,368	\$469,976		
					1,332	457,609		
					1,178	404,702		
Chambers	8,000		138.03	2/11/2026				
	9,500		168.70	2/9/2027				
	7,594		161.18	2/15/2028				
	12,000		155.92	2/14/2029				
	13,500		155.34	2/13/2030				
	9,672		189.89	2/11/2031				
	5,335	2,668	211.67	2/10/2032				
	1,944	3,886	249.26	2/9/2033				
		5,463	269.00	2/15/2034				
							2,949	1,013,129
							2,663	914,874
							2,357	809,747
					1,368	469,976		
					1,332	457,609		
					1,178	404,702		

<sup>(1)</sup> Stock options, or stock-settled SARs in the case of Mr. Arregui, granted under the 2011 Plan. Options and SARs have an exercise price equal to the value of our common stock on the grant date, vest in three annual increments beginning on the first anniversary following grant and expire 10 years from the relevant grant date.

<sup>(2)</sup> Consists of RSUs awarded under the 2011 Plan in fiscal 2022, 2023 and 2024. The RSUs have a three-year cliff vesting schedule. The RSUs granted in fiscal 2022 vest on February 10, 2025, the RSUs granted in fiscal 2023 vest on February 9, 2026, and the RSUs granted in fiscal 2024 vest on February 15, 2027, subject to continued service. See "Compensation Discussion and Analysis—Total Direct Compensation—Cash and Incentive—Long-term Incentive Compensation—Restricted Stock Units" and the Grants of Plan-Based Awards table for more information.

<sup>(3)</sup> Based on the \$343.55 per share closing price of our common stock on December 27, 2024, the last trading day of fiscal 2024.

<sup>(4)</sup> Consists of PSUs awarded under the 2011 Plan. Vesting of the PSUs is dependent upon cumulative performance relative to revenue growth and RONAEBIT over the relevant three-year performance period. See "Compensation Discussion and Analysis—Total Direct Compensation—Cash and Incentive—Long-term Incentive Compensation—Long-term Performance-Based Share Units" for additional information regarding awards.

On February 13, 2025, the Compensation Committee and Board of Directors reviewed the Company's actual performance during the three-year performance period that concluded at the end of fiscal 2024 and approved a vesting percentage of 107.8% of target for the PSUs granted in fiscal 2022; the amounts reported above reflect this performance.

As of the end of fiscal 2024, performance for the PSUs granted in fiscal 2023 was between the threshold and target levels; therefore, the value of the award is shown at the target grant number. Actual performance will be reviewed by the Committee and the Board of Directors at their meetings in the first quarter of 2026.

As of the end of fiscal 2024, performance for the PSUs granted in fiscal 2024 was between the threshold and target levels; therefore, the value of the award is shown at the target grant number. Actual performance will be reviewed by the Committee and the Board of Directors at their meetings in the first quarter of 2027.

Table 6: Option Exercises and Stock Vested 2024

	Option Av	vards	Stock Awards			
Name	Number of Shares Acquired on Exercise (#)	Value Realized on Exercise (\$) <sup>(1)</sup>	Number of Shares Acquired on Vesting (#) <sup>(2)</sup>	Value Realized on Vesting (\$) <sup>(2)</sup>		
Pinchuk	130,000	\$19,509,377	44,410	\$11,904,610		
Pagliari	34,000	5,157,857	11,683	3,127,373		
Ward	12,737	1,658,928	11,909	3,187,878		
Arregui	5,500	694,430	7,540	2,018,352		
Chambers			7,540	2,018,352		

<sup>(1)</sup> Based on the difference between the exercise price and the sale price on the date of exercise with the exception of shares that were held upon the exercise of options; in such case, the value realized on exercise is based on the difference between the exercise price and the average of the high and low trading prices of our stock on the NYSE on the date of exercise. For Mr. Arregui, this amount represents the difference between the fair market value of shares of Company stock at the time of exercise of stock-settled SARs and the exercise price of such awards.

#### **Defined Benefit Plans**

#### **Snap-on Incorporated Retirement Plan**

The Snap-on Incorporated Retirement Plan (the "Pension Plan") is a defined benefit retirement plan that covers substantially all U.S. salaried employees, with minimum service requirements. The Pension Plan is a "qualified" retirement plan under the Internal Revenue Code (the "Code") and is therefore subject to the Code's limits on eligible compensation and benefits payable. Benefits are determined using either final average earnings and years of credited service or an account-based formula for all salaried employees hired since 2001. We do not make any specific contributions for the NEOs. The table below shows the number of years of credited service, the present value of accumulated benefits and the payments made during the last fiscal year under the Pension Plan and Snap-on Incorporated Supplemental Retirement Plan for Officers (the "Supplemental Plan"). See below for a discussion of the Supplemental Plan. The assumptions used to determine the present value of the accumulated benefit are discussed in Note 11 to our Consolidated Financial Statements.

There are not any provisions in the plans providing for the granting of additional years of credited service beyond an employee's working career, including the NEOs. There are provisions in the change of control agreements, which are described below, that indicate that two additional years of service may be granted for covered executives.

## Supplemental Retirement Plan

Approximately 95 active and former executives, including the NEOs based in the U.S., participate in the Supplemental Plan. The Supplemental Plan is a non-qualified excess benefit and supplemental retirement plan under the Employee Retirement Income Security Act of 1974, as amended ("ERISA"); it provides benefits that would be payable to participants under the Pension Plan except for the limitations provided for qualified plans under the Code. The Supplemental Plan has a final average pay formula and an account-based formula, both of which are based on the final average pay and account-based formulas in the

<sup>(2)</sup> The RSUs granted in fiscal 2021 vested on February 11, 2024, based on continued employment during the restricted period. In addition, the 2021 long-term incentive program had a three-year performance period that concluded at the end of fiscal 2023. On February 15, 2024, the Compensation Committee and Board of Directors reviewed actual performance during fiscal 2021-2023 and determined that approximately 200.0% of the PSUs were earned and vested for each executive officer. The value realized on vesting is based on the closing price of our stock on the NYSE on the vesting dates for these awards.

Pension Plan. Under the Supplemental Plan, each participant will receive the difference, if any, between the full amount of retirement income due under the Supplemental Plan formula that applies to the participant and the amount of retirement income payable to the participant under the Pension Plan formula when applicable IRS limitations are applied. The Supplemental Plan also includes deferred compensation as eligible pay for pension purposes. Qualified retirement plan compensation limits per participant were \$345,000 per annum for 2024, \$330,000 for 2023, and \$305,000 for 2022 under Section 401(a)(17) of the Code.

**Table 7: Pension Benefits** 

Name	Plan Name	Number of Years Credited Service (#)*	Present Value of Accumulated Benefit (\$)**	Payments During Last Fiscal Year (\$)
Pinchuk	Snap-on Incorporated Retirement Plan <sup>(1)</sup>	22.5	\$722,736	_
	Supplemental Retirement Plan <sup>(1)</sup>	22.5	4,348,179	_
Pagliari	Snap-on Incorporated Retirement Plan <sup>(1)</sup>	22.1	588,561	_
	Supplemental Retirement Plan <sup>(1)</sup>	22.1	1,069,732	_
Ward	Snap-on Incorporated Retirement Plan <sup>(2)(3)</sup>	35.0	2,005,349	_
	Supplemental Retirement Plan <sup>(2)(3)</sup>	35.0	5,299,114	_
Arregui***	Snap-on Incorporated Retirement Plan	_	_	_
	Snap-on Incorporated Retirement Plan	_	_	_
Chambers	Snap-on Incorporated Retirement Plan <sup>(1)</sup>	21.0	433,086	_
	Supplemental Retirement Plan <sup>(1)</sup>	21.0	405,503	_

<sup>\*</sup> Mr. Ward's credited service also includes service years from participating in a pension plan that was merged into the Pension Plan.

- (1) The defined benefit is determined using an account-based cash balance plan formula with pay credits ranging from 3% to 10% based on years of credited service and age. Interest is credited annually based on the five-year Treasury rate as calculated in November of the preceding year, with a minimum interest rate of 3.75%. The values shown are the present value of the account balances that would be available upon termination of employment. There are no subsidized optional forms of payment. The Pension Plan is a tax-qualified retirement plan. The Supplemental Plan is a non-qualified excess benefit and supplemental retirement plan providing benefits using the same formulas as in the Pension Plan, but without regard to IRS-imposed limits.
- (2) The total pension benefit is determined as described in footnote 3 below except that the Supplemental Plan benefit is offset by the benefit payable from the Pension Plan. Benefits from the Pension Plan are as calculated in footnote 3 below for service since August 5, 1996. For service prior to August 5, 1996, benefits are calculated according to the following formula:

[(2% x Final Average Pay x Projected Service) - (2.4% of Social Security benefit x Projected Service)]

multiplied by

(Current Service divided by Projected Service)

<sup>\*\*</sup> At December 28, 2024.

<sup>\*\*\*</sup> Mr. Arregui, who is a native of Spain, does not participate in any Snap-on Defined Benefit Plans.

Early retirement on the latter calculation is age 50 with 10 years of service.

- "Final Average Pay" is an individual's average annual earnings during the last three completed consecutive calendar years of employment and generally includes only base salary and commissions paid in a given year.
- "Projected Service" means the total number of years a participant could have been eligible to earn a pension benefit if he/she participated in the plan until age 65.
- "Current Service" means the total number of years a participant actually earned a pension benefit.
- (3) The total defined benefit is determined using the final average pay formula under the Pension Plan and provides, at the normal retirement age of 65, that retirement benefits will be calculated using the following benefit formula:

[1.2% x Final Average Pay x Years of Credited Service]

plus

[0.45% x {Final Average Pay minus Social Security Covered Compensation} x Years of Credited Service]

- "Final Average Pay" is an individual's average annual earnings during the five highest completed consecutive calendar years of employment and generally includes base salary, commission and bonus amounts paid in a given year.
- "Social Security Covered Compensation" is a 35-year average of the Social Security Maximum Taxable Wage Base (according to federal regulations) for each calendar year to social security retirement age.
- "Years of Credited Service" is the number of years and fractional number of years of continuous employment up to 35 years.

The Normal Form of Benefit (as defined in the Pension Plan) for benefits earned through 2012, is a 50% joint and survivor benefit with five years certain, which is unreduced since Mr. Ward has attained age 60. For benefits earned after 2012, the Normal Form of Benefit is a 50% joint and survivor annuity, which is also unreduced since Mr. Ward has attained age 65.

# Non-qualified Deferred Compensation

The Snap-on Incorporated Deferred Compensation Plan (the "Deferred Compensation Plan") is primarily intended to allow eligible participants to defer base salary and incentive compensation; however, the Company may also make matching contributions, including those to restore 401(k) Plan matching contributions otherwise limited by IRS regulations. Approximately 60 active and retired executives, including the NEOs, are eligible to participate in the Deferred Compensation Plan.

The Deferred Compensation Plan is a non-qualified excess benefit and supplemental retirement plan as defined by Sections 3(36) and 201(2) of ERISA. Participants are allowed to defer amounts into a cash fund or into a Snap-on common stock fund. Participants are allowed to take a distribution of deferrals and matching contributions following a participant's termination of employment or retirement or to schedule a specific deferral period. Information for each of the NEOs is set forth below relating to the Deferred Compensation Plan.

The Deferred Compensation Plan complies with the requirements of Section 409A of the Code.

**Table 8: Non-qualified Deferred Compensation** 

Name	Executive Contributions in Last Fiscal Year (\$) <sup>(1)</sup>	Registrant Contributions in Last Fiscal Year (\$) <sup>(1)</sup>	Aggregate Earnings in Last Fiscal Year (\$)	Aggregate Withdrawals/ Distributions (\$) <sup>(2)</sup>	Aggregate Balance at Last Fiscal Year End (\$) <sup>(3)</sup>
Pinchuk		\$77,945	\$1,728,852		\$13,598,331
Pagliari	\$212,039	26,759	81,269	\$59,670	1,686,076
Ward			10,892		215,271
Arregui <sup>(4)</sup>					
Chambers		15,329	8,431		181,738

<sup>(1)</sup> Amounts reported as Executive Contributions are discussed in footnote 6 to the Summary Compensation Table and amounts reported as Registrant Contributions are reported in the "All Other Compensation" column of the Summary Compensation Table.

- (2) These amounts were deferred in prior years. Mr. Pagliari's distribution was paid according to a scheduled deferral election.
- (3) Of the amounts reported in the "Aggregate Balance at Last Fiscal Year End" column, the following amounts were previously reported in the Summary Compensation Tables in the Company's Proxy Statements for its prior Annual Meetings of Shareholders: Mr. Pinchuk—\$3,254,516; Mr. Pagliari—\$1,439,066; Mr. Ward—\$81,623; and Mr. Chambers—\$78,376.
- (4) Mr. Arregui is not eligible to participate in the Deferred Compensation Plan.

# Potential Payments on Change of Control and Other Employment-related Agreements

We have change of control agreements with the NEOs to provide continued compensation and benefits in the event of a "change of control," which is defined in the agreements to include a merger or similar transaction involving the Company, a third party becoming a 25% or greater shareholder of the Company, a covered removal of directors on the Company's Board or a liquidation of the Company. The agreements are for one-year terms and are automatically extended each year for another one-year term unless notice is given. The agreements provide that if there is a change of control, then the terms will continue for 24 months.

The circumstances under which benefits are payable pursuant to the agreements generally are a change of control plus one of the following: the termination of the executive officer without cause by the Company or by the officer for other defined reasons within two years after a change of control; or the termination of the executive officer's employment by the Company without cause in anticipation of a change of control.

Benefits under the change of control agreements include:

- A lump sum payment equal to two times the sum of: (i) the executive officer's base salary prior to termination; and (ii) an amount equal to the average of the individual's bonus or incentive compensation paid or payable for the three full fiscal years prior to the year in which the change of control of the Company occurs;
- All annual bonus or incentive awards that were earned but not yet paid are to be paid, and all annual bonus or incentive awards that were not yet earned are deemed to have been earned pro rata, as if the performance goals were attained as of the effective date of the change of control, based on the executive officer's target award opportunity for the fiscal year multiplied by the percentage of the fiscal year elapsed as of the date of the change of control;
- Continuation of health, disability, life and other insurance benefits for two years;
- Two years' credit for service for the purposes of any pension benefit plan in which the executive officer participated;
- 401(k) Plan matching payments will be given for two years;
- Payment of any accrued but unpaid compensation; and
- A reduction in payments in certain circumstances so as to avoid adverse excise tax consequences to the executive officer.

Such benefits under the agreements are payable regardless of the former officer seeking or obtaining employment following termination, provided that the level of any health, disability, life or other insurance benefits are to be reduced if the executive officer obtains other employment.

Under the 2011 Plan, accelerated vesting will be provided for certain awards only if there is a termination of employment following a change of control, except to the extent the Committee provides a result more favorable to holders of awards (in such a situation, the Committee would provide the rationale for its decision).

The following table sets forth the estimated current value of benefits that could be paid to our NEOs upon a change of control under the individual change of control agreements. These amounts are estimates only and do not necessarily reflect the actual amounts that would be paid to the NEOs, which would only be known at the time that they become eligible for payment and would only be payable if a change of control were to occur.

**Table 9: Potential Payments on Change of Control** 

Name	Severance Amount <sup>(1)</sup>	Pension Enhancement <sup>(2)</sup>	Early Vesting of Stock Options & SARs <sup>(3)</sup>	Early Vesting of Stock Awards <sup>(4)</sup>	Other <sup>(5)</sup>	Estimated Tax Gross Up <sup>(6)</sup>	Total
Pinchuk	\$5,321,109	\$1,033,370	\$4,713,994	\$26,477,332	\$48,144	_	\$37,593,949
Pagliari	2,290,465	407,997	1,517,854	5,901,162	46,573	_	10,164,051
Ward	2,428,010	55,784	1,532,251	5,932,665	48,648	_	9,997,358
Arregui	1,747,756		1,125,534	4,453,180	3,486	_	7,329,956
Chambers	1,799,789	282,817	1,125,534	4,453,180	49,824	_	7,711,144

- (1) This amount represents two times the sum of the executive officer's base salary immediately prior to the termination of employment and an amount equal to the average of the individual's bonus or incentive compensation paid or payable for the three full fiscal years prior to the year in which the change of control of the Company occurs, as specified by the change of control agreements. These amounts are based on the base salary in effect on December 28, 2024, and the average annual incentive compensation paid for the last three fiscal years as reported in the "Non-Equity Incentive Plan Compensation" column of the Summary Compensation Table.
- (2) This amount represents the present value of an additional two years of service under the Pension Plans and an additional two years of 401(k) Plan matching payments, as specified by the change of control agreements. These amounts are based on the calculation included in the footnotes to the Pension Benefits table.
- (3) Accelerated vesting would only occur for outstanding unvested stock options or stock-settled SARs granted under the 2011 Plan if there was a termination of employment following a change of control. The amounts shown represent the value of such unvested stock options or SARs based on the \$343.55 per share closing price of our common stock on December 27, 2024, the last trading day of the recently completed fiscal year.
- (4) These amounts represent the value of the unvested PSUs and RSUs (as well as related dividend equivalents) held by the executive officer, which would become vested only if there was a termination of employment following a change of control, based on the fiscal year-end closing price of our common stock.
- (5) These amounts include payments for two years of life insurance and medical and dental benefits, as specified by the change of control agreements. Mr. Arregui does not receive Snap-on provided life insurance coverage.
- (6) The agreements do not provide a tax gross up; however, they do allow for a reduction in payments in certain circumstances so as to avoid adverse excise tax consequences to the executive officer.

In addition to the agreements discussed in this section, the NEOs, excluding Mr. Arregui, also participate in, and will be entitled to payments under, the various retirement and deferred compensation plans discussed above under "Defined Benefit Plans" and "Non-qualified Deferred Compensation."

As disclosed above, the Company has an employment agreement with Mr. Arregui, who is a Spanish national, which is consistent with local law and customs. The employment agreement provides for the general terms of Mr. Arregui's employment. The Company agrees to pay Mr. Arregui salary and benefits in accordance with the Company's practices and policies. Pursuant to the employment agreement, if Mr. Arregui were to be terminated without cause, he would be entitled to a severance payment equal to three and one half times his base salary, which, had a termination occurred on the last day of fiscal 2024, would have amounted to \$1,665,695.

#### PAY RATIO DISCLOSURE

In accordance with Item 402(u) of Regulation S-K, the Company is providing the following information for fiscal 2024:

- Median of annual compensation of all employees excluding the CEO \$60,771
- Annual total compensation of the CEO \$10,476,862
- Ratio of CEO annual total compensation to median employee compensation 172:1

In order to determine the median employee from a compensation perspective, the Company collected cash compensation (wages, overtime and cash bonuses) paid year-to-date during the 2024 calendar year for all active employees worldwide as of October 31, 2024 (the "determination date"). The Company changed the determination date to October 31 from year end for administrative purposes. For those employees compensated in foreign currencies, exchange rates were used to convert their compensation into U.S. dollars. The Company determined that its median employee from a compensation perspective serves in a sales support role in the United States. To determine the ratio disclosed above, the Company calculated the median employee's compensation for fiscal 2024 in accordance with the rules applicable to the compensation elements included in the Summary Compensation Table and compared such compensation to the compensation of our CEO, as reported in the Summary Compensation Table.

#### PAY VERSUS PERFORMANCE

In accordance with Item 402(v) of Regulation S-K, the Company is providing the following information:

			Average Summary Compensatio n Table Total	Average Compensation Actually Paid	Value of Initial Fixed \$100 Investment Based On:				
Year	Summary Compensation Table Total for PEO <sup>(1)</sup>	Compensation Actually Paid to PEO <sup>(2)(3)(4)</sup>	for non-PEO Named Executive Officers <sup>(1)</sup>	to non-PEO Named Executive Officers <sup>(2)(3)(4)</sup>	Total Shareholder Return <sup>(5)</sup>	Peer Group Total Shareholder Return <sup>(5)</sup>	Net Income <sup>(6)</sup>	Operating Income <sup>(6)</sup>	RONAEBIT <sup>(7)</sup>
2024	\$10,476,862	\$10,450,116	\$2,884,094	\$2,819,787	\$228.34	\$176.44	\$1,043.9	\$1,074.0	37.2%
2023	10,574,757	21,236,348	2,880,969	5,248,302	189.28	150.20	1,011.1	1,047.6	37.6%
2022	9,484,660	12,577,620	2,687,596	3,520,186	145.95	127.15	911.7	954.7	35.5%
2021	9,872,846	17,335,075	2,809,457	4,597,000	134.00	134.52	820.5	852.9	35.5%
2020	7,933,529	3,713,918	2,398,651	1,274,781	104.01	111.06	627.0	630.9	27.8%

(1) Information for the principal executive officer ("PEO") for all years presented relates to Nicholas T. Pinchuk, Chairman, President and Chief Executive Officer.

Information for the non-PEO Named Executive Officers for fiscal 2024 relates to:

- Aldo J. Pagliari Senior Vice President–Finance and Chief Financial Officer
- Thomas J. Ward Senior Vice President and President–Repair Systems and Information Group
- Jesus Arregui Senior Vice President and President–Commercial Group
- Timothy L. Chambers Senior Vice President and President–Snap-on Tools Group

Information for the non-PEO Named Executive Officers for fiscal 2020 through fiscal 2023 relates to:

- Aldo J. Pagliari Senior Vice President–Finance and Chief Financial Officer
- Thomas J. Ward Senior Vice President and President–Repair Systems and Information Group
- Timothy L. Chambers Senior Vice President and President–Snap-on Tools Group
- Anup R. Banerjee Former Senior Vice President–Human Resources and Chief Development Officer
- (2) The dollar amounts reported in the "Compensation Actually Paid to PEO" and "Average Compensation Actually Paid to non-PEO Named Executive Officers" columns represent the amount of "compensation actually paid" to these executive officers as computed in accordance with Item 402(v) of Regulation S-K. The dollar amounts do not reflect the actual amount of compensation earned by or paid to these individuals during the applicable year.

Fair value or change in fair value, as applicable, of equity awards in the "Compensation Actually Paid" columns for the PEO and non-PEO NEOs was determined by reference to: (i) for stock options and SARs, a Black-Scholes value as of the relevant measurement date; (ii) for outstanding RSU awards since 2021, the closing price on the applicable year-end dates

- or, in the case of vesting dates, the actual vesting price; and (iii) for the 2020 RSUs and all PSUs, the same valuation methodology as RSU awards discussed above except that year-end values are multiplied by the probability of achievement as of each such date.
- (3) For the portion of compensation included in the "Compensation Actually Paid" columns that is based on the year-end stock price, \$343.55 was used for fiscal 2024. For PSUs that vested during the fiscal year, the values are based on the closing stock price on the vesting date, which was \$269.00 in fiscal 2024. For further information regarding the valuation of equity awards, see Note 13 to our Consolidated Financial Statements, and for information regarding the stock prices used to value equity awards in the rows corresponding to 2020 to 2023, see "Pay Versus Performance" in the Company's Proxy Statements for its 2024 and 2023 Annual Meetings of Shareholders.
- (4) The amounts reported in these columns for 2024 reflect the following adjustments from total compensation as reported in the Summary Compensation Table (the "SCT"):

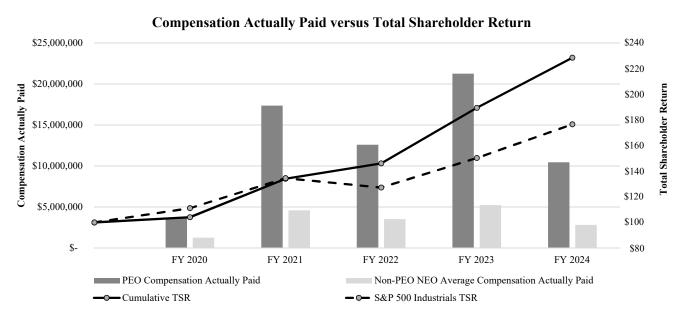
	PEO	Average Non-PEO
Total Compensation Reported in 2024 SCT	\$10,476,862	\$2,884,094
Less: Value of Option Awards reported in SCT	(1,443,040)	(370,555)
Less: Value of Stock Awards reported in SCT	(5,502,126)	(1,093,889)
Less: Change in Pension Value in SCT	(499,568)	(274,786)
Less: Fair value of awards granted in prior fiscal years that failed to vest	_	_
Plus: Year-end value of awards granted in the fiscal year that are unvested and outstanding	7,026,972	1,397,046
Plus: Change in fair value of prior year awards that are unvested and outstanding	(1,179,351)	(187,135)
Plus: Change in fair value of prior year awards that vested in the fiscal year	(922,774)	(204,516)
Plus: Year-end value of options granted in fiscal year that are unvested and outstanding	2,009,380	514,464
Plus: Change in fair value of prior year options that are unvested and outstanding	610,752	166,606
Plus: Change in fair value of prior year options that vested in the fiscal year	(126,991)	(39,834)
Plus: Dividends paid on unvested awards	_	
Plus: Pension service cost in the fiscal year	_	28,292
Actual Compensation Paid for Fiscal Year 2024	\$10,450,116	\$2,819,787

Pension service cost was calculated using the same methodology as used for the Company's Consolidated Financial Statements, which is discussed in Note 11 to our Consolidated Financial Statements.

For information regarding adjustments from total compensation as reported in the SCT for 2020 to 2023, see "Pay Versus Performance" in the Company's Proxy Statements for its 2024 and 2023 Annual Meetings of Shareholders.

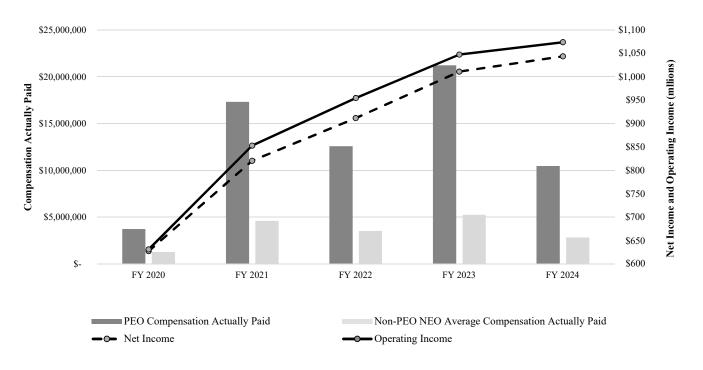
- (5) The share prices illustrate the cumulative total shareholder return ("TSR") each year of Snap-on common stock and of the S&P 500 Industrials Index since December 31, 2019, of a \$100 investment, assuming that dividends were reinvested quarterly.
- (6) Net income and Operating income are reported in millions. Operating income represents income from continuing operations, excluding financial services income and the effect of foreign currency translation.
- (7) Return on net assets employed before interest and taxes ("RONAEBIT") is calculated using a thirteen-month average and represents return on net assets employed before interest and taxes, excluding financial services and the effect of foreign currency translation. This methodology is consistent with that employed to calculate a company's weighted average cost of capital.

In accordance with our pay-for-performance philosophy, we place a significant amount of each executive officer's pay at risk so that the officer is rewarded for achieving Snap-on's long-term and short-term strategic business goals, taking into consideration both internal business and external shareholder perspectives. Our executive compensation philosophy drives programs structured to pay for operating and individual performance, and our pay program is aligned with our key long-term and short-term strategic business objectives. The graph below illustrates the relationship between the compensation actually paid to the Company's CEO (referred to in the graphs below as the PEO) and the average of the compensation actually paid to the other NEOs, and the TSR of Snap-on common stock and the S&P 500 Industrials Index for the indicated fiscal years:

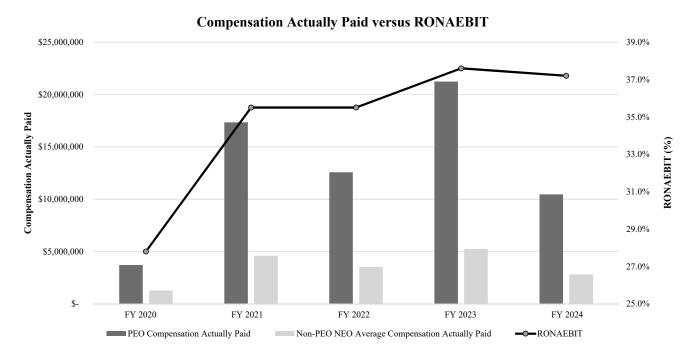


The graph below illustrates the relationship between the compensation actually paid to the Company's CEO and the average of the other NEOs and the Company's net income and operating income for the indicated fiscal years:

# Compensation Actually Paid versus Net Income and Operating Income



The graph below illustrates the relationship between the compensation actually paid to the Company's CEO and the average of the other NEOs and the Company's RONAEBIT for the indicated fiscal years:



The table below includes the metrics that the Company believes are the most important financial performance measures used to link compensation actually paid to Company performance for the most recently completed fiscal year:

Financial Performance Measure	Description			
Operating income	Metric in annual incentive plan			
RONAEBIT	Metric in annual incentive plan and PSUs			
Sales	Metric in PSUs			
Share price	Impacts value of stock options, PSUs and RSUs			

#### **COMPENSATION AND RISK**

The Company performed a risk assessment to determine whether the components and design of the compensation plans for our associates promote excessive risk-taking. This assessment examined the following factors: overall compensation program design; performance metrics and goal setting; administrative procedures; and communication, as well as disclosure. To further evaluate the risks associated with our compensation program, the Company's internal audit function identified the internal controls within our compensation plans and policies and mapped these controls to the tests performed under the framework used by the Company to evaluate its internal controls for financial reporting purposes.

With regard to compensation plans for our senior executives, whose actions may expose the Company to the most significant business risks, the Company believes that our performance-based compensation and equity programs create appropriate incentives to increase long-term shareholder value without exposing the Company to material adverse risks. In addition to the internal controls mentioned above, we believe the following factors also mitigate the likelihood of excessive risk-taking: stock ownership guidelines; annual caps on cash bonuses; the percentage of long-term equity in the compensation mix; formal recoupment policies; and the discretion granted to the Organization and Executive Compensation Committee to monitor payouts.

Therefore, as a result of this assessment, we have concluded that the risks arising from our employee compensation policies and practices are not reasonably likely to have a material adverse effect on the Company.

#### ITEM 3: ADVISORY VOTE TO APPROVE EXECUTIVE COMPENSATION

At the Annual Meeting, we are holding an advisory vote of our shareholders to approve the compensation of our named executive officers, as described in "Compensation Discussion and Analysis" and "Executive Compensation Information" in this proxy statement pursuant to Item 402 of the SEC's Regulation S-K. We currently hold annual advisory votes to approve executive compensation, which is the frequency shareholders supported at the last advisory vote related to the frequency of these votes.

As described in "Compensation Discussion and Analysis" above, we design our executive compensation program to attract and retain high quality executive officers, to pay for operating performance funded by positive financial results, to pay at competitive levels, to increase the percentage of pay-at-risk with increasing levels of responsibility and to encourage adherence to the Company's values of integrity, respect and uncompromising safety. A significant portion of our executive officers' compensation is at risk, reflecting the Company's philosophy that individuals should be rewarded for performance that contributes to Snap-on achieving its long-term and short-term strategic business objectives. In addition, the Company also seeks to reward its executive officers for operating performance, as well as the accomplishment of corporate and personal performance goals. We believe the Company's compensation program as a whole is well suited to promote the Company's objectives in both the long and short term.

Accordingly, the following resolution will be submitted to our shareholders for approval at the Annual Meeting:

"RESOLVED, that the compensation paid to the Company's named executive officers, as disclosed pursuant to Item 402 of Regulation S-K, including the Compensation Discussion and Analysis, compensation tables and narrative discussion, is hereby approved."

As an advisory vote, this proposal is not binding on the Company. However, the Organization and Executive Compensation Committee, which is responsible for designing and administering the Company's executive compensation program, values the opinions expressed by our shareholders, and will consider the outcome of the vote when making future compensation decisions on the Company's executive compensation program.

THE BOARD RECOMMENDS THAT YOU VOTE "FOR" THE APPROVAL OF THE COMPENSATION OF THE COMPANY'S NAMED EXECUTIVE OFFICERS, AS DESCRIBED IN THIS PROXY STATEMENT.

#### OTHER INFORMATION

#### **Transactions with the Company**

Snap-on discourages transactions, other than ordinary course purchases and sales of goods on standard commercial pricing and terms, with the potential for a financial conflict of interests between the Company on the one hand and its executive officers or directors (or related parties) on the other hand. Under Snap-on's practices, any such transactions that do occur must be on a basis that is fair and reasonable to the Company and in accordance with Snap-on's written Code of Business Conduct and Ethics and Corporate Governance Guidelines and other Company and Board policies. However, Snap-on does not have specific guidelines either permitting or prohibiting particular kinds of transactions. Any such transaction must be reviewed and evaluated in advance by the Audit Committee. The Company requires directors and executive officers to disclose transactions or potential transactions to it for consideration. The Board and appropriate committees also review these matters, if any, in determining the independence of directors.

Jeffrey S. Gaskill, who is the son-in-law of Thomas J. Ward, Senior Vice President and President–Repair Systems & Information Group, Miguel Gonzalez Izaguirre, who is the brother-in-law of Jesus Arregui, Senior Vice President and President–Commercial Group, and Michael G. Holden, who is the son of James P. Holden, a member of the Company's Board of Directors, are each employed by the Company but are not executive officers. Each of Messrs. Gaskill's, Gonzalez Izaguirre's and Holden's annual compensation exceeds the \$120,000 reporting threshold. These individuals participate in the Company's incentive plans, as well as its other benefit plans, on the same basis as other salaried employees, and their individual compensation is determined in accordance with the Company's standard policies and procedures.

In fiscal 2024, the Company did not have any other transactions with directors, executive officers or greater-than-5% shareholders requiring disclosure under applicable SEC rules. However, please see "Corporate Governance Practices and Board Information—Board Information" above for certain matters that the Board considered in determining director independence.

#### **Delinquent Section 16(a) Reports**

The Company files the reports required under Section 16(a) of the Securities Exchange Act of 1934 on behalf of its executive officers and directors. We believe that during fiscal 2024 our executive officers and directors complied with all filing requirements under Section 16(a) except that one Form 4 was not timely filed for Jesus Arregui due to an administrative error

by a third-party service provider. The transactions for Mr. Arregui, which have been reported, involved the exercise of stock appreciation rights related to 5,500 shares of the Company's common stock and the sale of all 2,562 shares received.

#### Householding

Pursuant to the rules of the SEC, services that deliver our communications to shareholders that hold their stock through a bank, broker or other holder of record may deliver to multiple shareholders sharing the same address a single copy of our Annual Report to Shareholders and Proxy Statement. Upon written or oral request, we will promptly deliver a separate copy of the Annual Report to Shareholders and/or Proxy Statement, without charge, to any shareholder at a shared address to which a single copy of each document was delivered. Shareholders may notify us of their requests by calling 1-262-656-5200 and asking for Investor Relations or by writing Snap-on Incorporated, Investor Relations, 2801 80th Street, Kenosha, Wisconsin 53143.

## Copy of Annual Report

A copy (without exhibits) of the Company's Annual Report to the SEC on Form 10-K for the fiscal year ended December 28, 2024, will be provided without charge to each record or beneficial owner of shares of the Company's common stock as of February 24, 2025 (the record date for the 2025 Annual Meeting of Shareholders), on the written request of that person directed to the Office of the Corporate Secretary at the address set forth in "Commonly Asked Questions and Answers About the Annual Meeting" in this Proxy Statement. In addition, copies are available on the Company's website at www.snapon.com.

# Information Available on the Company's Website

The Company has made references to information contained on or available through its website for your use as background information only. This information is not part of, or incorporated by reference into, this Proxy Statement.

#### **Forward-looking Statements**

Statements in this Proxy Statement that are not historical facts, including statements that (i) are in the future tense; (ii) include the words "expects," "plans," "targets," "estimates," "believes," "anticipates," "intends," or similar words that reference Snap-on or its management; (iii) are specifically identified as forward-looking; or (iv) describe Snap-on's or management's future outlook, plans, estimates, objectives or goals, are forward-looking statements within the meaning of the Private Securities Litigation Reform Act of 1995. Snap-on cautions the reader that this Proxy Statement may contain statements that are forward-looking in nature and were developed by management in good faith and, accordingly, are subject to risks and uncertainties regarding Snap-on's expected results that could cause (and in some cases have caused) actual results to differ materially from those described or contemplated in any forward-looking statement. Factors that may cause the company's actual results to differ materially from those contained in the forward-looking statements include those found in the Company's reports filed with the SEC, including the information under the "Safe Harbor" and "Risk Factors" headings in its Annual Report on Form 10-K for the fiscal year ended December 28, 2024, which are incorporated herein by reference. Snap-on disclaims any responsibility to update any forward-looking statement provided in this Proxy Statement, except as required by law.

# SNAP-ON INCORPORATED CATEGORICAL STANDARDS FOR DIRECTOR INDEPENDENCE

#### CATEGORICAL STANDARDS<sup>1</sup>

A director may not be considered independent if the director does not meet the criteria for independence by the New York Stock Exchange (the "NYSE") and applicable law. A director is not considered independent under the NYSE criteria if the Board of Directors finds that the director has a material relationship with Snap-on Incorporated or the subsidiaries in its consolidated group (the "Company"). Under the NYSE rules:

- 1. A director who is an employee, or whose Immediate Family Member is an executive officer, of the Company is not independent until three years after the end of such employment relationship. Employment as an interim Chairman or CEO shall not disqualify a director from being considered independent following that employment.
- 2. A director who receives, or whose Immediate Family Member receives, more than \$120,000 per year in direct compensation from the Company, other than director and committee fees and pension or other forms of deferred compensation for prior service (provided such compensation is not contingent in any way on continued service), is not independent until three years after he or she ceases to receive more than \$120,000 per year in such compensation. Compensation received by a director for former service as an interim Chairman or CEO need not be considered in determining independence under this test. Compensation received by an Immediate Family Member for service as a non-executive employee of the Company need not be considered in determining independence under this test.
- 3. A director is not independent if (A) the director, or an Immediate Family Member, is a current partner of a firm that is the Company's current internal or external auditor; (B) the director is a current employee of such a firm; (C) the director has an Immediate Family Member who is a current employee of such a firm and who personally works on the Company's audit; or (D) the director, or an Immediate Family Member, was within the last three years (but is no longer) a partner or employee of such a firm and personally worked on the Company's audit within that time.
- 4. A director who is employed, or whose Immediate Family Member is employed, as an executive officer of another company where any of the Company's present executives serve on that company's compensation committee is not "independent" until three years after the end of such service or the employment relationship.
- 5. A director who is an executive officer or an employee, or whose Immediate Family Member is an executive officer of a company that makes payments to, or receives payments from, the Company for property or services in an amount which, in any single fiscal year, exceeds the greater of \$1 million or 2% of such other company's consolidated gross revenues is not "independent" until three years after falling below such threshold.<sup>2</sup>

Any defined terms used herein shall have such meaning as set forth in the NYSE's listing standards regarding the independence of directors.

In applying this test, both the payments and the consolidated gross revenues to be measured shall be those reported in the last completed fiscal year. The look-back provision for this test applies solely to the financial relationship between the Company and the director or Immediate Family Member's current employer; the Company need not consider former employment of the director or Immediate Family Member. Charitable organizations shall not be considered "companies" for purposes of this test, provided however, that the Company shall disclose in its annual proxy statement any charitable contributions made by the Company to any charitable organization in which a director serves as an executive officer if, within the preceding three years, contributions in any single fiscal year exceeded the greater of \$1 million or 2% of such charitable organization's consolidated gross revenues.

The Board of Directors has established the following additional categorical standards of independence to assist it in making independence determinations:

**Business Relationships:** A director is not independent if any payments by the Company to a business employing, or 10% or more owned by, a director or an Immediate Family Member of a director for goods or services, or other contractual arrangements, are not (i) made in the ordinary course of business and (ii) on substantially the same terms as those prevailing at the time for comparable transactions with non-affiliated persons.

**Professional Services:** A director is not independent if the director, or an Immediate Family Member is (i) a partner of or of counsel to a law firm that provides legal services for the Company, or (ii) a partner, officer or employee of an investment bank or consulting firm that provides investment banking or consulting services for the Company.

**Personal Services:** A director who provides personal services to the Company is not independent unless (i) the Board has reviewed and approved such personal services in advance of the personal services being provided and (ii) the personal services provided are disclosed in the Company's proxy statement.

**Relationships with Not-for-Profit Entities:** A director is not independent if the director or an Immediate Family Member is an officer, director, or trustee of a foundation, university, or other not-for-profit organization that receives contributions from the Company, unless that foundation, university or other not-for-profit organization provides demonstrable services to the Company, its employees, or the Company's employees' families.